

# Credit Card Transaction Dashboard

Revenue

57M

Transaction Amt

46M

Transaction Count

667K

Interest

7.98M

F

M

Gold

Silver

Blue

Platinum

week\_start\_date

All

Q4

Q3

Q2

Q1

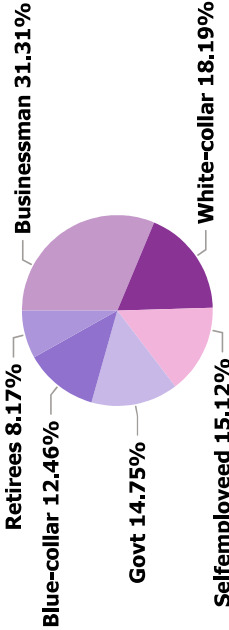
Low

Med

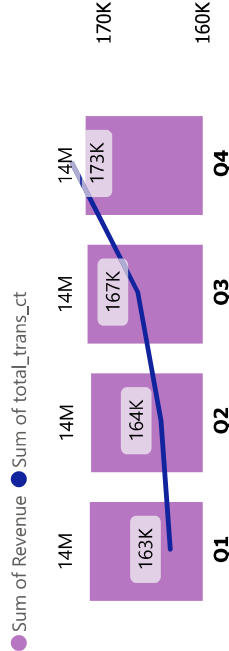
high

card_category	Sum of Revenue	Sum of total_trans_amt	Sum of interest_earned
Blue	47188612	37840749	66,14,172.62
Gold	25333682	2091362	3,84,755.16
Platinum	1135608	953314	1,61,629.05
Silver	5659109	4647596	8,21,922.98
<b>Total</b>	<b>56517011</b>	<b>45533021</b>	<b>79,82,479.81</b>

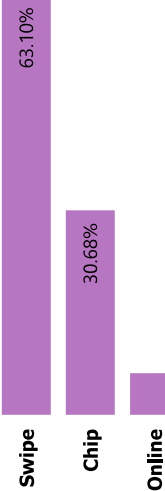
Revenue By Job



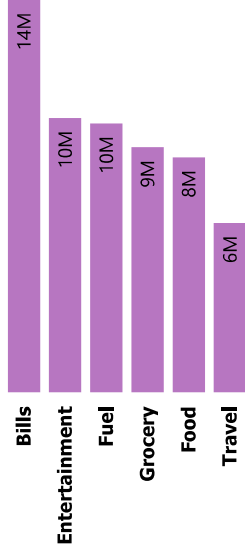
QTR Revenue and Total\_trans\_ct



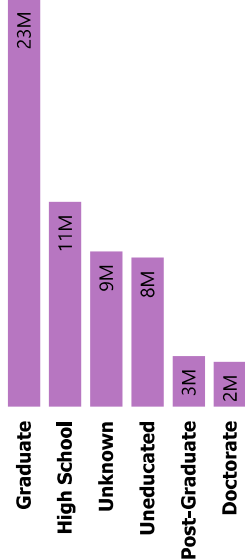
Revenue By Card Use Type



Revenue By Expenditure Type



Revenue By Education



Revenue By Card Type

