

Online Revenue Dashboard

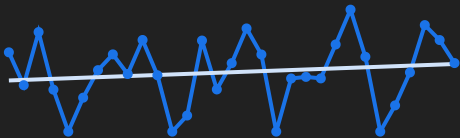
Country

1 Mar 2011 - 31 Mar 2011

Revenue

\$116.77K

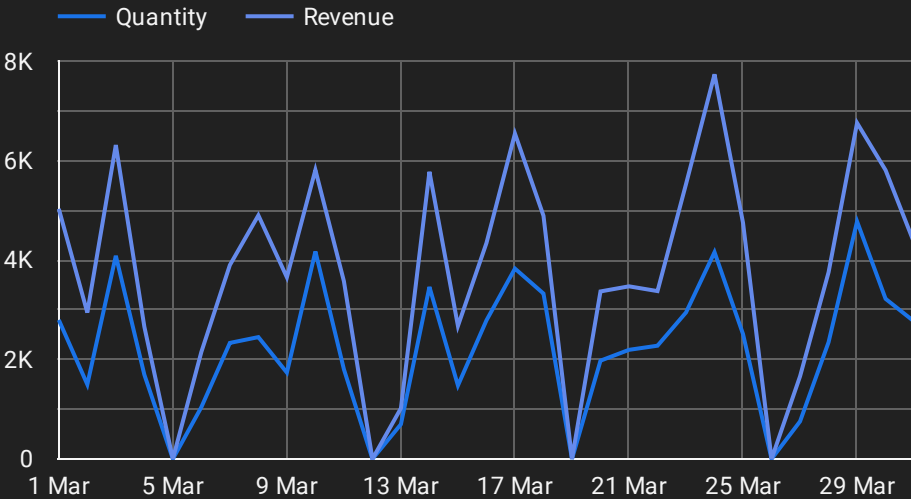
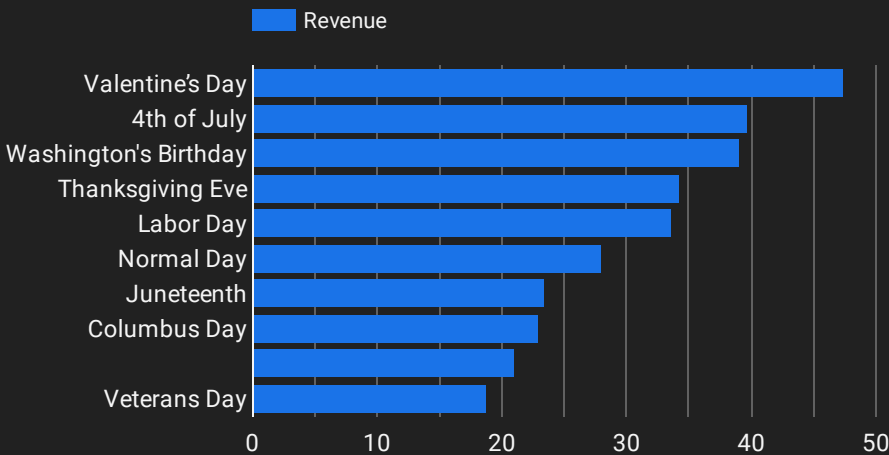
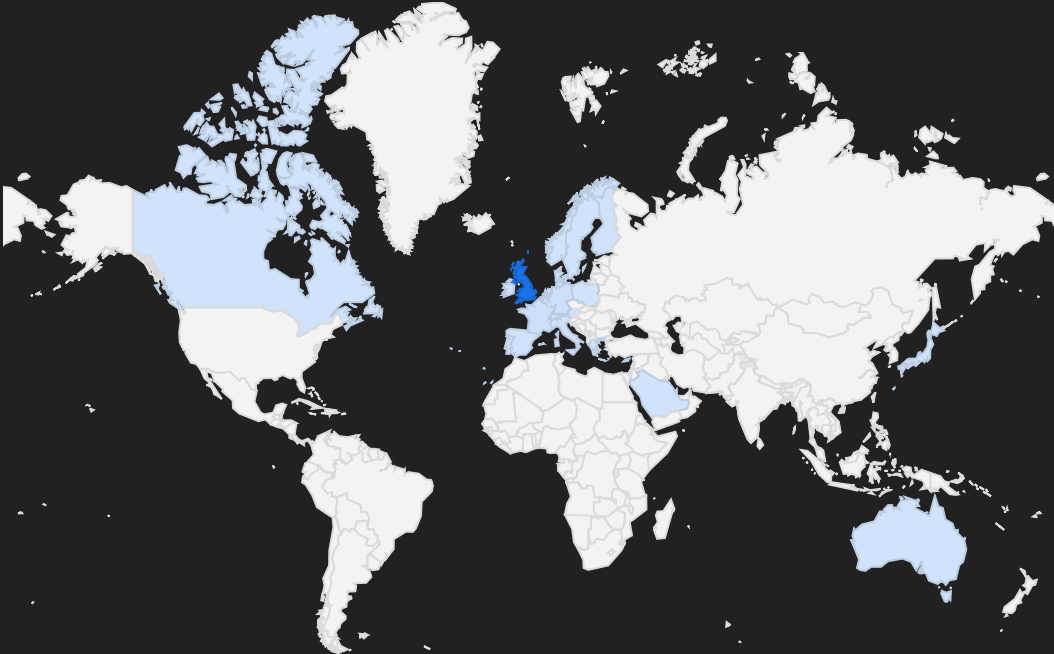
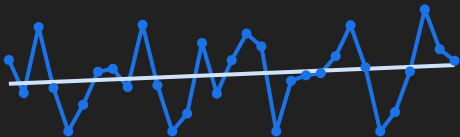
⬆ 18.7%



Quantity

69,135

⬆ 23.6%



Weekday / Week Day name / Record Count						
	0	5	1	3	2	4
Hour	Sunday	Friday	Monday	Wednesday	Tuesday	Thursday
12	151	151	175	195	239	198
13	151	95	120	117	146	240
11	86	110	128	174	127	90
14	92	149	107	104	113	88
10	63	68	106	61	104	119
15	69	29	93	106	134	78
09	-	55	64	91	107	104
16	13	6	59	72	81	62
17	-	7	60	48	36	31