

Year

2011

2012

2013

2014

Region

All

Country

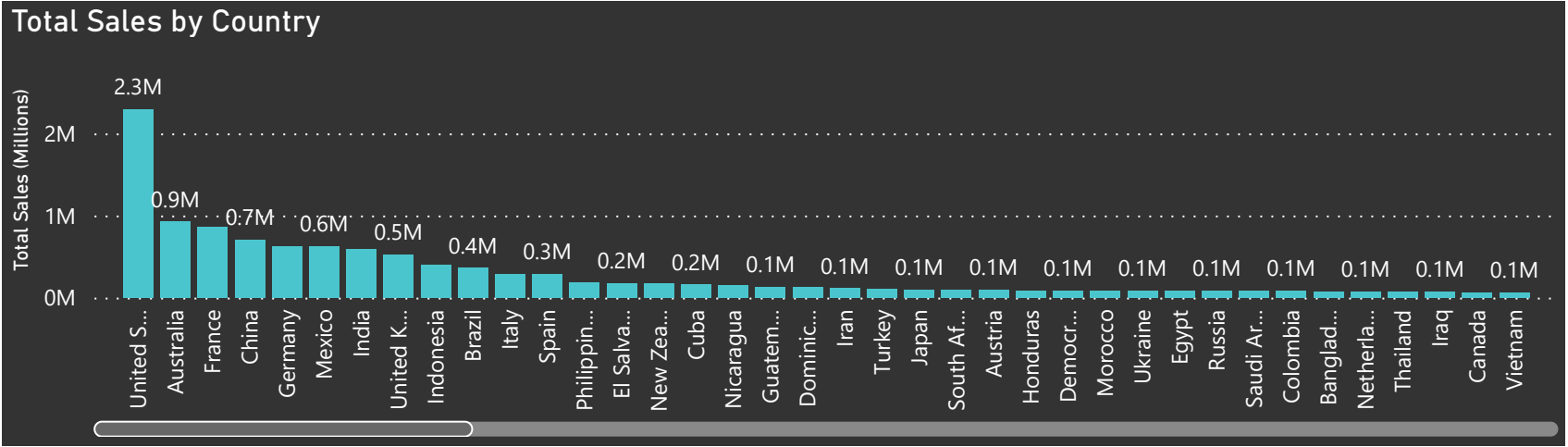
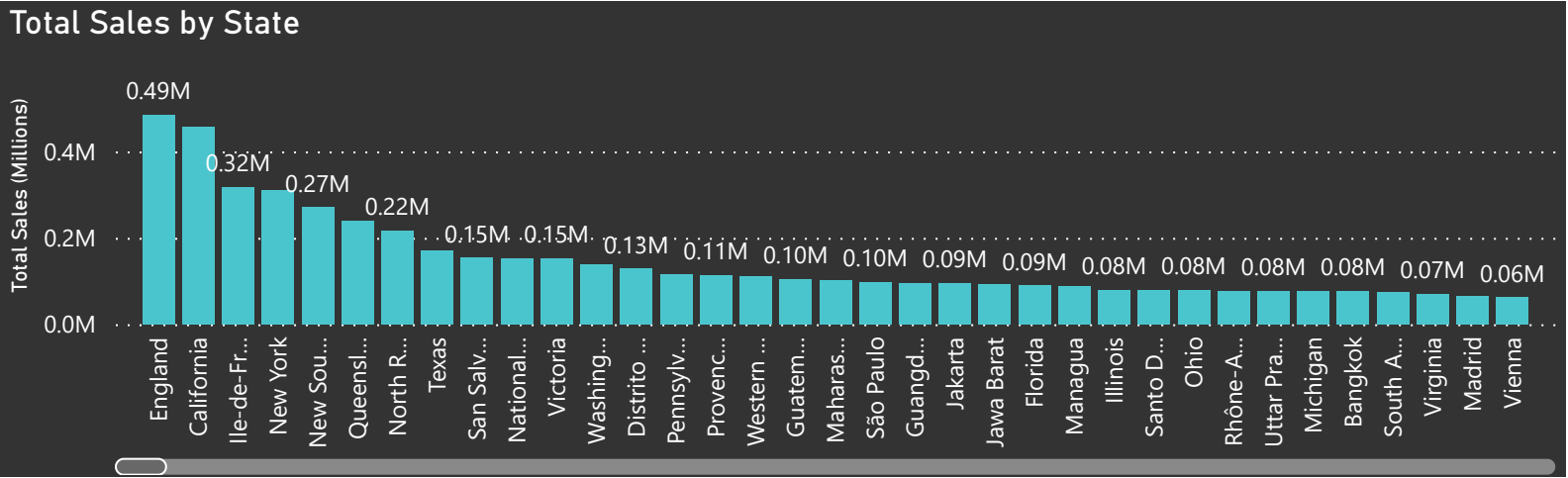
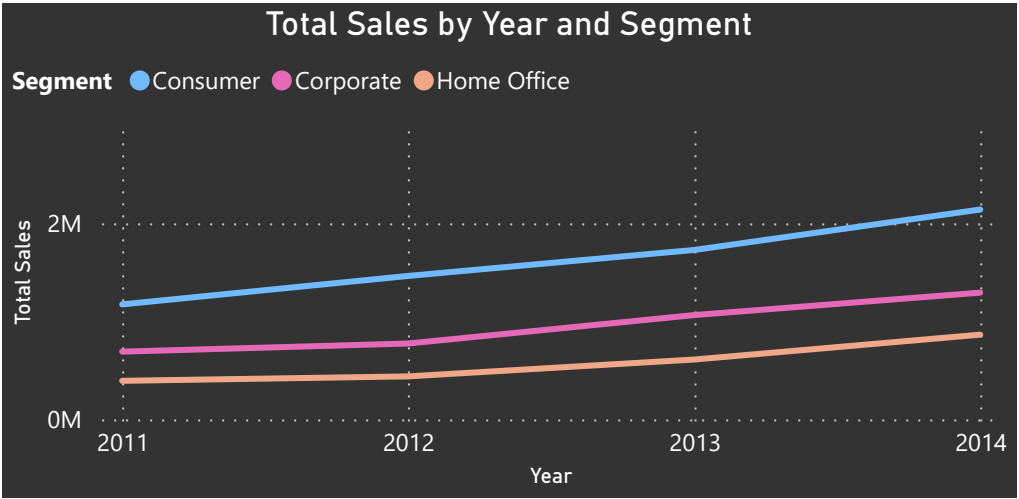
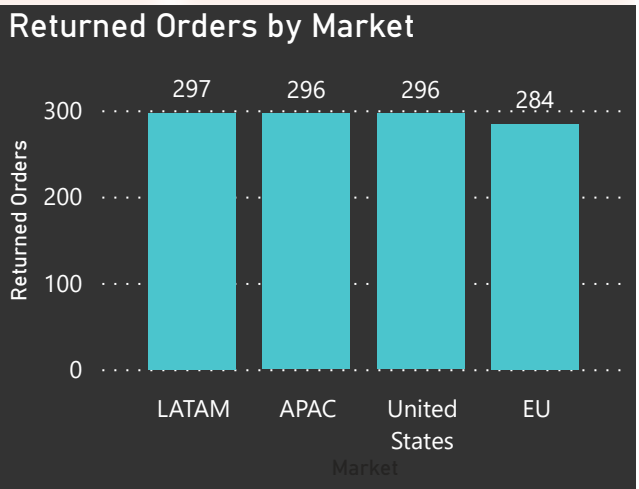
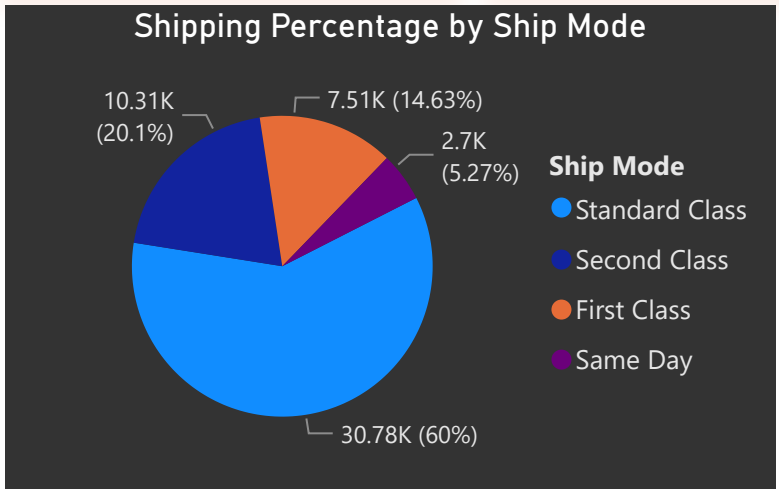
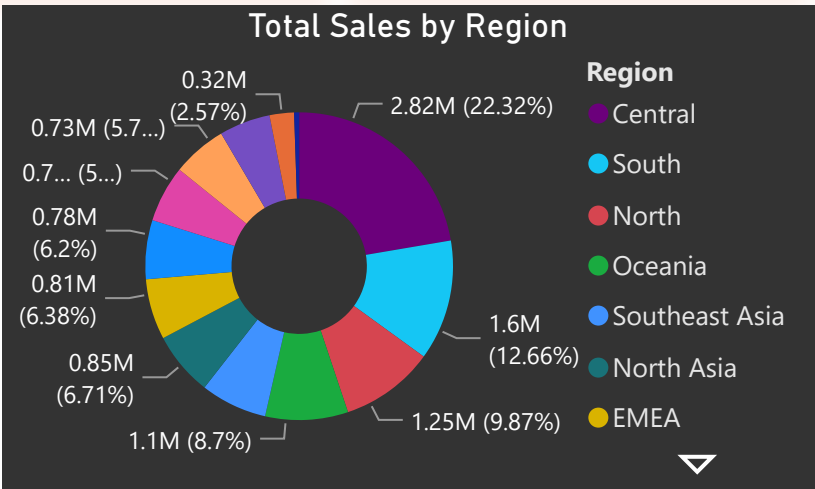
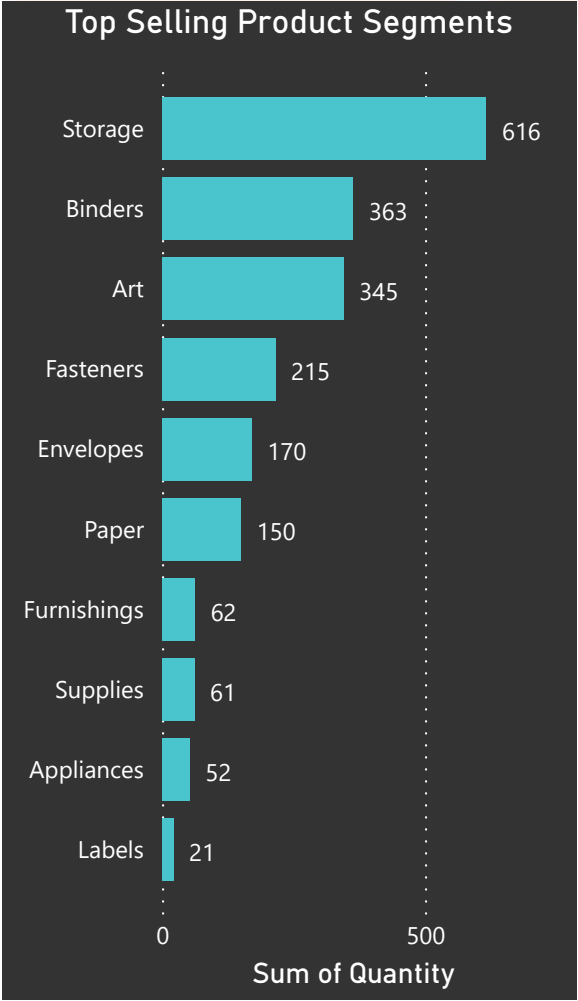


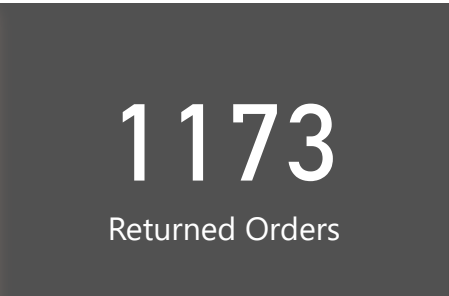
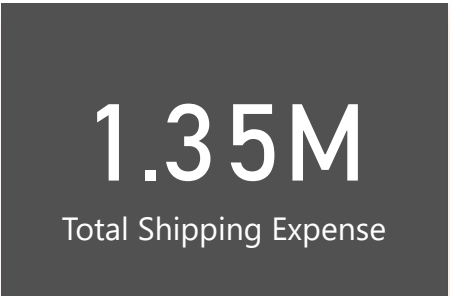
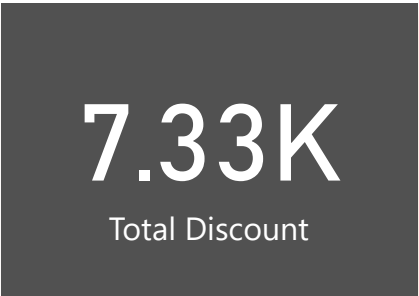
All

Category

All

Sub-Category

All



Sub-Category	Total Quantity
Binders	21429
Storage	16917
Art	16301
Paper	12822
Chairs	12336
Phones	11870
Furnishings	11225
Accessories	10946
Labels	9322
Supplies	8543
Fasteners	8390
Envelopes	8380
Bookcases	8310
Copiers	7454
Appliances	6078
Machines	4906
Tables	3083
Total	178312

Region	Total Sales
Africa	783,773.21
Canada	66,928.17
Caribbean	324,280.86
Central	2,822,302.52
Central Asia	752,826.57
East	678,781.24
EMEA	806,161.31
North	1,248,165.60
North Asia	848,309.78
Oceania	1,100,184.61
South	1,600,907.04
Southeast Asia	884,423.17
West	725,457.82
Total	12,642,501.91

Total Sales
12,642,501.91

Total Discount
7,329.73

Total Profit
1,467,457.29

Total Shipping Expense
1,352,815.70

Returned Orders
1173

Total Quantity
178312

Country	Total Sales
United States	2,297,200.86
Australia	925,235.85
France	858,931.08
China	700,562.03
Germany	628,840.03
Mexico	622,590.62
India	589,650.11
United Kingdom	528,576.30
Indonesia	404,887.50
Brazil	361,106.42
Italy	289,709.66
Spain	287,146.68
Philippines	183,420.16
El Salvador	177,554.90
New Zealand	172,020.62
Cuba	158,854.94
Nicaragua	149,687.06
Guatemala	131,602.47
Dominican Republic	126,140.58
Iran	113,746.11
Turkey	108,507.95
Total	12,642,501.91

State	Total Sales
Abia	1,064.12
Abruzzi	6,723.75
Abuja Capital Territory	38.02
Aceh	337.51
Acre	701.98
Ad Dawhah	6,049.80
Adamaoua	774.09
Adamawa	186.11
Adana	5,463.72
Adiyaman	502.50
Afyonkarahisar	43.10
Aichi	1,596.72
'Ajman	209.99
Aksaray	110.20
Akwa Ibom	281.40
Al Bahr Al Ahmar	2,586.66
Al Basrah	13,257.21
Al Buhayrah	709.83
Al Fayyum	1,164.42
Al Gharbiyah	6,084.21
Al Hudaydah	78.98
Total	12,642,501.91

Segment	Total Sales
Consumer	6,507,949.42
Corporate	3,824,697.52
Home Office	2,309,854.97
Total	12,642,501.91

Ship Mode	Total Sales
Standard Class	7,578,652.11
Second Class	2,565,671.68
First Class	1,830,976.14
Same Day	667,201.98
Total	12,642,501.91

Market	Returned Orders
LATAM	297
APAC	296
United States	296
EU	284
Total	1173