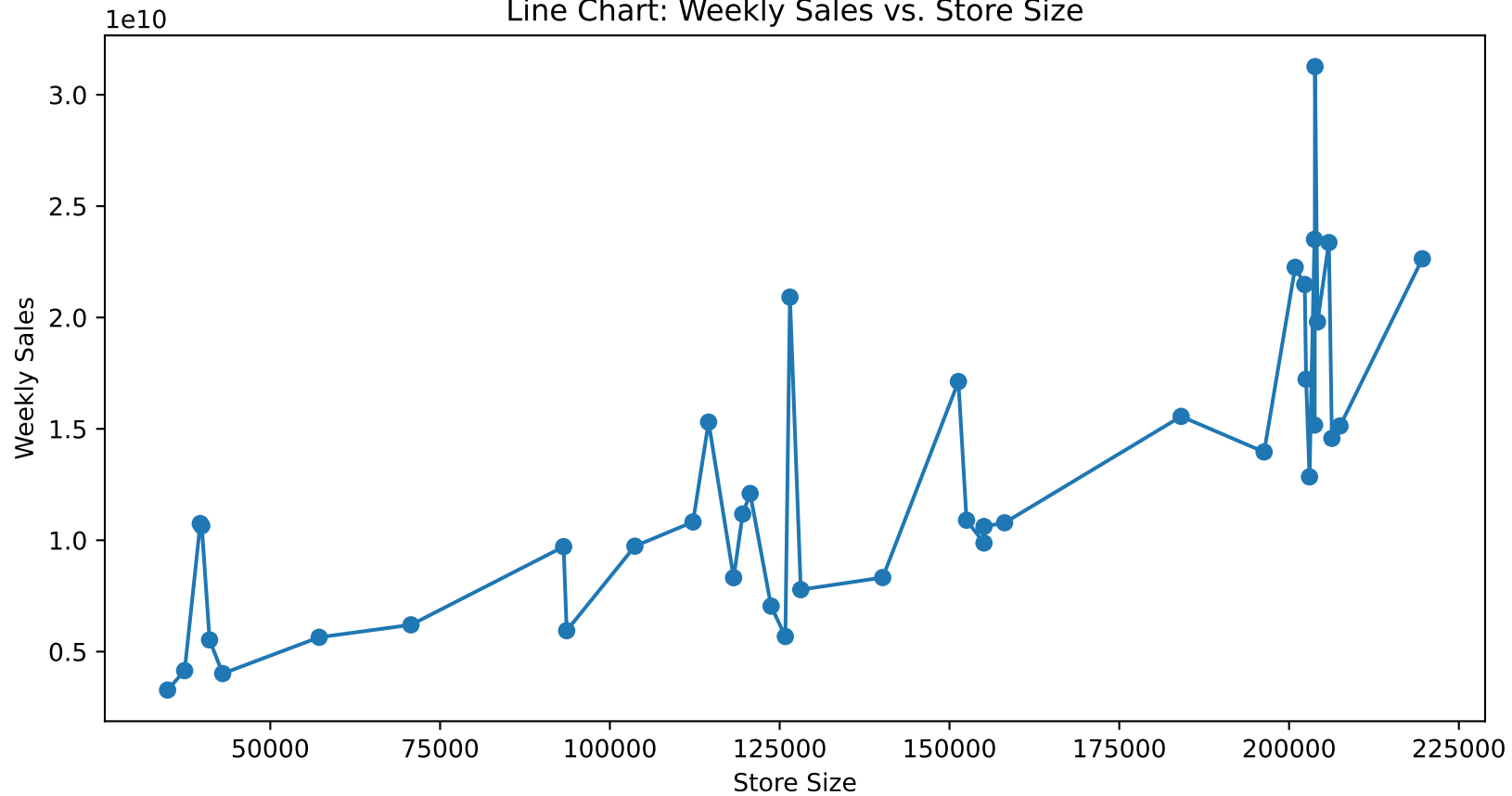
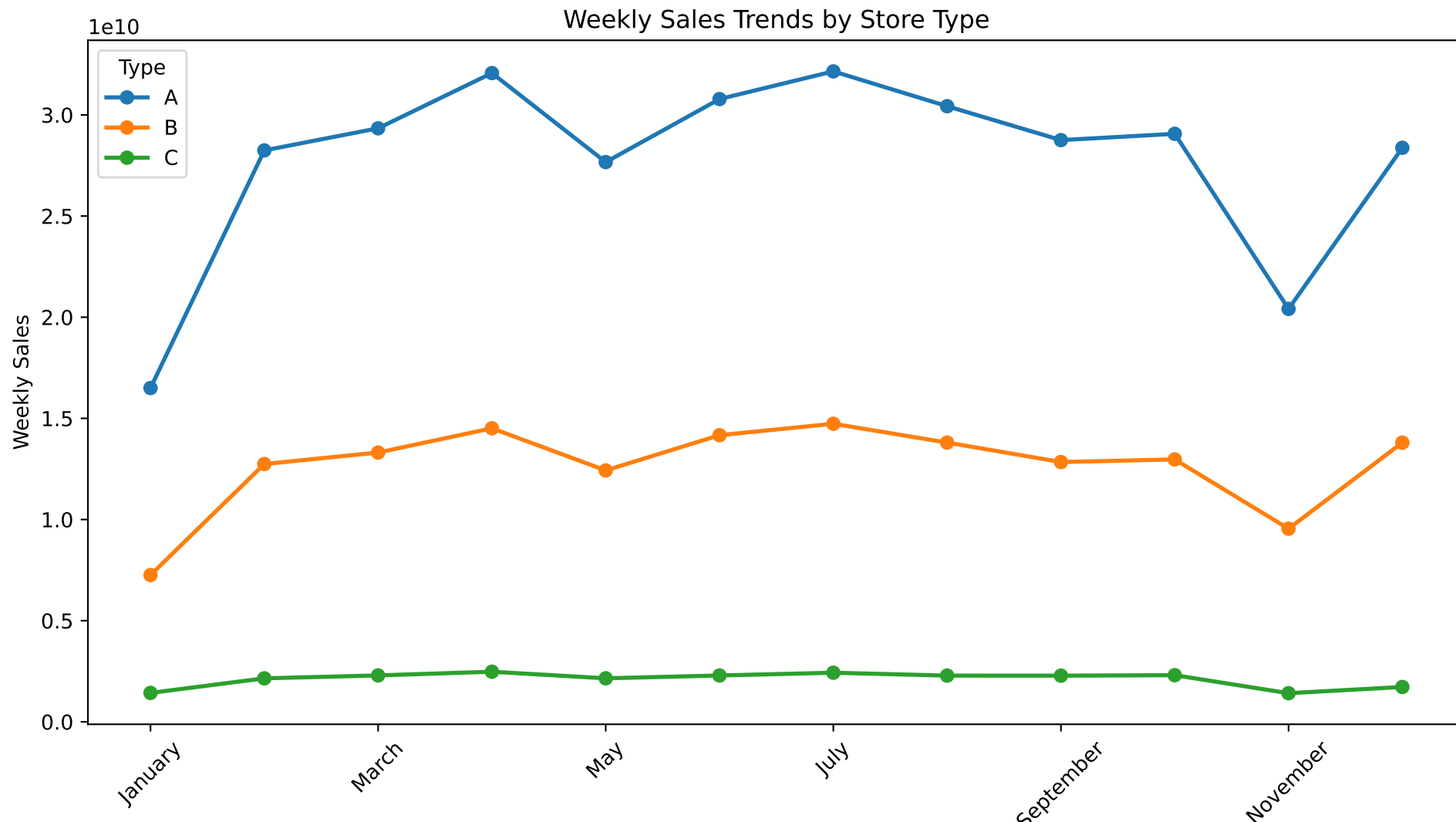
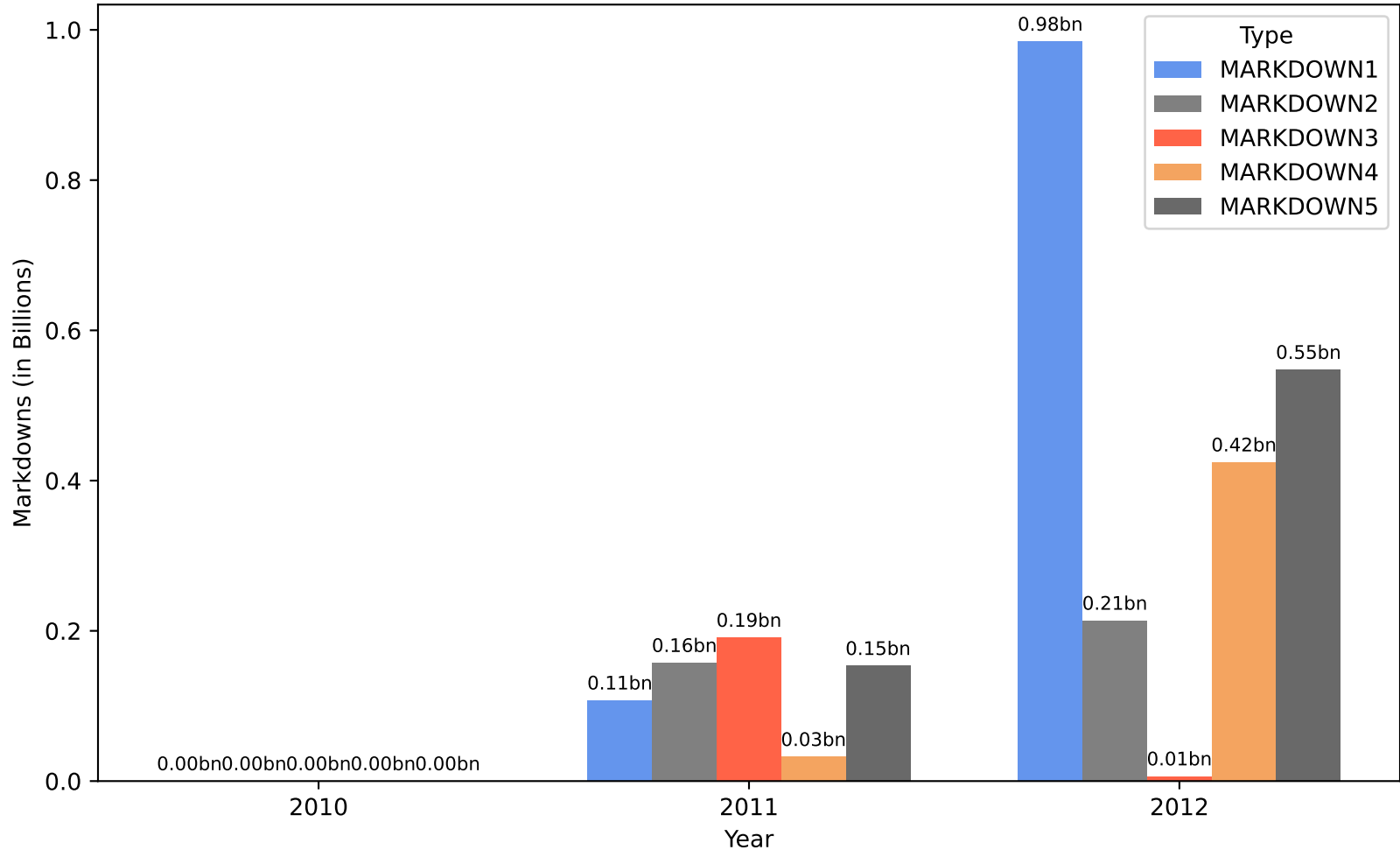


Line Chart: Weekly Sales vs. Store Size





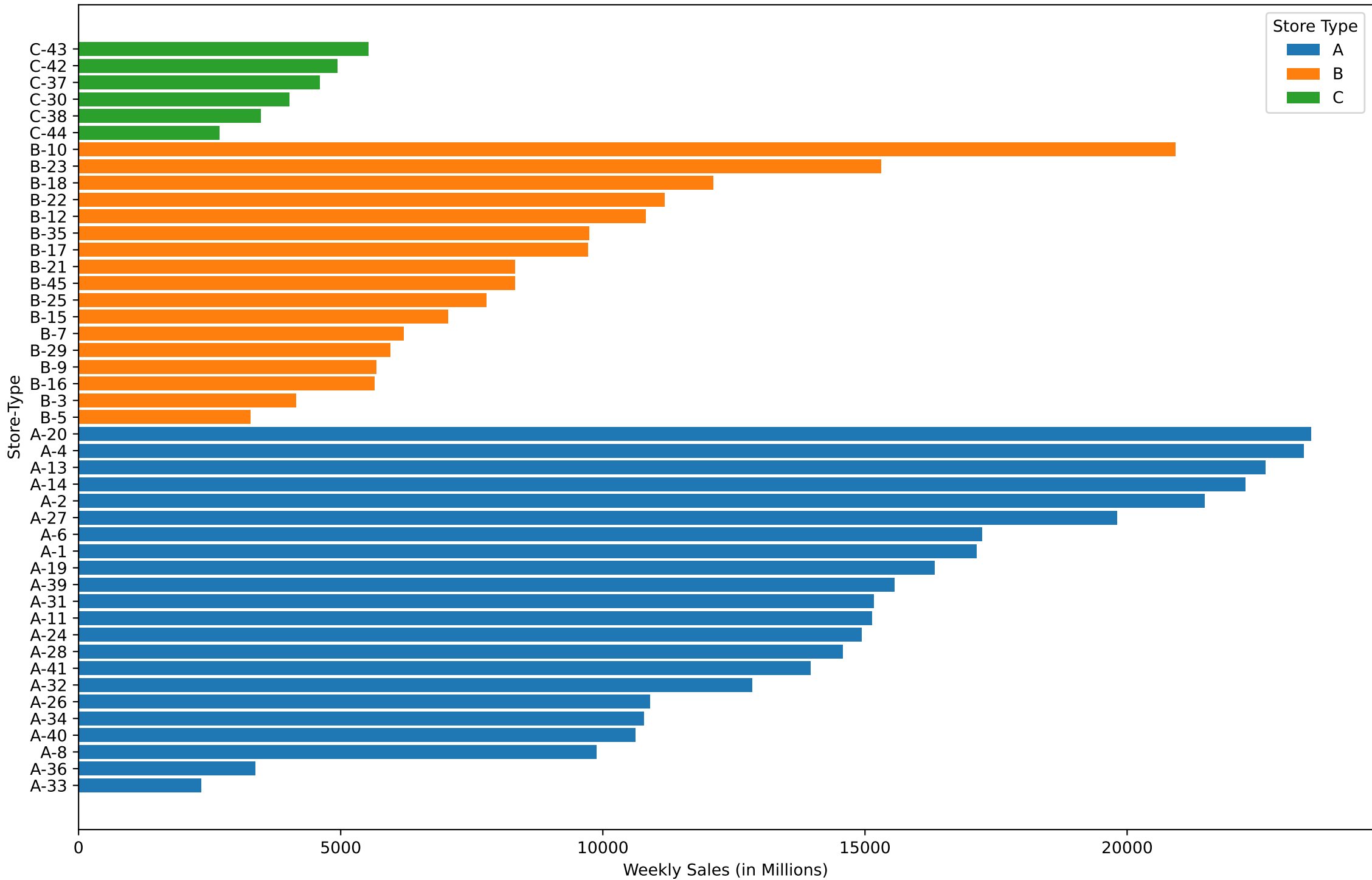
Markdown1, Markdown2, Markdown3, Markdown4 and Markdown5 by Year



Markdown Sales by Year and Store

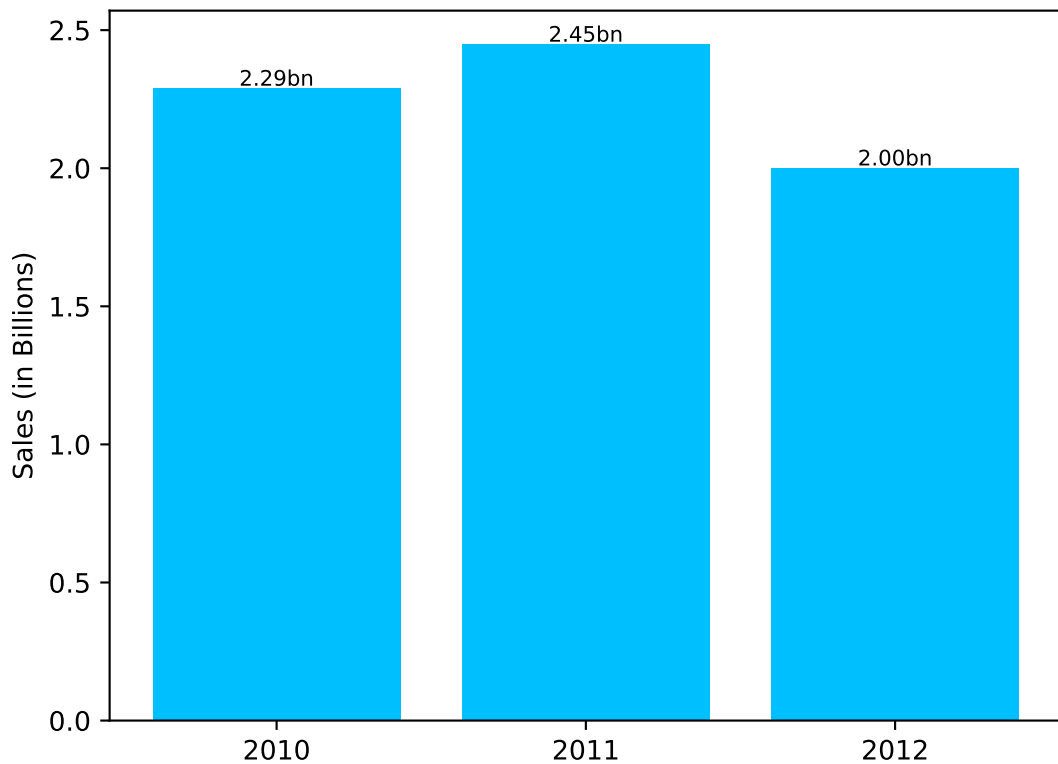
YEAR	STORE_ID	MARKDOWN1	MARKDOWN2	MARKDOWN3	MARKDOWN4	MARKDOWN5
2010.0	1.0	0.0	0.0	0.0	0.0	0.0
2010.0	2.0	0.0	0.0	0.0	0.0	0.0
2010.0	3.0	0.0	0.0	0.0	0.0	0.0
2010.0	4.0	0.0	0.0	0.0	0.0	0.0
2010.0	5.0	0.0	0.0	0.0	0.0	0.0
2010.0	6.0	0.0	0.0	0.0	0.0	0.0
2010.0	7.0	0.0	0.0	0.0	0.0	0.0
2010.0	8.0	0.0	0.0	0.0	0.0	0.0
2010.0	9.0	0.0	0.0	0.0	0.0	0.0
2010.0	10.0	0.0	0.0	0.0	0.0	0.0
2010.0	11.0	0.0	0.0	0.0	0.0	0.0
2010.0	12.0	0.0	0.0	0.0	0.0	0.0
2010.0	13.0	0.0	0.0	0.0	0.0	0.0
2010.0	14.0	0.0	0.0	0.0	0.0	0.0
2010.0	15.0	0.0	0.0	0.0	0.0	0.0
2010.0	16.0	0.0	0.0	0.0	0.0	0.0
2010.0	17.0	0.0	0.0	0.0	0.0	0.0
2010.0	18.0	0.0	0.0	0.0	0.0	0.0
2010.0	19.0	0.0	0.0	0.0	0.0	0.0
2010.0	20.0	0.0	0.0	0.0	0.0	0.0
2010.0	21.0	0.0	0.0	0.0	0.0	0.0
2010.0	22.0	0.0	0.0	0.0	0.0	0.0
2010.0	23.0	0.0	0.0	0.0	0.0	0.0
2010.0	24.0	0.0	0.0	0.0	0.0	0.0
2010.0	25.0	0.0	0.0	0.0	0.0	0.0
2010.0	26.0	0.0	0.0	0.0	0.0	0.0
2010.0	27.0	0.0	0.0	0.0	0.0	0.0
2010.0	28.0	0.0	0.0	0.0	0.0	0.0
2010.0	29.0	0.0	0.0	0.0	0.0	0.0
2010.0	30.0	0.0	0.0	0.0	0.0	0.0
2010.0	31.0	0.0	0.0	0.0	0.0	0.0
2010.0	32.0	0.0	0.0	0.0	0.0	0.0
2010.0	33.0	0.0	0.0	0.0	0.0	0.0
2010.0	34.0	0.0	0.0	0.0	0.0	0.0
2010.0	35.0	0.0	0.0	0.0	0.0	0.0
2010.0	36.0	0.0	0.0	0.0	0.0	0.0
2010.0	37.0	0.0	0.0	0.0	0.0	0.0
2010.0	38.0	0.0	0.0	0.0	0.0	0.0
2010.0	39.0	0.0	0.0	0.0	0.0	0.0
2010.0	40.0	0.0	0.0	0.0	0.0	0.0
2010.0	41.0	0.0	0.0	0.0	0.0	0.0
2010.0	42.0	0.0	0.0	0.0	0.0	0.0
2010.0	43.0	0.0	0.0	0.0	0.0	0.0
2010.0	44.0	0.0	0.0	0.0	0.0	0.0
2010.0	45.0	0.0	0.0	0.0	0.0	0.0
2011.0	1.0	2947704.73	3838799.58	4293743.04	712395.03	4331048.06
2011.0	2.0	3910352.1	8334134.98	6000285.3	1178492.89	4717955.66
2011.0	3.0	1209726.55	1067437.58	2561581.11	191145.66	1130473.32
2011.0	4.0	3076434.65	6524057.37	6834257.500000001	1264925.66	6252297.03
2011.0	5.0	775677.45	1274931.6099999999	2061666.97	192207.47	2501480.21
2011.0	6.0	3214928.5	6253602.2	6574960.42	966290.0900000001	4713721.13
2011.0	7.0	1167582.88	1391554.55	2986318.9899999998	325485.95	1789149.02
2011.0	8.0	1717989.8800000001	2920039.7399999998	3537008.34	402304.97000000003	2993246.49
2011.0	9.0	1088770.49	1030650.4099999999	3049944.39	357875.73	2496633.85
2011.0	10.0	3066454.92	8727261.58	11232220.36	1350483.24	5284187.69
2011.0	11.0	2781802.08	4871960.36	5617119.8699999999	686196.63	45333449.819999999
2011.0	12.0	3870548.0999999996	4617599.9300000001	4758062.99	1799815.9	7152010.92
2011.0	13.0	4945241.46	9032120.42	10456563.07	1143480.09	6423209.48
2011.0	14.0	3931434.93	6651403.63	6961098.9399999995	1046268.5900000001	5064272.92
2011.0	15.0	1899110.97	2593405.32	5368220.54	519224.96	2349844.15
2011.0	16.0	964137.0499999999	985038.46	2597282.5	444660.93	1884851.5899999999
2011.0	17.0	2303856.9299999997	3302778.12	5584510.99	633833.27	2815202.65
2011.0	18.0	2659088.7399999998	4918515.59	5467391.83	789298.83	3081405.55
2011.0	19.0	4818641.7700000005	5063494.65	7339041.5	1494738.2	4753588.48
2011.0	20.0	5263066.07	8131068.88	9699983.0	1747696.71	5249063.38
2011.0	21.0	2063586.5	2809467.4699999997	2971288.24	642710.89	3245440.2600000002
2011.0	22.0	3943981.66	4929644.94	5043459.7	725704.37	5464180.82
2011.0	23.0	2556467.9099999997	4283162.31	8386049.17	1108436.3	3632978.93
2011.0	24.0	3503771.04	4824787.18	5036448.46	1468636.04	5031955.19
2011.0	25.0	2421202.86	4046741.0399999996	4389874.9799999995	773781.49	2762710.98
2011.0	26.0	2029987.74	2969147.73	3460941.53	427699.78	2532700.78
2011.0	27.0	4776682.59	7267069.54	6277105.09	912561.11	5386834.04
2011.0	28.0	4219307.4	4604878.9799999995	4769505.33	2662144.8899999997	5883792.13
2011.0	29.0	1634944.44	1703874.71	3406780.19	305704.08	2109490.07
2011.0	30.0	92173.58	121773.15	2345.44	3922.000000000005	605099.66
2011.0	31.0	3628785.4000000004	2459587.13	3143191.22	763722.98	5114834.6
2011.0	32.0	35147655.19	4376008.43	4424821.4399999995	979083.55	4303803.42
2011.0	33.0	47066.47	100430.59	1313.55	1234.8	1763044.43
2011.0	34.0	2058639.44	2168860.31	3271987.4	534567.46	30121711.48
2011.0	35.0	4405059.69	3235507.2399999998	5114168.14	699222.9	4767660.42
2011.0	36.0	29431.49	81706.53	485.47999999999996	2268.0	488003.13
2011.0	37.0	21156.47	59220.34	8100.78	534.24	410445.0
2011.0	38.0	44171.579999999994	138492.13999999998	931.02	1454.16	563808.64
2011.0	39.0	2036491.1700000002	4456028.0600000005	5817215.4	637211.9099999999	5843556.25
2011.0	40.0	2125650.93	2219105.33	3256961.4699999997	562947.0	2855101.95
2011.0	41.0	2952340.8600000003	5269651.12	6001122.96	1138241.04	3941842.58
2011.0	42.0	147812.14	88155.95	5178.45	9381.960000000001	663988.58
2011.0	43.0	37226.69	140816.31999999998	1503.6100000000001	2482.3399999999997	513791.63
2011.0	44.0	72702.73	87521.46	781.88	864.36	276929.07
2011.0	45.0	3379801.38	3409303.9999999995	2147277.0	614346.66	3208662.1
2012.0	1.0	26625468.04	5107202.58	174764.7	13020409.47	14055422.44
2012.0	2.0	35147655.19	7754839.8100000005	225842.55	16248872.86	19266675.06
2012.0	3.0	8773642.06	1591640.8699999999	46411.090000000004	2679090.68	2985544.72
2012.0	4.0	31363832.87	7662360.6400000001	220589.77	17632362.96	18791973.54
2012.0	5.0	8935534.37	1426233.78	4685.7700000000004	3362804.1	5734910.77
2012.0	6.0	27566371.82	6565595.38	237242.87	12631886.41	15843752.65
2012.0	7.0	21361116.54	2995355.41	56975.97	5713073.36	10666547.07
2012.0	8.0	23239275.23	5053121.03	131312.55	5594558.36	17316027.22
2012.0	9.0	9187692.31	1460172.6400000001	45209.65	2850267.48	9449841.73
2012.0	10.0	32401259.96	6462707.95	171572.37	14515382.02	14464236.01
2012.0	11.0	29407424.63	5302760.62	195850.07	12245950.7900000001	15643547.49
2012.0	12.0	35768445.32	6584848.31	124300.5	15915884.09	12952024.47
2012.0	13.0	36601562.93	10306825.57	261850.38	17619592.95	20706747.21
2012.0	14.0	37648958.61	9035868.8099999999	475471.89	14121897.52	15736854.82
2012.0	15.0	17118063.0	4580943.21	86396.2	6887175.8999999999	6993446.63
2012.0	16.0	12305870.39	1487774.3	59152.08	3888567.2399999998	8026270.8
2012.0	17.0	18764289.76	4593708.92	76372.34	8564855.61	8111917.0
2012.0	18.0	28117778.43	9060743.69	176618.17	13341462.18	9762664.65
2012.0	19.0	33225793.79	8408946.88	277451.87	16030349.25	14074523.93
2012.0	20.0	35897382.4	10613467.3799999999	23508.58	18116575.11	16875851.91
2012.0	21.0	26006311.07	4902029.42	82672.88	1325233.98	12465318.98
2012.0	22.0	34207394.95	8111640.7	94494.88	14889197.41	11133759.17
2012.0	23.0	22858091.24	8087704.18	136955.07	12551734.15	10169114.45
2012.0	24.0	26338258.07	7158738.86	299462.7	16828125.0800000002	13937273.95
2012.0	25.0	26761110.12	5882271.65	86131.73	13176111.44	9080275.3
2012.0	26.0	20375415.36	3524857.48	133219.46	6245231.55	10949404.17
2012.0	27.0	40737131.98	8114204.9	496699.3	20745795.96	15473804.13
2012.0	28.0	32124258.4	3714558.31	188722.3	12476244.96	19685741.24
2012.0	29.0	16492640.11	3332060.73	54420.22	4372695.33	6345492.0200000005
2012.0	30.0	970566.1	264584.41	30413.77	41029.22	4366746.2700000005
2012.0	31.0	31229007.41	5025594.72	194244.17	11664722.44	22756435.52
2012.0	32.0	28349490.52	7923082.68	226959.16999999998	14324880.9	14528645.65
2012.0	33.0	735257.49	113917.560000000001	1814.8	8647.7100000000001	2217748.9
2012.0	34.0	17897657.92	3855775.13	07098.739999999999	5622782.59	11300462.08
2012.0	35.0	32414909.69	4315548.01	95055.17	13893804.6299999999	11868232.69
2012.0	36.0	645132.66	252077.21999999997	1213.4	15027.8000000000001	2602805.64
2012.0	37.0	724711.09	204088.95	40593.92	33421.87	3345105.36
2012.0	38.0	1072471.1099999999	241681.69	31776.11	51061.47	3698464.35
2012.0	39.0	27880709.38	4757109.27	191739.03	11410304.86	60775438.54
2012.0	40.0	20974214.44	4519459.8100000005	157539.79	8332254.86	11625316.5
2012.0	41.0	26868387.64	6220944.06	228631.79	14030819.6299999999	13955663.94
2012.0	42.0	735265.3200000001	492948.69	35687.1	31150.06	2568020.54
2012.0	43.0	747025.23	312286.7	21356.52	45278.51	2511803.61
2012.0	44.0	1244005.74	117757.17	40374.8	18133.09	2022494.31
2012.0	45.0	26594770.5800000002	6089827.8	102761.21	11075677.07	10732149.22

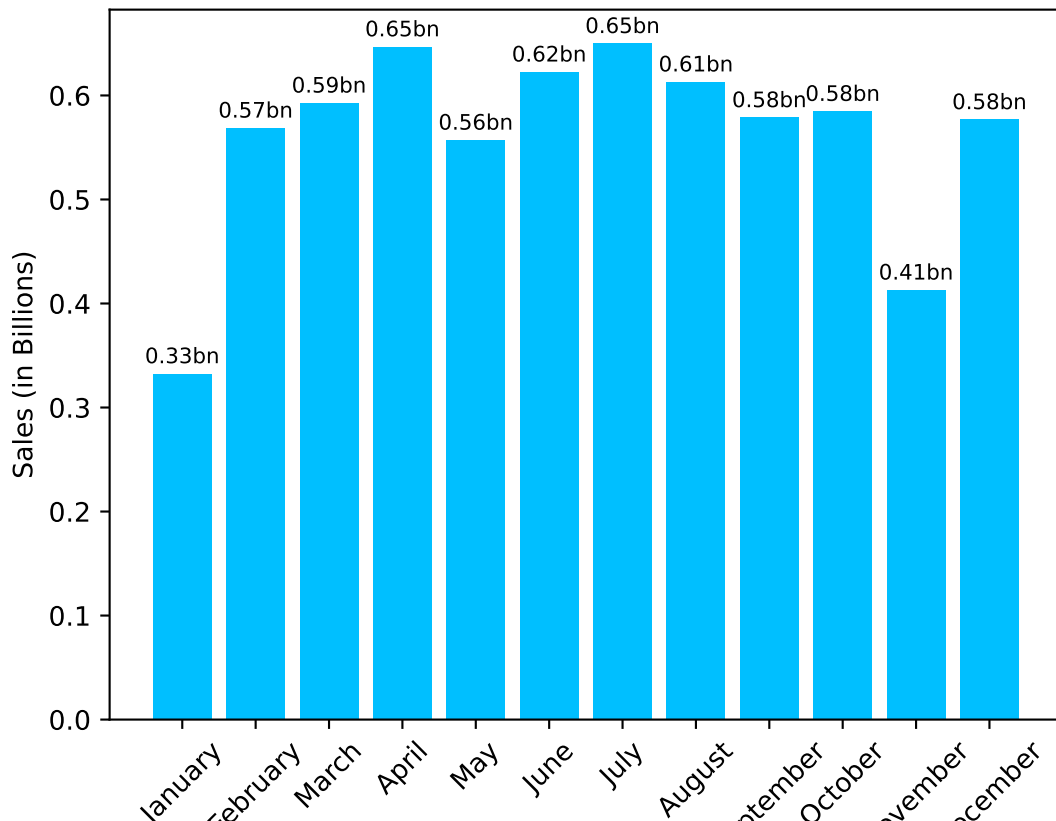
Weekly Sales by Type and Store

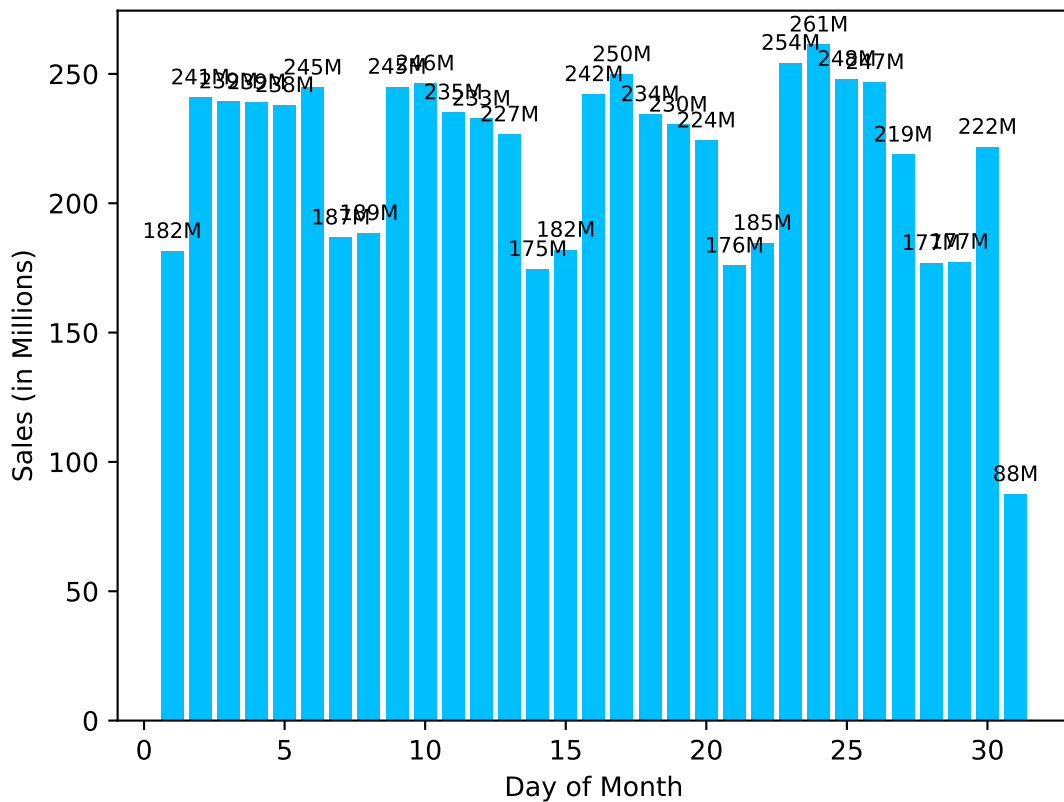


Fuel Price by Store and Year

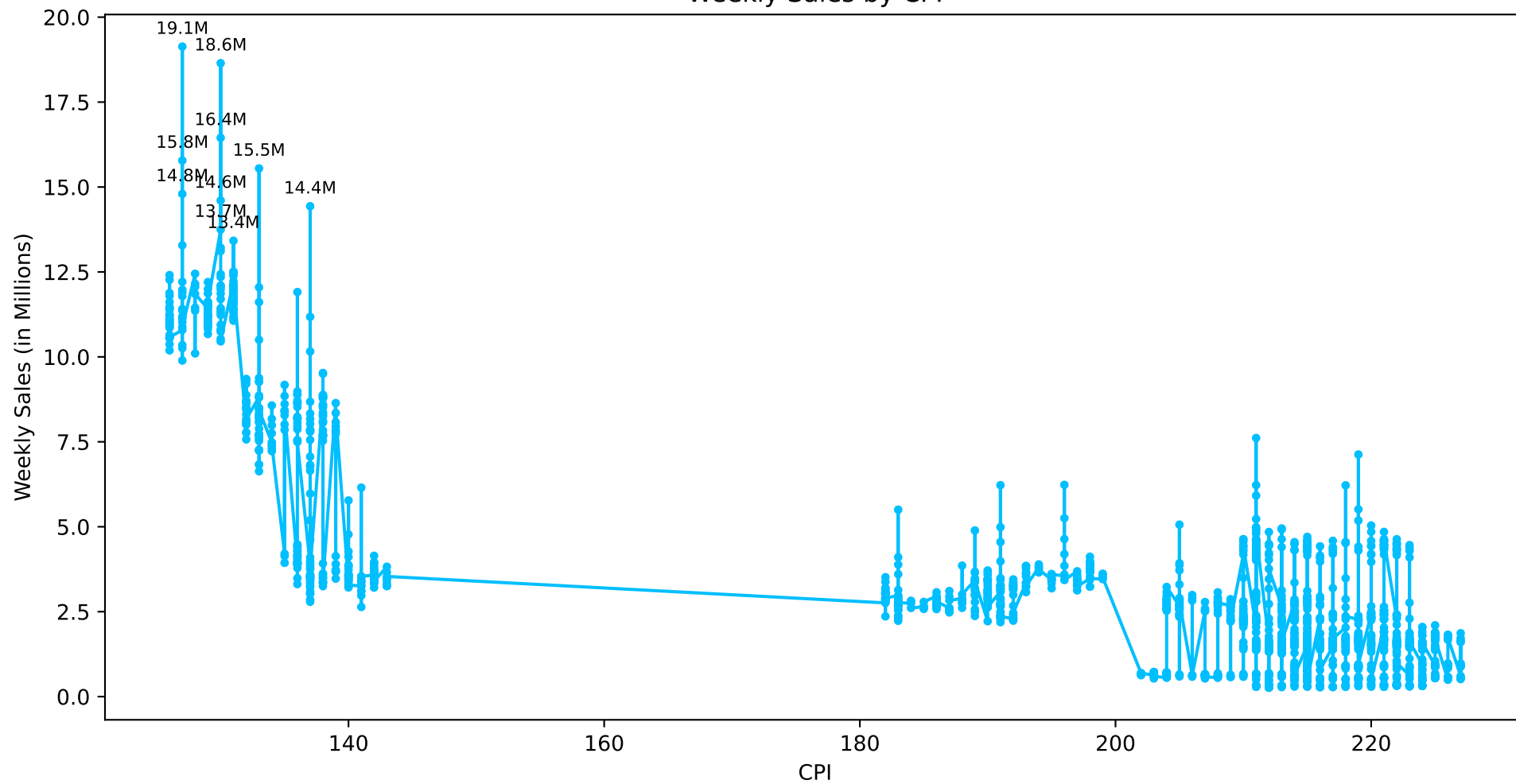
2010	2011	2012	Total
714943.383	983435.53	840580.202	2538959.115
721121.7	997037.028	853136.076	2571294.804
589183.92	809325.936	695818.872	2094328.7280000001
729026.688	994113.666	853760.388	2576900.7419999996
581762.088	815677.632	689479.416	2086919.136
708063.51	984151.322	840268.814	2532483.6459999997
679410.284	924425.62	799947.956	2403783.8600000003
681708.144	936828.516	802406.556	2420943.216
574597.6	814591.086	697621.361	2086810.047
819051.002	1076911.451	941505.334	2837467.7869999995
703831.752	980116.8	844985.154	2528933.7060000002
745683.9	992811.9	887252.025	2625747.825
789592.281	1041294.102	886926.996	2717813.3789999997
743682.94	1018487.547	879986.8	2642157.287
787095.96	1084286.139	927898.134	2799280.233
640503.756	894237.736	796845.18	2331586.6720000003
704458.972	944573.448	816233.54	2465265.96
736047.078	1020039.462	892462.35	2648548.89
810364.067	1107093.755	950578.639	2868036.461
762690.942	1054920.282	906057.672	2723668.8959999997
667775.031	914300.002	793232.363	2375307.3959999997
711702.152	974241.416	847632.256	2533575.824
738828.86	1043289.093	882939.211	2665057.164
790421.324	1092758.59	935850.531	2819030.4450000003
724405.451	996074.31	859814.263	2580294.024
715876.68	1000841.416	862419.88	2579137.976
801176.532	1106284.296	947631.906	2855092.734
799885.933	1066061.843	942514.573	2808462.349
701847.608	973113.834	830891.523	2505852.965
408569.728	579341.568	489462.4	1477373.696
699468.356	960908.432	820764.356	2481141.1440000003
721304.045	983374.238	840850.934	2545529.217
398742.876	563626.161	504440.748	1466809.7850000001
730122.744	996178.326	836780.412	2563081.482
674745.098	930820.692	804764.726	2410330.516
342084.519	490671.153	425779.515	1258535.187
387648.862	560624.77	496351.726	1444625.358
461633.76	636176.331	579944.547	1677754.638
672181.125	923836.125	789135.075	2385152.325
738041.997	1030040.627	887902.631	2655985.255
701253.399	972877.598	846245.169	2520376.166
421630.938	583320.924	543002.51	1547954.372
375206.669	511938.962	438107.002	1325252.633
412327.528	558558.496	493323.956	1464209.98
682624.766	942655.29	812985.46	2438265.516
29702325.948000003	40866273.451	35316519.138	105885118.53699999







Weekly Sales by CPI



Top 5 Department-Wise Sales

DEPT_ID	WEEKLY_SALES
92	483,943,341.87
95	449,320,162.52
38	393,118,136.92
72	305,725,152.21
90	291,068,463.68

All Department Sales

DEPT_ID	WEEKLY_SALES
1	123,638,776.54
2	280,611,174.43
3	75,892,449.95
4	167,146,745.58
5	135,607,358.57
8	194,280,780.73
9	128,393,256.65
10	117,897,387.58
11	93,329,276.38
13	197,321,569.95
14	95,694,666.45
16	91,670,682.27
17	65,319,816.63
19	6,816,183.11
20	33,349,645.11
21	32,064,645.08
22	59,723,107.36
23	138,180,330.78
25	57,111,218.62
28	3,785,153.25
26	43,900,009.60
30	21,789,381.43
31	14,193,384.22
33	34,883,969.93
34	83,223,625.43
42	33,219,291.57
45	44,937.63
48	2,342,804.61
49	36,572,901.71
58	16,255,763.57
59	4,240,394.52
77	49,344.27
52	12,086,936.99
55	59,970,455.35
79	141,396,544.14
85	13,710,696.21
90	291,068,463.68
91	216,781,705.73
93	159,698,663.19
94	189,912,450.33
95	449,320,162.52
98	39,828,919.37
92	483,943,341.87
96	73,833,916.16
39	177.98
50	4,153,197.13
6	28,420,667.14
7	155,477,562.75
18	36,897,489.06
24	34,347,586.26
27	8,897,336.59
29	30,009,602.42
32	40,698,960.81
35	15,472,775.08
36	10,709,513.77
37	8,017,243.35
38	393,118,136.92
40	288,936,022.05
46	128,344,411.44
56	22,511,522.87
60	2,005,020.96
74	88,781,985.57
67	47,880,777.68
71	30,383,022.89
72	305,725,152.21
47	-4,962.93
80	71,774,060.20
81	99,552,029.31
82	99,547,080.33
87	85,760,075.61
97	89,496,511.90
43	14.32
12	26,760,119.51
41	10,600,265.07
51	30,572.83
44	25,449,612.96
54	516,294.63
78	1,714.71
83	19,988,830.84
99	358,149.85
65	6,498,163.99

Weekly Sales by Department

