

Log in with Tuya Account



Account Type Settings

The platform account is upgraded. Select the account type to address your development requirements.



Individual Developer

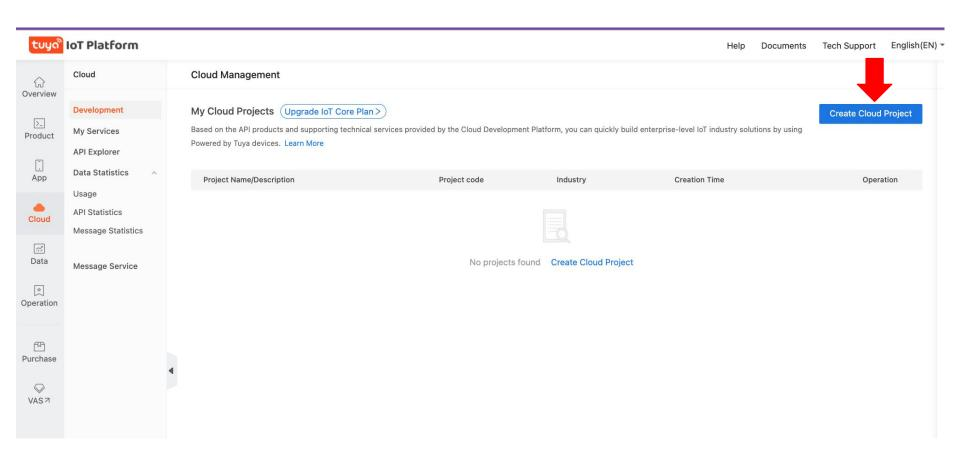
- · Get started with IoT development.
- Suitable for individual developers.
- Purchase samples online and get an individual invoice.

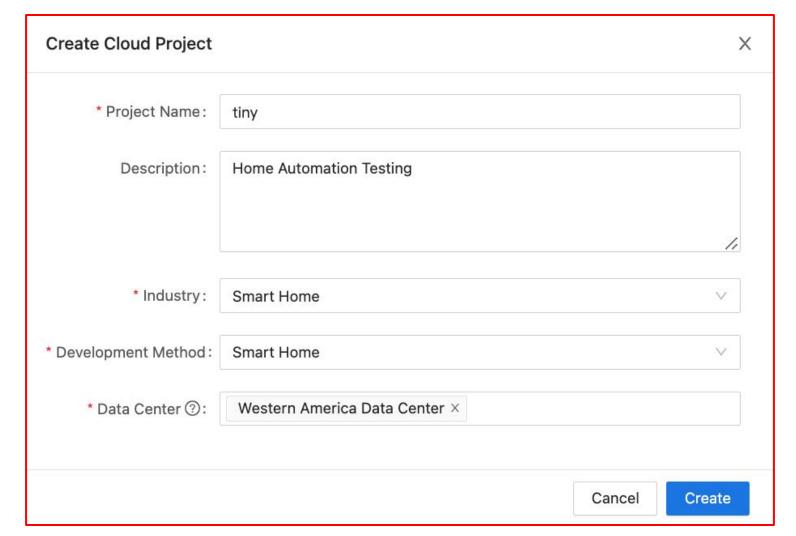


Organization

- Create smart products on the Tuya IoT Platform and purchase materials for mass production.
- Suitable for organizations.
- Place an order for samples and materials in batches.
- Make payment for business-to-business

transactions and get business invoices.

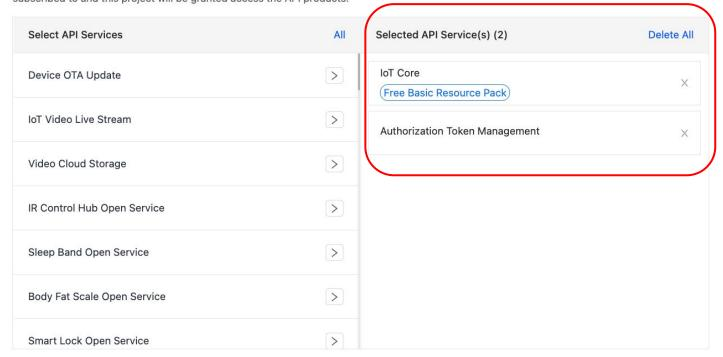




Configuration Wizard

Authorize API Services

The platform recommends some API services, and you can remove and select them as needed. The selected unsubscribed API services will be subscribed to and this project will be granted access the API products.



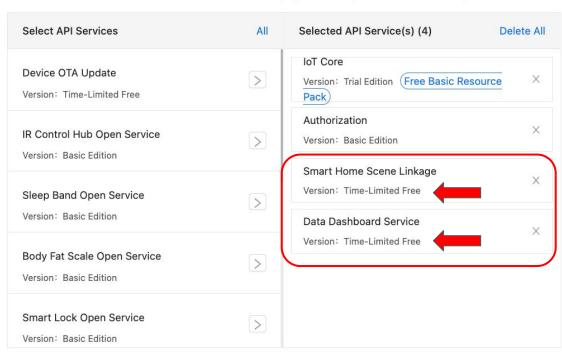
Skip

Authorize

Configuration Wizard

Authorize API Services

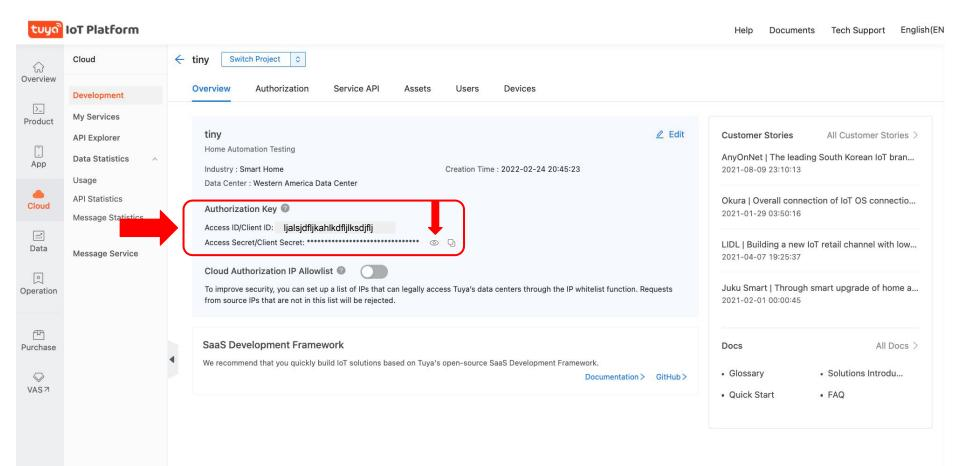
The platform recommends some API services, and you can remove and select them as needed. The selected unsubscribed API services will be subscribed to and this project will be granted access the API products.

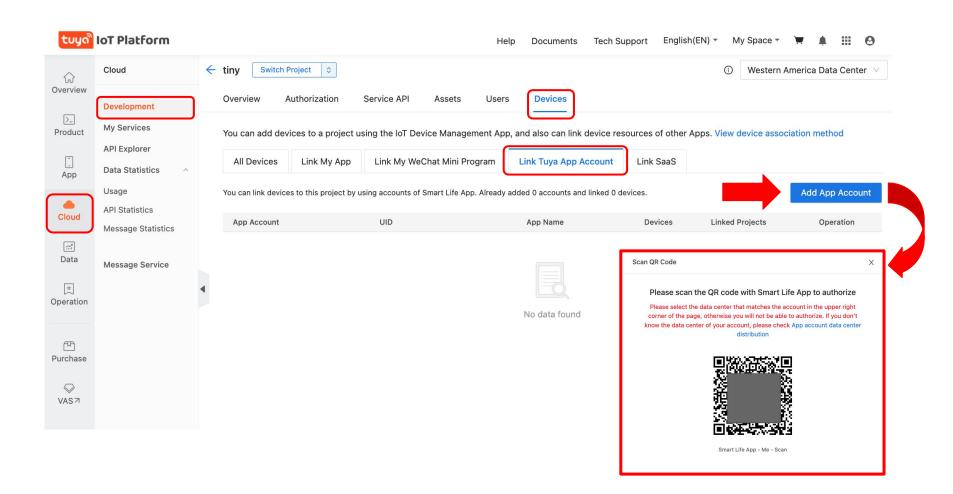


Optional - May not be available

Skip

Authorize

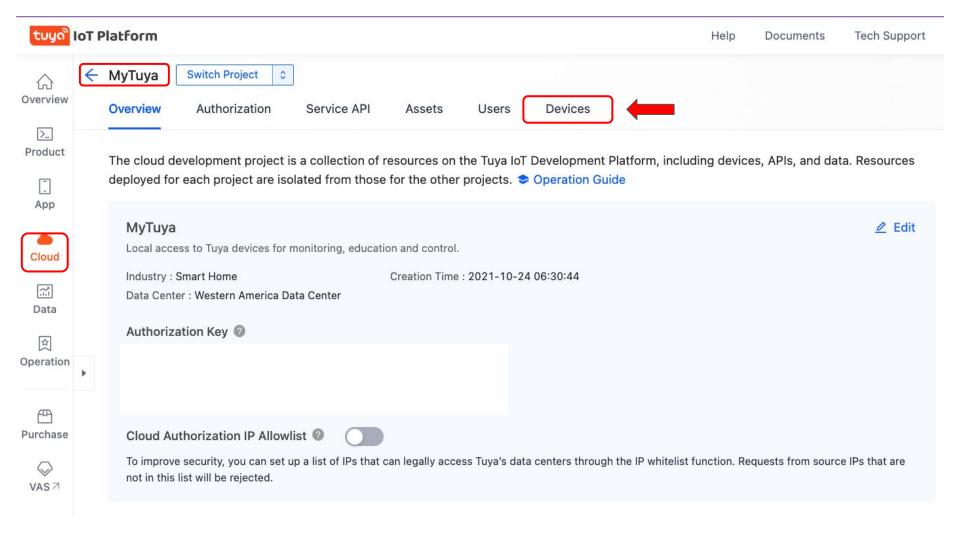


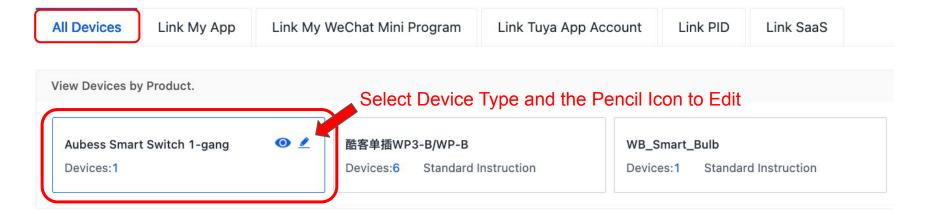


Tuya Cloud - DP Instruction Mode

How to get the full set up DPS values from Tuya Cloud.

This how-to will show you how to activate "DP Instruction" mode for your Tuya devices when using Tuya Cloud to pull data. This will result in getting the full list of DPS values and their properties for your devices.





Select Control Instruction Mode

Select DP Instruction

This configuration will affect the control instruction mode of the socified product under this project. Before you change the mode, refer to the following table of instructions and check the instructions applicable to this product in the two modes respectively.

DP Instruction

Control devices with original DP instructions. You can access any DP information.

Standard Instruction

Control devices with standard instructions after mapping. Various devices across manufacturers can be controlled with a single set of instructions, but note that some functions might not be compatible.

Table of Instructions

DP Instruction		Standard Instruction
switch_1	\rightarrow	switch_1

Are you sure to change the control instruction mode to the raw DP mode?

After you save the configuration, the devices under this project might not be able to be controlled by the original standard instructions. Refer to the DP instructions for readaptation.



