

# Recommendation

We recommend the **following courses to be improved** in order to best benefit from potential NPS Score and Completion Rate improvements:

- 1. **58**
- 2. **18**
- 3. **52**
- 4. **100**
- 5. **59**

These courses specifically exhibit combinations of low NPS score and/or low completion rate along with a modest amount of total started lessons. Focusing on these low-performing courses will ensure the most-optimal progress towards our KPI goals.

course_id	lesson_id	Average of Completion Rate	nps_score	response_amount
100	574	0.56	48.28	290
100	575	0.67	71.43	7
100	576	0.79	100.00	1
100	577	0.84		
18	110	0.72		
18	52	0.36	13.51	37
18	53	0.70		
18	54	0.66	0.00	5
52	289	0.46	49.23	65
52	290	0.81	28.57	7
52	291	0.72	-33.33	3
52	292	0.89		
52	293	0.89		
52	294	0.86		
52	381	0.86		
58	200	0.59	65.35	202
58	311	0.41	61.89	1808
58	312	0.54	65.00	20
58	313	0.81	66.67	6
59	331	0.83		2
Total		0.72	59.02	2472



Ask a question about your data



Try one of these to get started

what is the nps score by  
response id

what is the lessons started by  
course id

what is the response amount  
by course id

Show all suggestions

Current Completion Rate (Month)

76.49%✓

Goal: 75.00% (+1.98%)

2022-03

Current Completions (Month)

19,725!

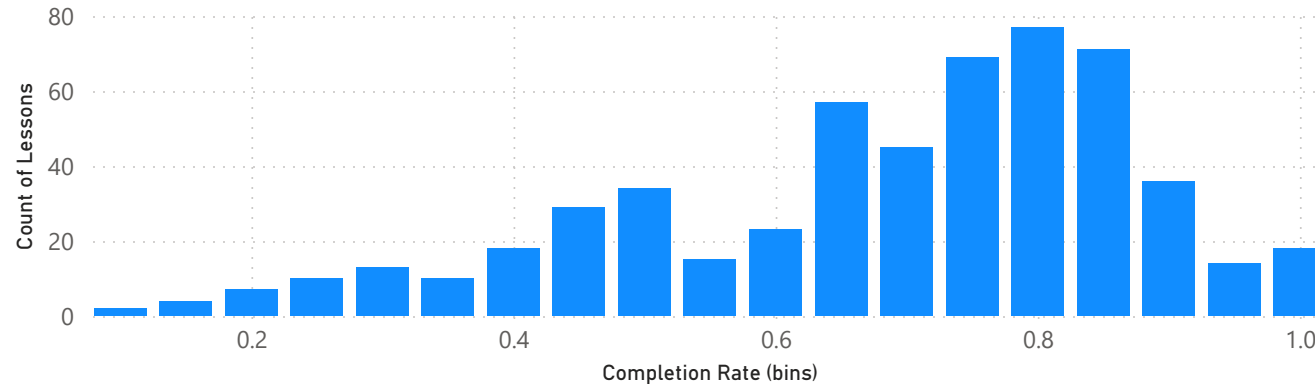
Goal: 20,000 (-1.38%)

2022-03

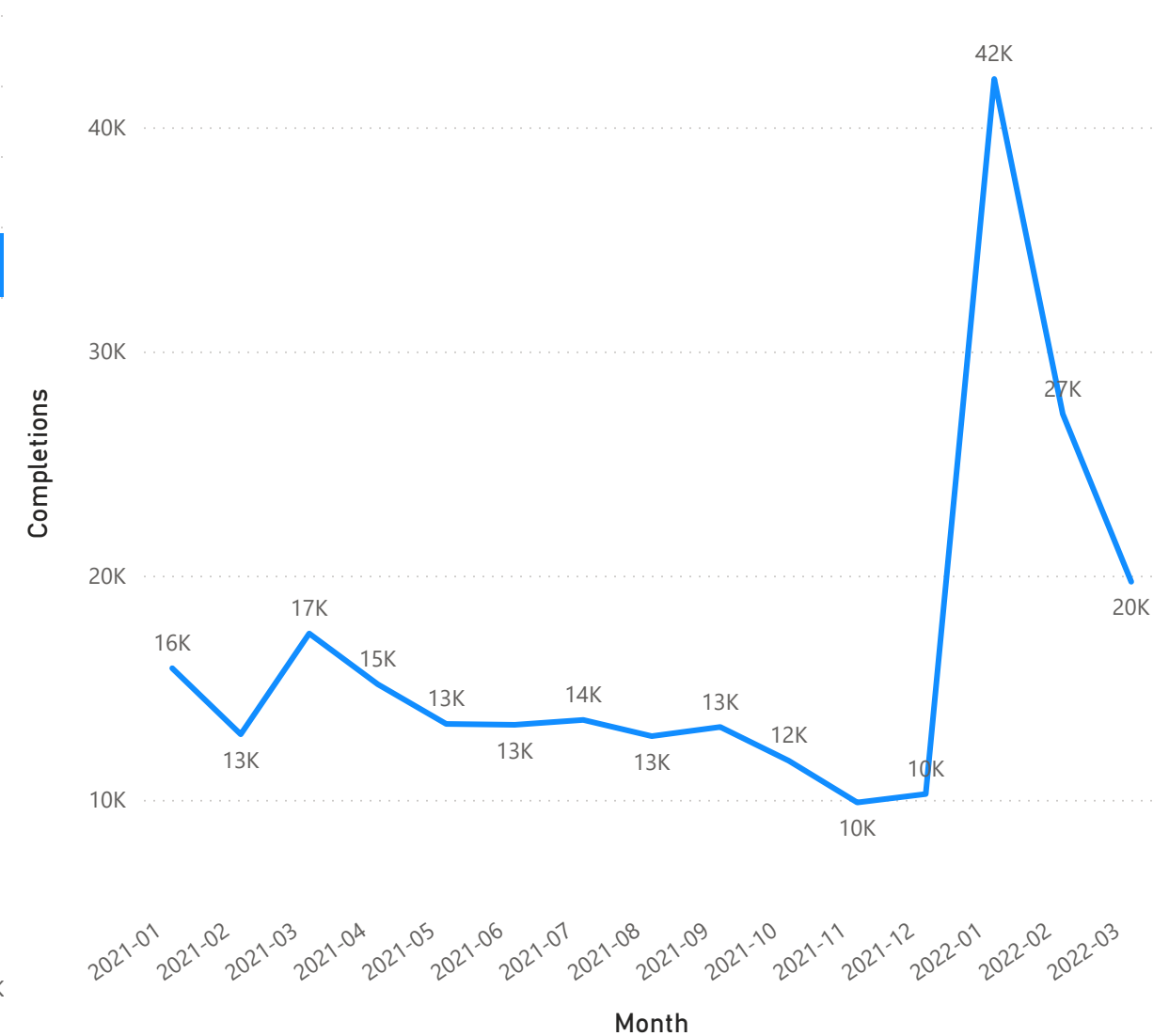
course\_id

☐ (Blank)☐ 1☐ 10☐ 100

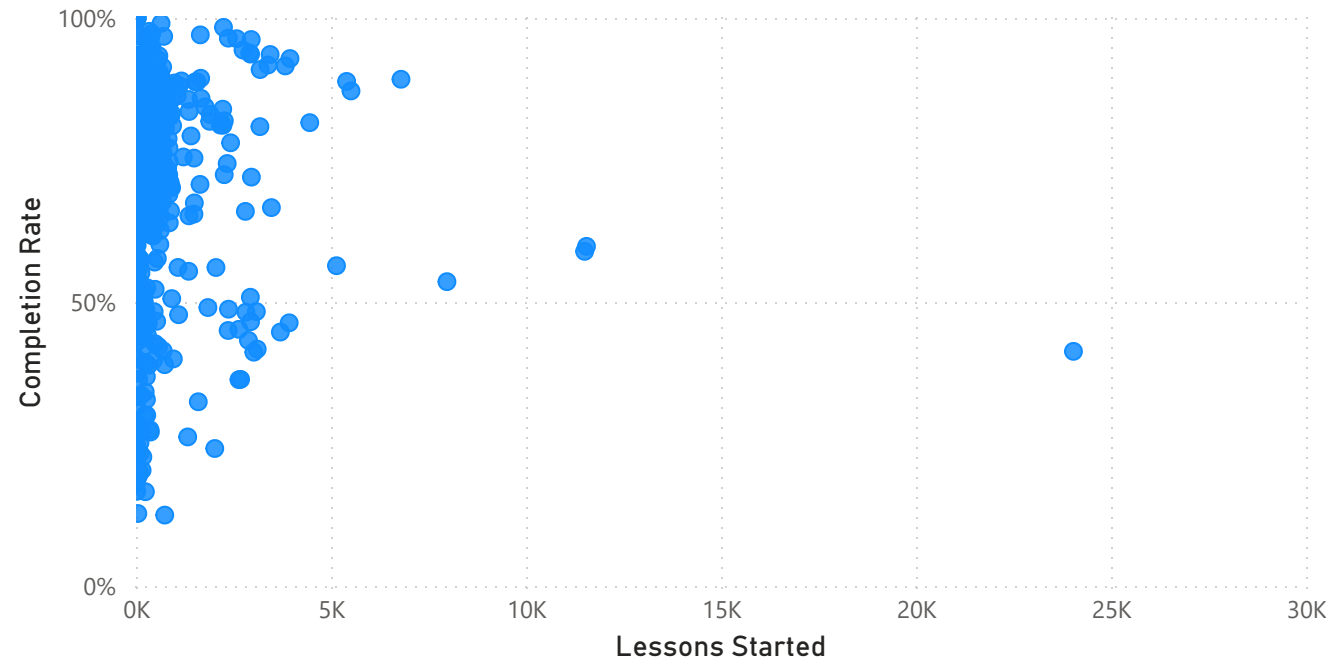
Completion Rate Distribution



Completions per Month



Lessons Started vs Completion Rate



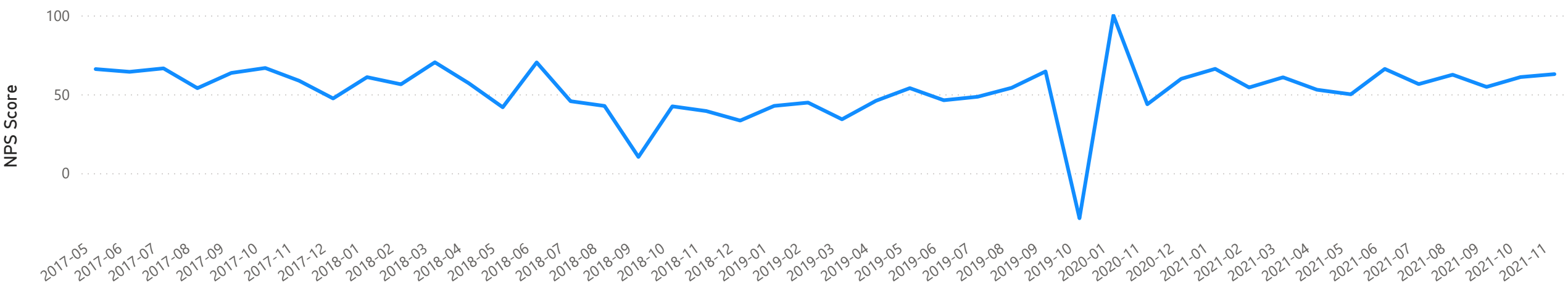
Current NPS Score (Month)



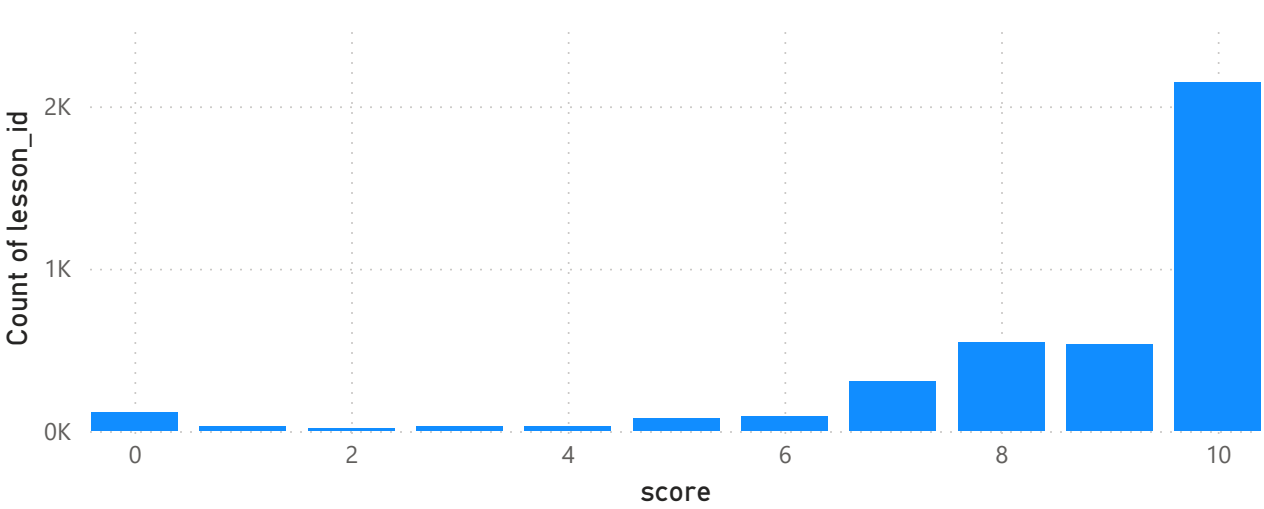
Current Response Amount (Month)



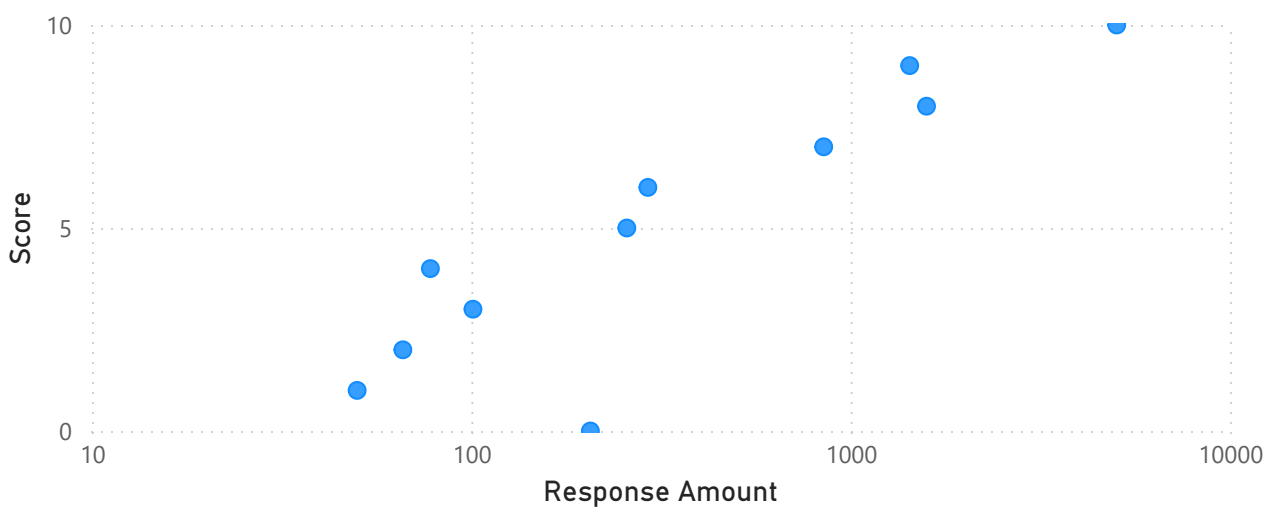
NPS Score by Month



Count of lesson\_id by score



Response Amount vs Score



Average Completion Rate vs NPS Score

lesson\_id (clusters) (Blank) Cluster1 Cluster2 Cluster3 Cluster4

