

MOBEE-8 GAME STATISTICS REPORT

Generated: January 24, 2026

OVERALL STATISTICS

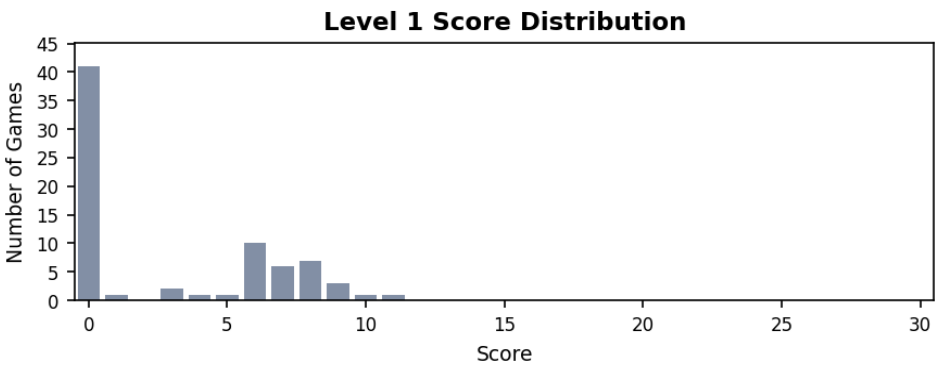
| | | | |
|---------------------|------|-----------------|-----|
| Total Games Played: | 98 | Unique Players: | 19 |
| Average Score: | 2.52 | Median Score: | 0.5 |
| Highest Score: | 11 | Lowest Score: | 0 |
| Level 1 Games: | 74 | Level 2 Games: | 24 |

LEVEL 1 (7 SYMBOLS)

| | | | | | | | |
|--------|----|----------|----|------------|-----|------|----|
| Games: | 74 | Players: | 12 | Avg Score: | 3.0 | Max: | 11 |
|--------|----|----------|----|------------|-----|------|----|











Score Distribution

| Range | Games | Percentage |
|-------|-------|------------|
| 0-5 | 46 | 62.2% |
| 6-10 | 27 | 36.5% |
| 11-15 | 1 | 1.4% |
| 16-20 | 0 | 0.0% |
| 20+ | 0 | 0.0% |













High Score Leaderboard (Top 10)

| Rank | | Player | Location | Score |
|------|--|--------|----------|-------|
|------|--|--------|----------|-------|

| | | | | |
|----|---|------|-----------------|----|
| 1 |  | VCWW | Los Angeles, US | 11 |
| 2 |  | TJ5Z | Budapest, HU | 9 |
| 3 |  | NRHN | Budapest, HU | 9 |
| 4 |  | TQWG | Budapest, HU | 8 |
| 5 |  | P98B | Budapest, HU | 8 |
| 6 |  | LTF5 | Budapest, HU | 7 |
| 7 |  | GPLR | Budapest, HU | 7 |
| 8 |  | 7QMP | Budapest, HU | 7 |
| 9 |  | DCXU | Budapest, HU | 6 |
| 10 |  | U8LQ | Budapest, HU | 0 |

Top Players by Games Played

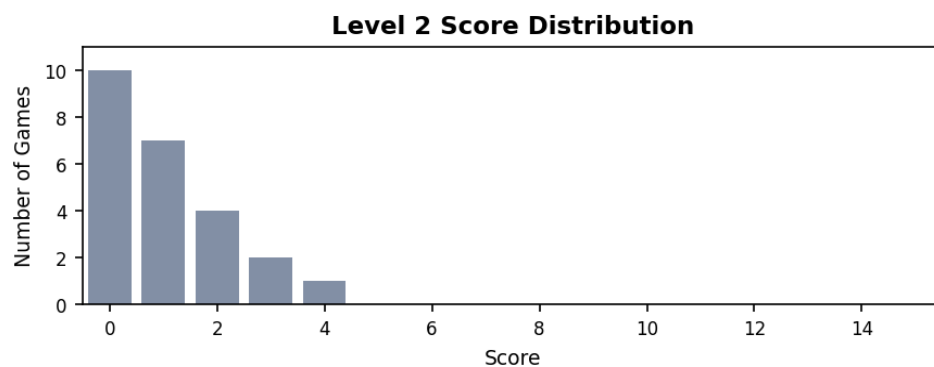
| Rank | | Player | Games | Avg |
|------|---|--------|-------|-----|
| 1 |  | P98B | 16 | 1.9 |
| 2 |  | 7QMP | 12 | 1.1 |
| 3 |  | TJ5Z | 12 | 5.9 |
| 4 |  | LTF5 | 8 | 0.9 |
| 5 |  | VCWW | 8 | 4.2 |
| 6 |  | GPLR | 6 | 4.2 |
| 7 |  | NRHN | 4 | 4.8 |
| 8 |  | TQWG | 3 | 5.7 |
| 9 |  | JXPJ | 2 | 0.0 |
| 10 |  | DCXU | 1 | 6.0 |

LEVEL 2 (12 SYMBOLS)








Games: **24** Players: **7** Avg Score: **1.04** Max: **4**

Score Distribution








| Range | Games | Percentage |
|-------|-------|------------|
| 0-2 | 21 | 87.5% |
| 3-5 | 3 | 12.5% |
| 6-8 | 0 | 0.0% |
| 9-11 | 0 | 0.0% |
| 12+ | 0 | 0.0% |



High Score Leaderboard (Top 10)

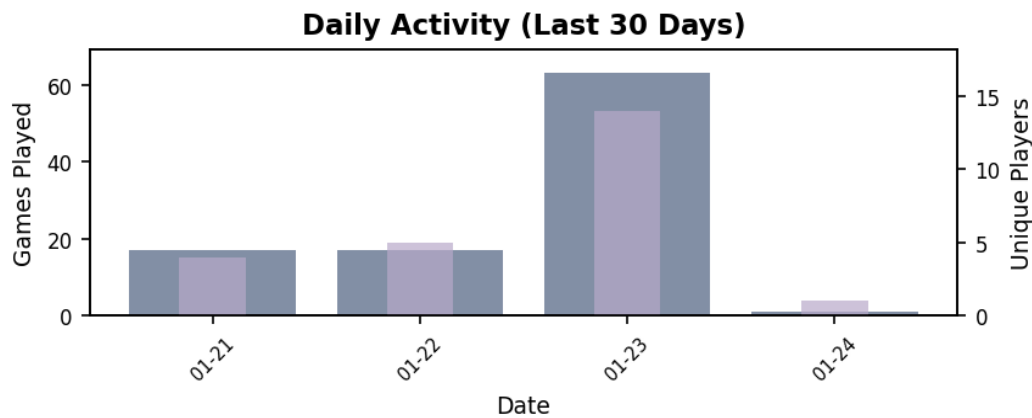
| Rank | | Player | Location | Score |
|------|---|--------|-----------------|-------|
| 1 |  | TJ5Z | Budapest, HU | 4 |
| 2 |  | VCWW | Los Angeles, US | 2 |
| 3 |  | TQWG | Budapest, HU | 1 |
| 4 |  | P98B | Budapest, HU | 1 |
| 5 |  | GPLR | Budapest, HU | 1 |
| 6 |  | DCXU | Budapest, HU | 0 |
| 7 |  | 7QMP | Budapest, HU | 0 |

Top Players by Games Played

| Rank | | Player | Games | Avg |
|------|---|--------|-------|-----|
| 1 |  | TJ5Z | 10 | 1.8 |
| 2 |  | GPLR | 4 | 0.2 |
| 3 |  | P98B | 3 | 0.3 |
| 4 |  | VCWW | 3 | 1.3 |
| 5 |  | 7QMP | 2 | 0.0 |
| 6 |  | DCXU | 1 | 0.0 |
| 7 |  | TQWG | 1 | 1.0 |

DAILY STATISTICS (LAST 30 DAYS)

| Date | Games | Unique Players |
|-----------------------------|-------|----------------|
| Wednesday, January 21, 2026 | 17 | 4 |
| Thursday, January 22, 2026 | 17 | 5 |
| Friday, January 23, 2026 | 63 | 14 |
| Saturday, January 24, 2026 | 1 | 1 |



PLAYER ENGAGEMENT

| Category | Count | Percentage |
|---------------------|-------|------------|
| One-time Players | 5 | 26.3% |
| Returning Players | 14 | 73.7% |
| Super Engaged (10+) | 4 | 21.1% |

LEVEL BREAKDOWN

| Level | Games | Players | Avg Score | Max Score |
|----------------------|-------|---------|-----------|-----------|
| Level 1 (7 symbols) | 74 | 12 | 3.0 | 11 |
| Level 2 (12 symbols) | 24 | 7 | 1.04 | 4 |