

# CREDIT CARD CUSTOMER REPORT

Q4

Q3

Q2

Q1

Week

All

Revenue

57M

Interest

8M

Income

588M

CSS

3.19

M

31M

F

26M

Low

Med

High

Gold

Silver

Blue

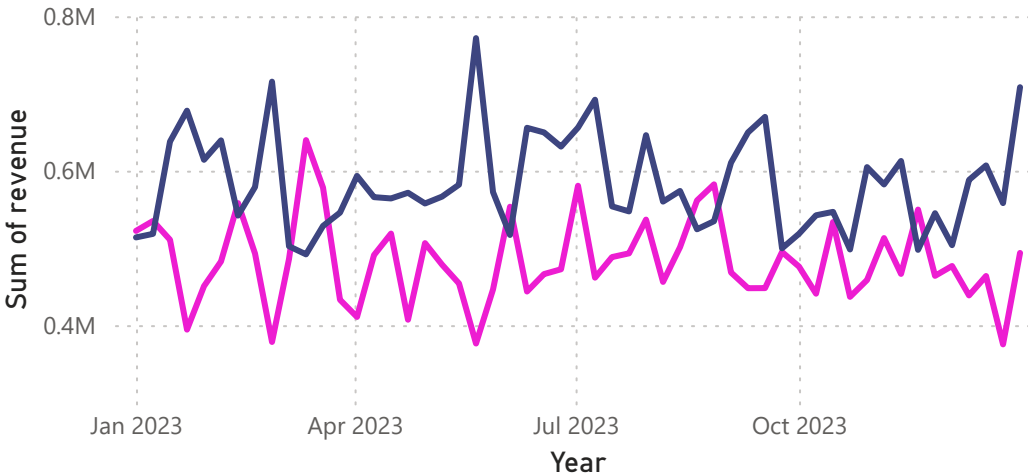
Plati...

Unknown

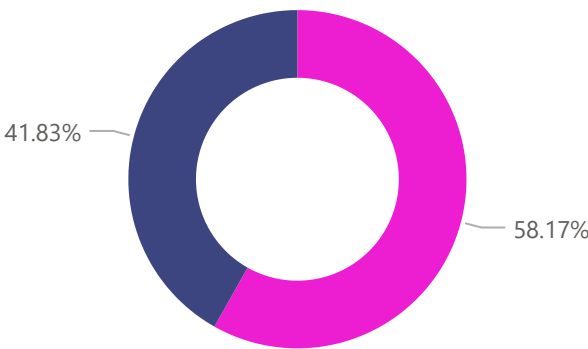
Married

Single

Revenue Vs Gender

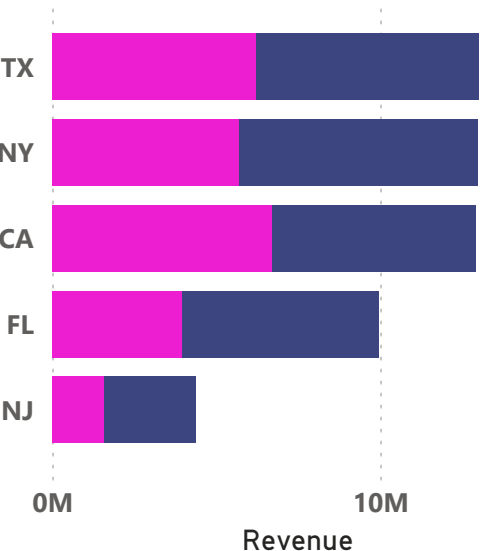


Customer by Gender

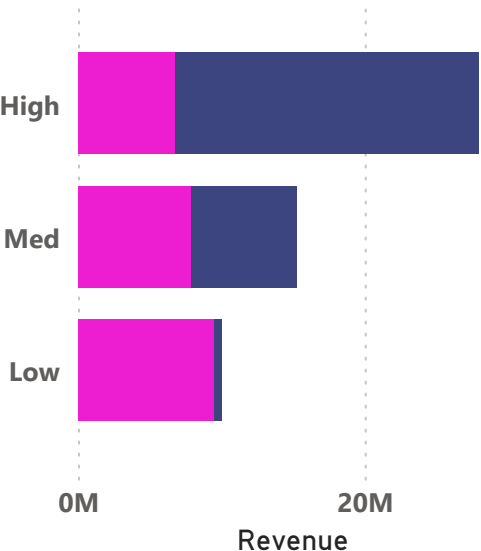


customer_job	Sum of revenue	Sum of total_trans_amt	Sum of income
Blue-collar	7040606	5602930	73516911
Businessman	17697472	14538883	190350431
Govt	8335534	6701573	90834727
Retirees	4617448	3689646	49619308
Selfemployed	8542826	6640301	77659931
White-collar	10283124	8359688	105618475
Total	56517011	45533021	587599783

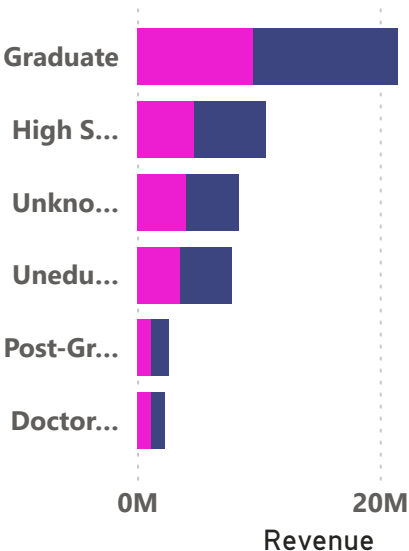
Top 5 States



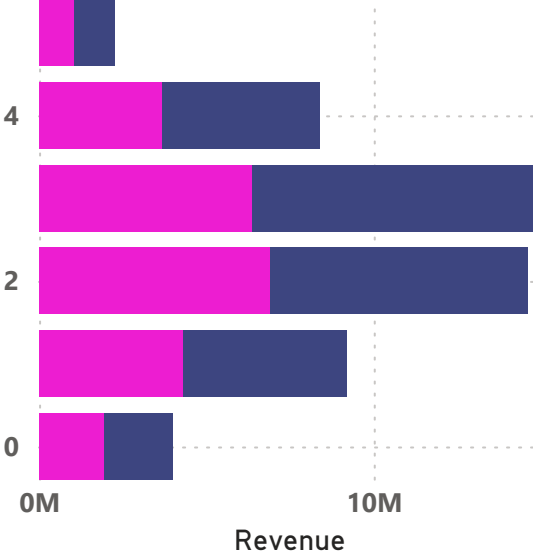
Salary Group



Education Level



Dependent Count



Age Group

