

INDIAN AGRICULTURE ANALYSIS

State Name

All

Year

All

Dist Name

All

5.8M

MAJ_CROP_AREA

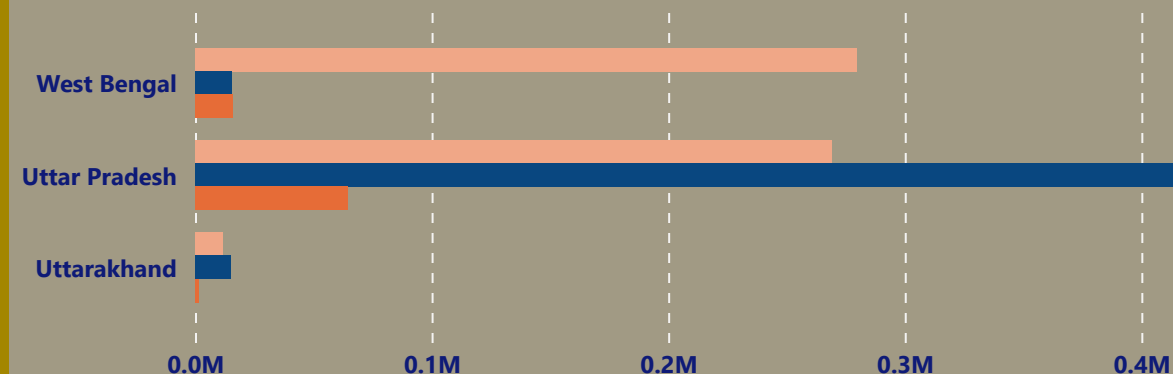
9.5M

MAJ_CROP_PROD

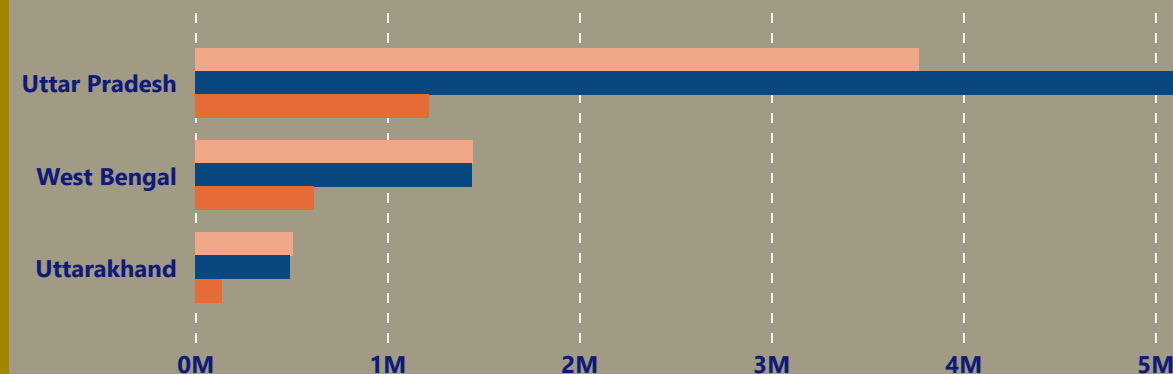
153.8M

MAJ_CROP_YIELD

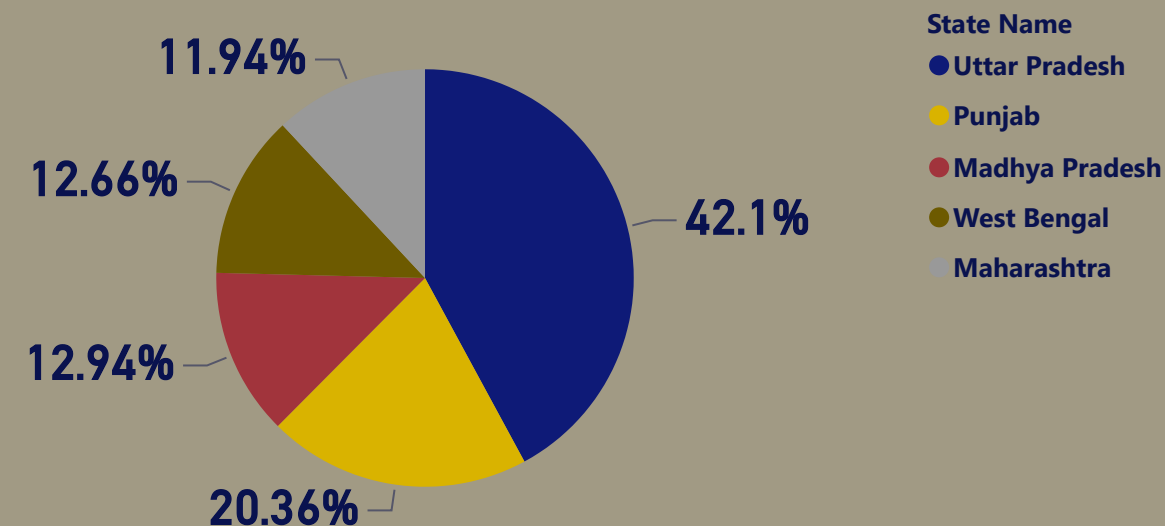
MAJOR CROP AREA BY STATES



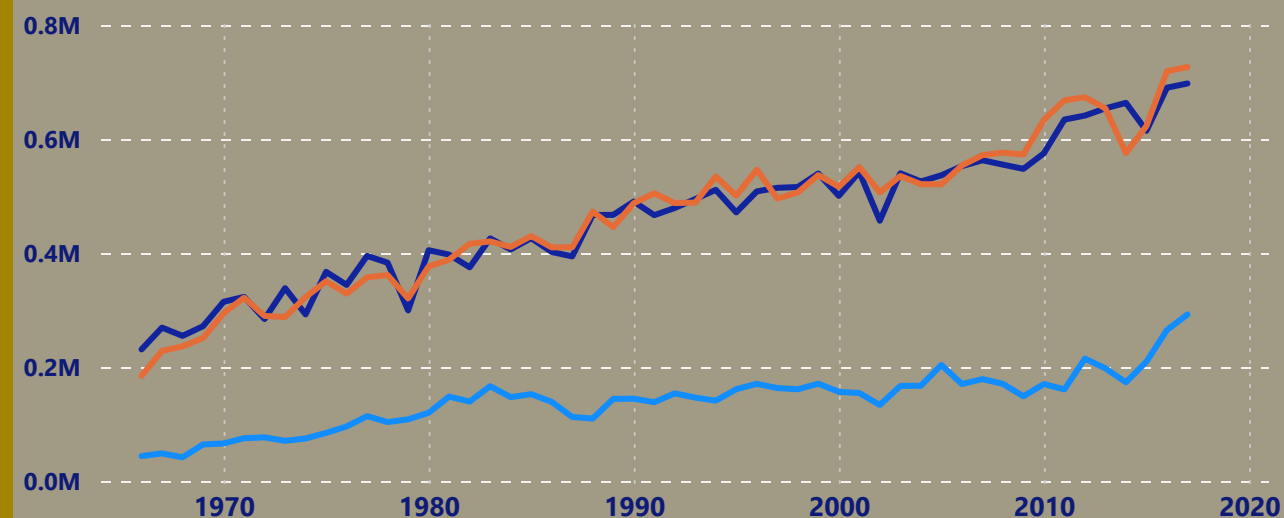
MAJOR CROP PRODUCTION BY STATES



TOP 5 STATES IN MAJOR CROP PRODUCTION



TRENDS OF RICE, WHEAT & PULSES YIELD



INDIAN AGRICULTURE ANALYSIS

State Name

All

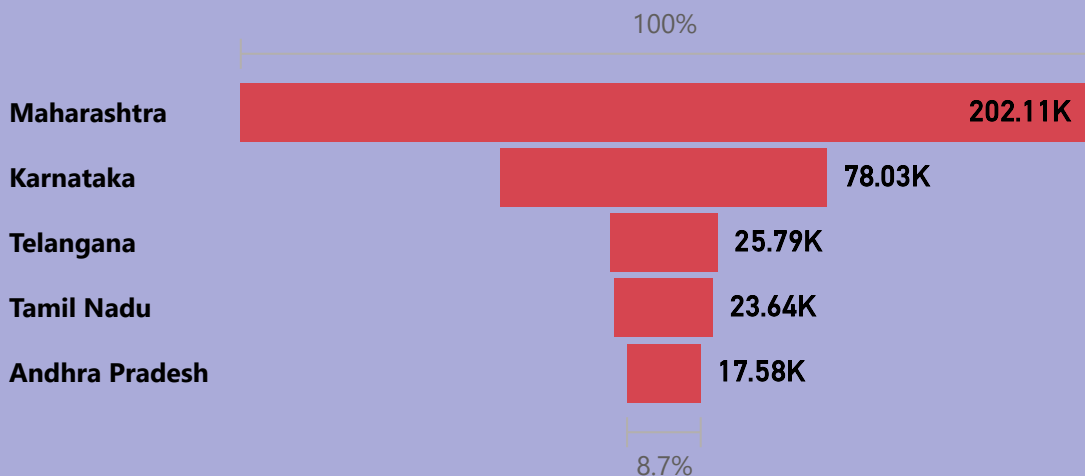
Year

All

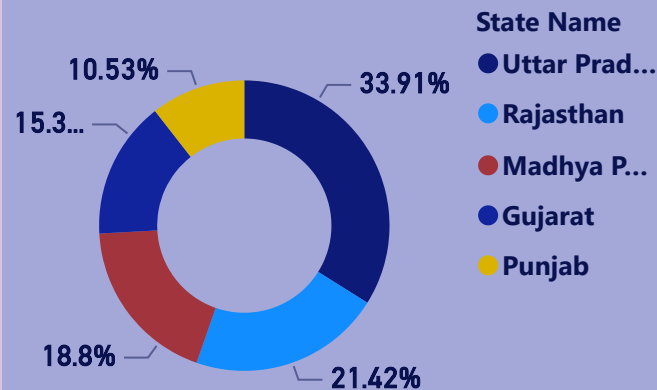
Dist Name

All

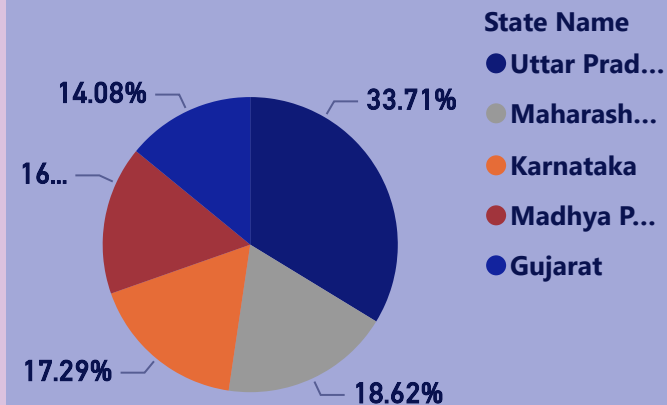
TOP 5 STATES OF RABI & KHARIF PRODUCTION



TOP 5 STATES YIELDING RAPESEED & MUSTARD



TOP 5 STATES YIELDING MAJOR CROPS



SUM OF PRODUCTION OF OTHER CROP BY EACH STATE

State Name	SUNFLOWER	SORGHUM	PIGEONPEA	LINSEED	GROUNDNUT
Andhra Pradesh	4,447.78	17,582.51	2,988.03	1.30	57,844.81
Assam	0.00	0.00	244.64	112.88	0.00
Bihar	453.34	125.57	2,963.83	745.36	42.66
Chhattisgarh	25.02	531.82	2,155.80	1,256.04	1,521.35
Gujarat	7.20	16,502.39	10,258.70	0.00	98,321.42
Haryana	80.81	1,783.00	969.08	4.20	253.98
Himachal Pradesh	0.00	1.65	4.26	58.27	34.65
Jharkhand	4.72	14.54	1,318.02	78.44	136.64
Karnataka	10,785.87	77,948.62	13,407.38	429.70	36,033.05
Total	25,737.49	459,577.00	120,105.87	11,358.45	355,717.45

TREND OF YIELDING SESAMUM, SOYABEAN, & MAIZE OVER YEARS

