

# USA's GDP & Population Report

Home

Population

GDP Contribution

GDP Growth

GDP & Population

Years

1997

1998

1999

2000

2001

2002

2003

2004

2005

2006

2007

2008

2009

2010

2011

2012

2013

2014

2015

GDP For

\$21.38T

Current total Population  
(2015)

321M

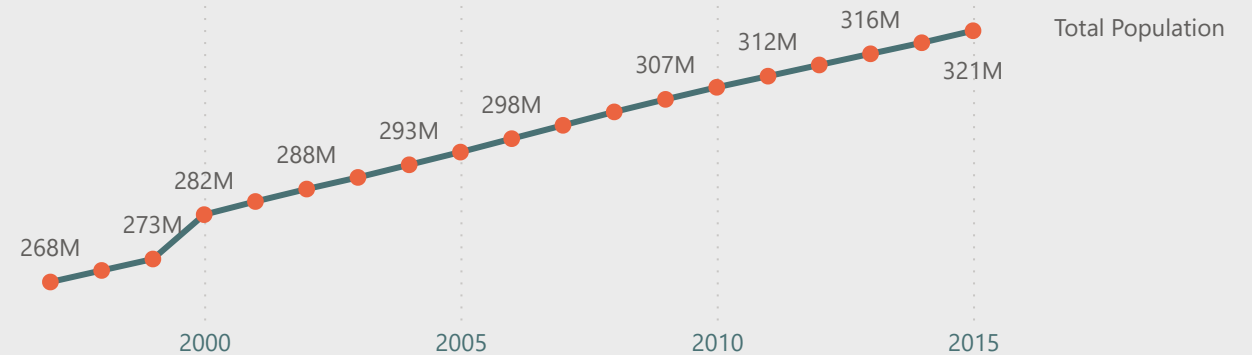
Total Population till

573M

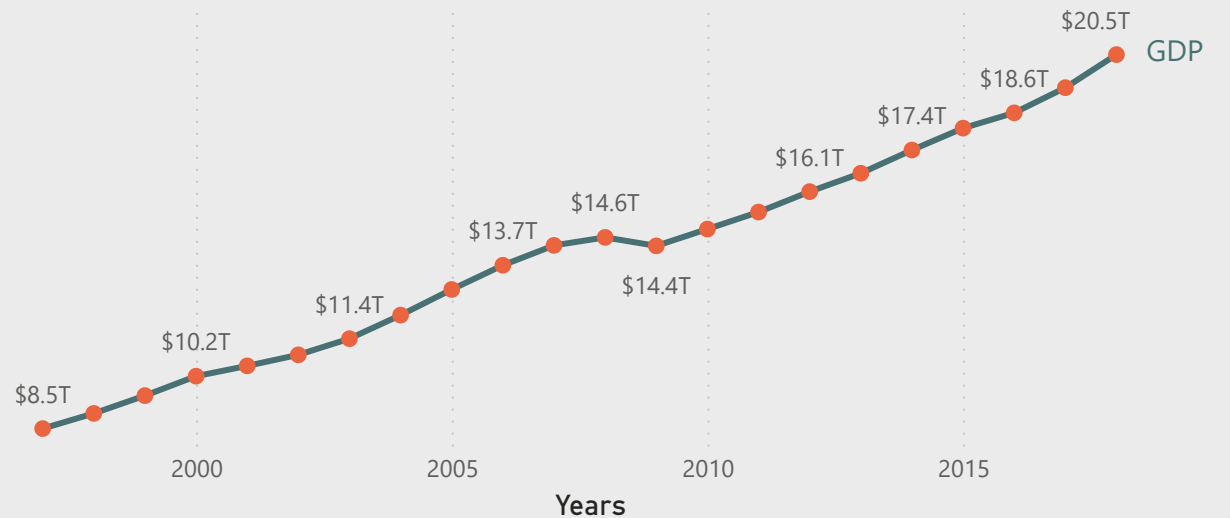
GDP Per Cpita For

\$37.35K

Total Population by Years



GDP by Years



# USA's Population Dashboard

Home

Population

GDP Contribution

GDP Growth

GDP & Population

Years

- 1997
- 1998
- 1999
- 2000
- 2001
- 2002
- 2003
- 2004
- 2005
- 2006
- 2007
- 2008
- 2009
- 2010
- 2011
- 2012
- 2013
- 2014
- 2015
- 2016

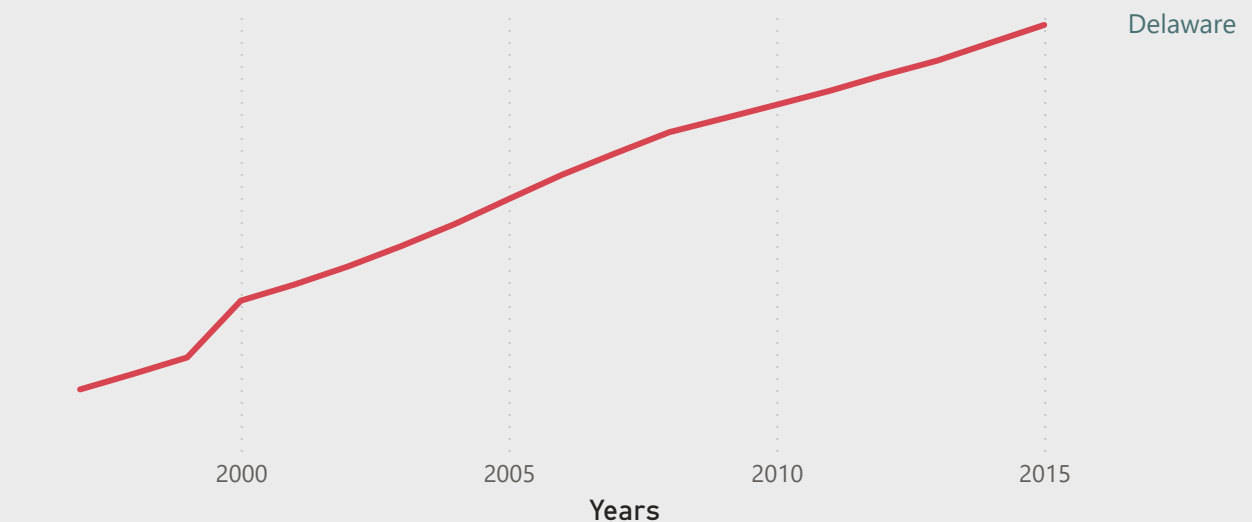
State

- Alabama
- Alaska
- Arizona
- Arkansas
- California
- Colorado
- Connecticut
- Delaware
- Florida
- Georgia
- Hawaii
- Idaho
- Illinois
- Indiana
- Iowa
- Kansas
- Kentucky
- Louisiana
- Maine
- Maryland

Population by State



Population by Years and State



# Contribution of States in USA's GDP

Home

Population

GDP Contribution

GDP Growth

GDP & Population

State
Alabama
Alaska
Arizona
Arkansas
California
Colorado
Connecticut
Delaware
Florida
Georgia
Hawaii
Idaho
Illinois
Indiana
Iowa
Kansas
Kentucky
Louisiana
Maine

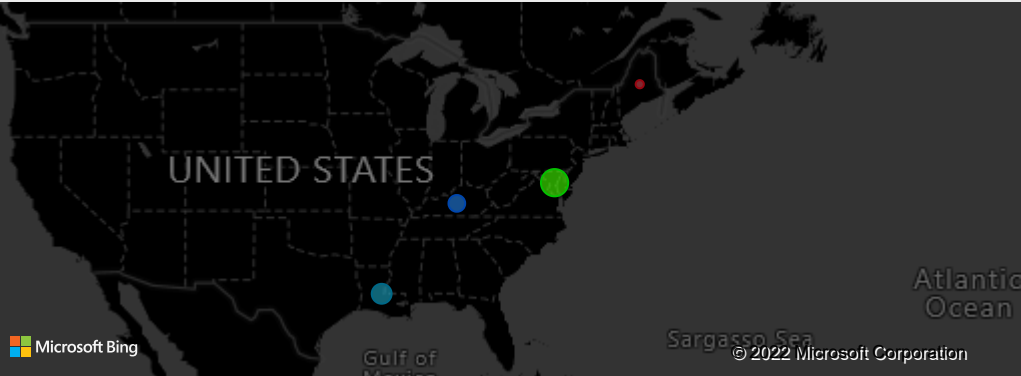
State has most GDP Contribution

Maryland

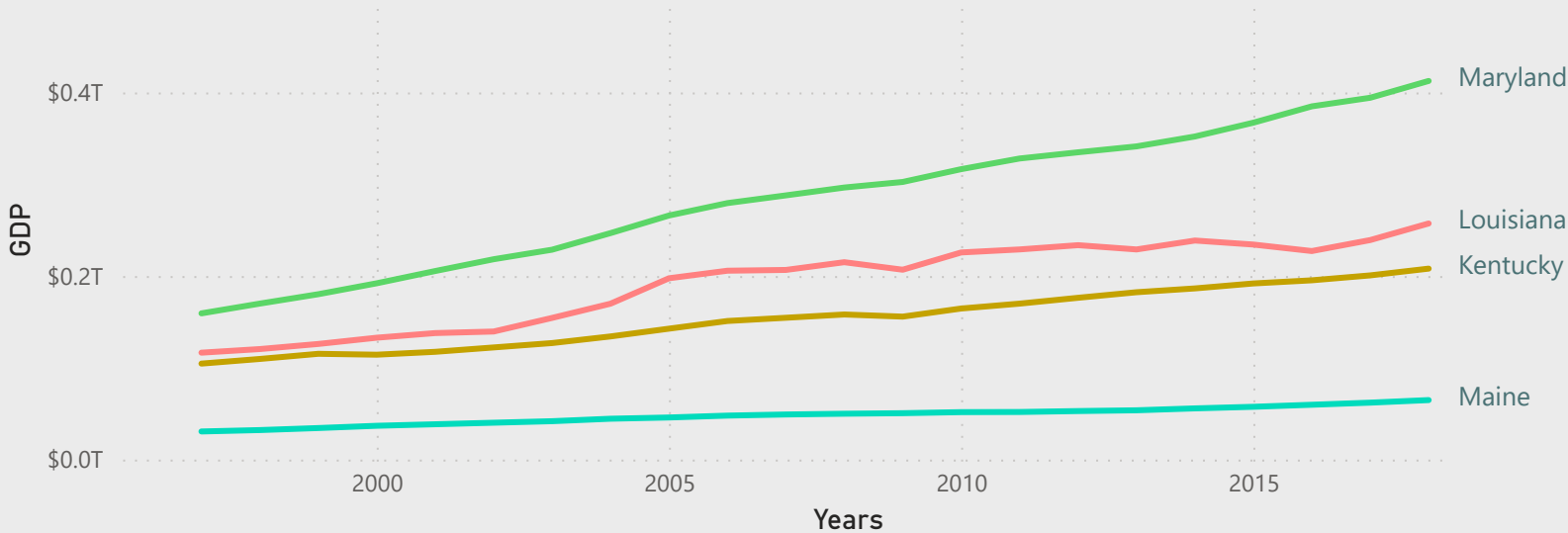
State has most GDP Contribution

Maine

GDP by State



GDP by Years and State



# GDP Growth Analysis

Home

Population

GDP Contribution

GDP Growth

GDP & Population

State

Alabama

Alaska

Arizona

Arkansas

California

Colorado

Connecticut

Delaware

Florida

Georgia

Hawaii

Idaho

Illinois

Indiana

Iowa

Kansas

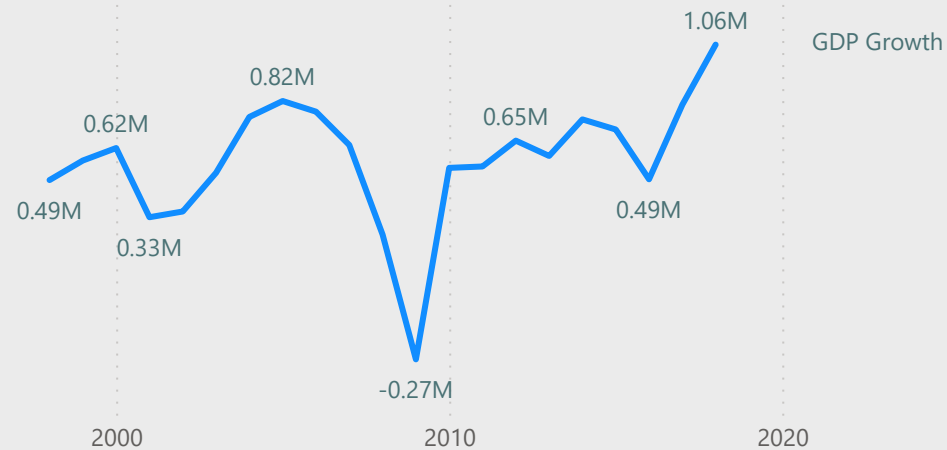
Kentucky

Louisiana

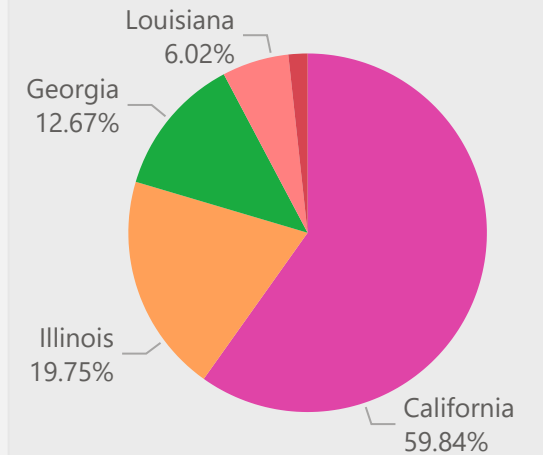
Maine

Maryland

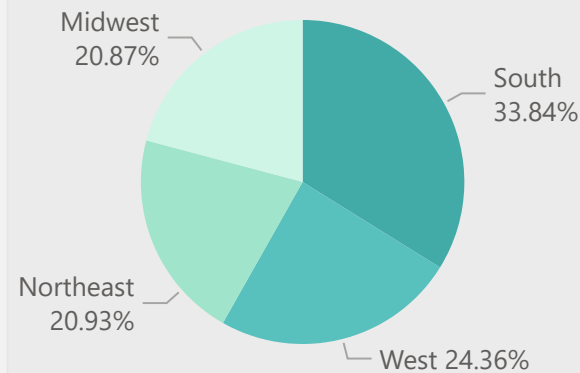
## GDP Growth by Years



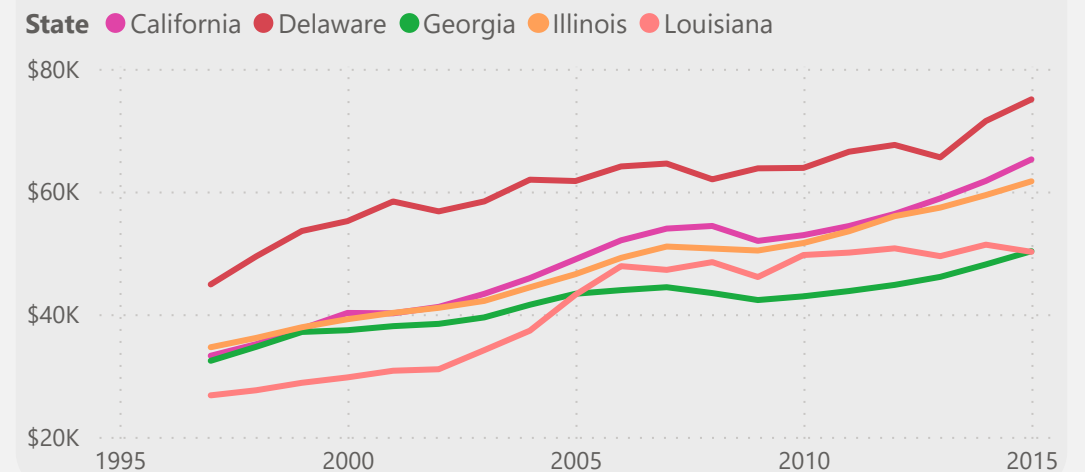
## GDP Contribution by States



## GDP Contribution by Region



## GDP per Capita by Years and State



# GDP & Population

Home

Population

GDP Contribution

GDP Growth

GDP & Population

Years

1997

1998

1999

2000

2001

2002

2003

2004

2005

2006

2007

2008

2009

2010

2011

2012

2013

2014

2015

2016

2017

State

Alabama

Alaska

Arizona

Arkansas

California

Colorado

Connecticut

Delaware

Florida

Georgia

Hawaii

Idaho

Illinois

Indiana

Iowa

Kansas

Kentucky

Louisiana

Maine

Maryland

Massachusetts

GDP Growth for

26.55 %

Population Growth for

7.35 %

GDP Per Cpta For

\$36.37K

GDP Growth

140.44 %

Population Growth

20.03 %

Jatin Vishwakarma