

Blinkit

India's Last Minute

- Outlet Location Type
- Tier 1
 - Tier 2
 - Tier 3

- Outlet Size
- High
 - Medium
 - Small

- Item Type
- Baking Goods
 - Breads
 - Breakfast
 - Canned

\$1.20M
TOTAL SALES

3.9
AVERAGE RATING



\$141
AVERAGE SALES



8523
NO. OF ITEMS



Metrics

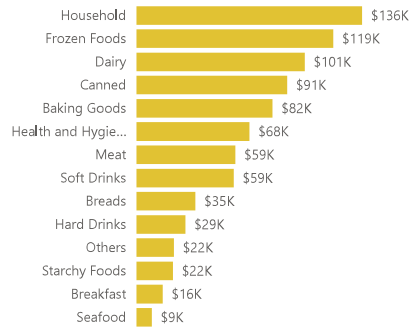
totalsales

averagesales

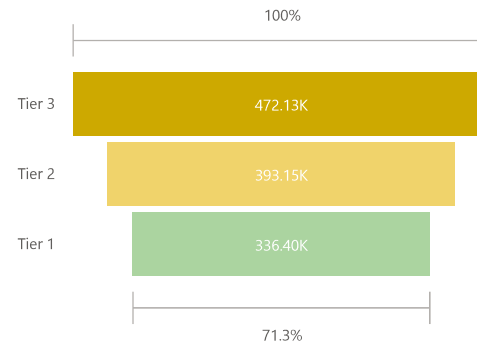
no of items

averagerating

Item Type

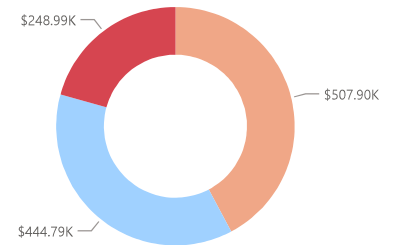


Outlet Location



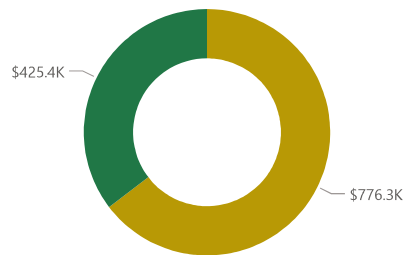
Outlet Size

Outlet Size: Medium (Orange), Small (Blue), High (Red)



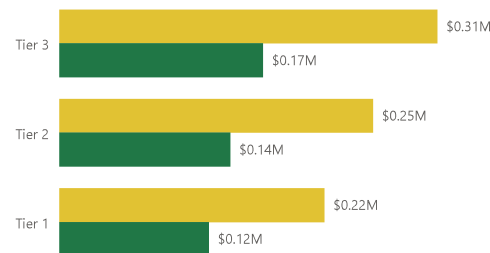
Fat Content

Low Fat (Yellow), Regular (Green)

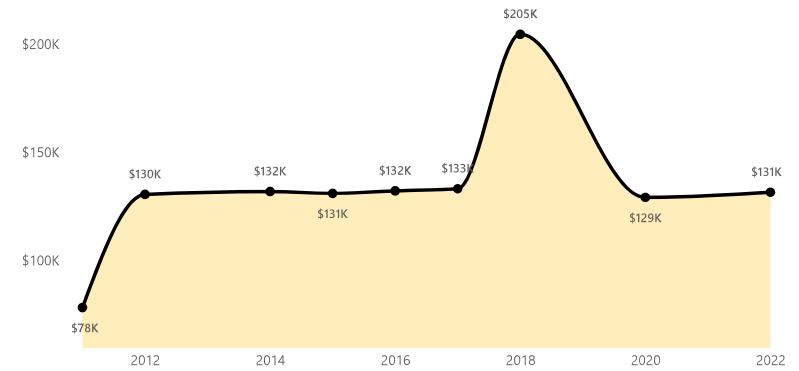


Fat by Outlet

Low Fat (Yellow), Regular (Green)



Outlet Establishment



Outlet Type

| Outlet Type | Total Sales | No. of items | Avg Sales | Avg Rating | Item Visibility |
|-------------------|-----------------------|--------------|-----------------|-------------|-----------------|
| Supermarket Type1 | \$787,549.89 | 5577 | \$141.21 | 3.92 | 338.65 |
| Grocery Store | \$151,939.15 | 1083 | \$140.29 | 3.93 | 113.57 |
| Supermarket Type3 | \$130,714.67 | 935 | \$139.80 | 3.91 | 54.80 |
| Supermarket Type2 | \$131,477.78 | 928 | \$141.68 | 3.93 | 56.62 |
| Total | \$1,201,681.49 | 8523 | \$140.99 | 3.92 | 563.64 |