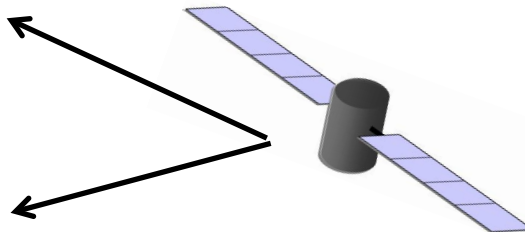
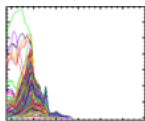


# Radiance



Atmospheric  
Correction

Water  
Pixels



Chl-a=?  
TSS=?  
CDOM=?

$R_{rs}$

CDOM

Chl-a=3  
TSS=4  
CDOM=7

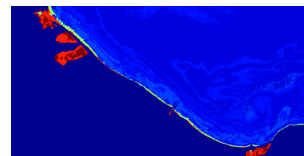


LUT

Chl-a

TSS

RMSE



CPAs  
Concentration  
Map