

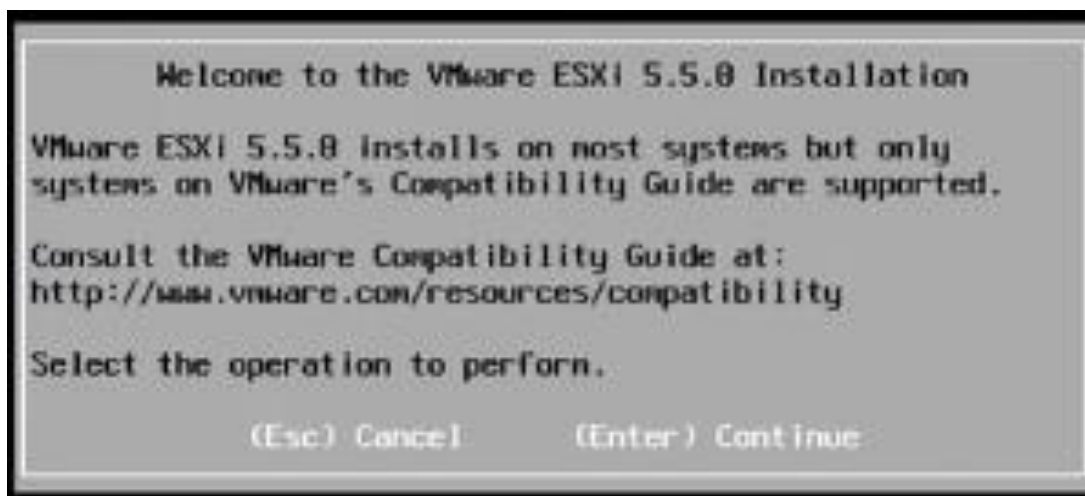
Assignment -2

Baremetal Virtual machine Installation - ESXi Server

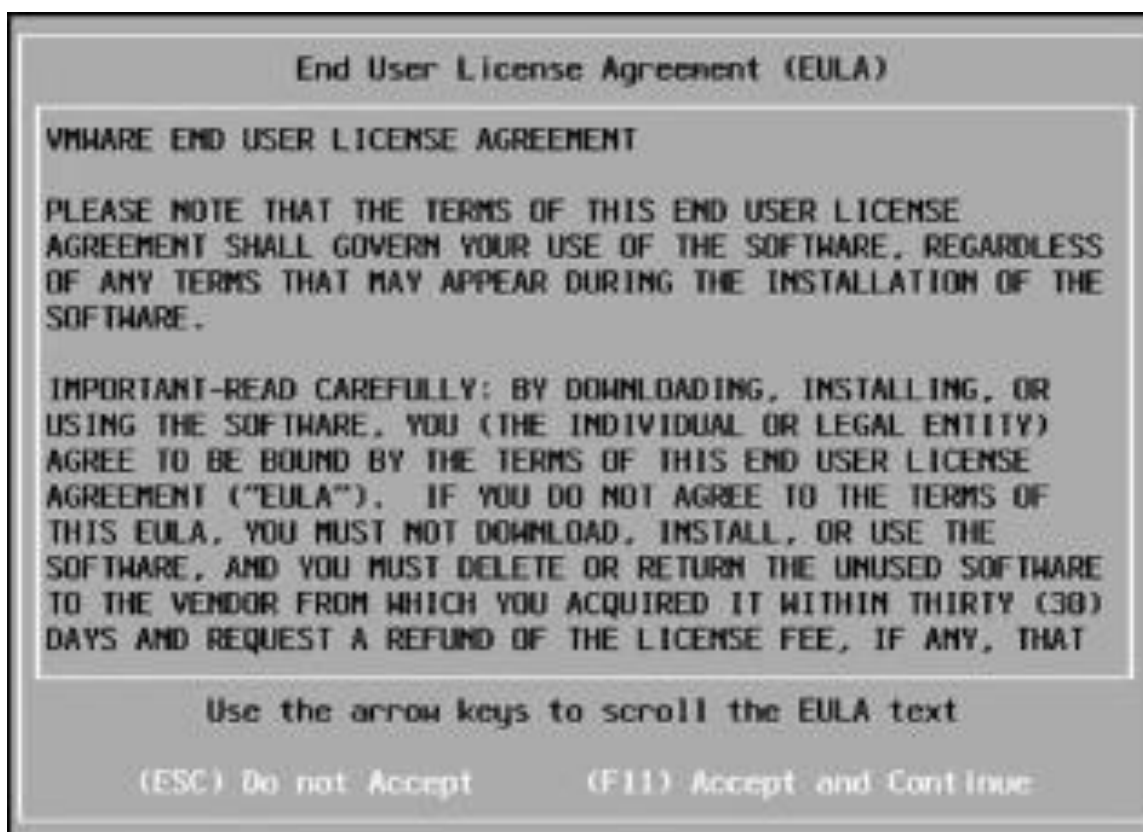
Boot the Esxi server



Press Enter to Continue



Read the User Agreement press F11 to continue



Choose the disk you want to Install



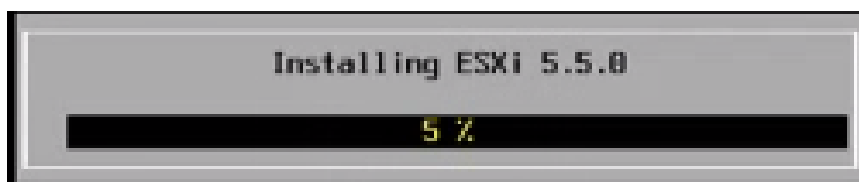
Select the keyboard type



Set up the password for root



Enter to start installation



Enter to Reboot



Press F2





You will get this site by Entering 192.168.1.234 and download the client application in the client host

VMware ESXi
Welcome

Getting Started

If you need to access this host remotely, use the following program to install vSphere Client software. After running the installer, start the client and log in to this host.

Please note that the traditional vSphere Client does not support features added to vSphere in the 5.1 and 5.5 releases. The traditional vSphere Client is intended for use if you need to connect directly to an ESXi host, are performing certain vSphere Update Manager operations, or are running vCenter Plug-ins that support only the vSphere Client such as vCenter Site Recovery Manager or vCenter Multi-Hypervisor Manager.

You can take advantage of the fullest range of functionality introduced or updated in this release by using the vSphere Web Client.

- [Download vSphere Client](#)

To streamline your IT operations with vSphere, use the following program to install vCenter. vCenter will help you consolidate and optimize workload distribution across ESX hosts, reduce new system deployment time from weeks to seconds, monitor your virtual computing environment around the clock, avoid service disruptions due to planned hardware maintenance or unexpected failure, centralize access control, and automate system administration tasks.

- [Download VMware vCenter](#)

For Administrators

vSphere Remote Command Line

The Remote Command Line allows you to use command line tools to manage vSphere from a client machine. These tools can be used in shell scripts to automate day-to-day operations.

- [Download the Virtual Appliance](#)
- [Download the Windows Installer \(exe\)](#)
- [Download the Linux Installer \(tar.gz\)](#)

Web-Based Datastore Browser

Use your web browser to find and download files (for example, virtual machine and virtual disk files).

- [Browse datastores in this host's inventory](#)

For Developers

vSphere Web Services SDK

Learn about our latest SDKs, Toolkits, and APIs for managing VMware ESX, ESXi, and VMware vCenter. Get sample code, reference documentation, participate in our Forum Discussions, and view our latest Sessions and Webinars.

- [Learn more about the Web Services SDK](#)

Enter the Credentials and Relevant IP Address to get remote connection to the ESXi host



Once you logged in you can start configure the server and install multiple servers

