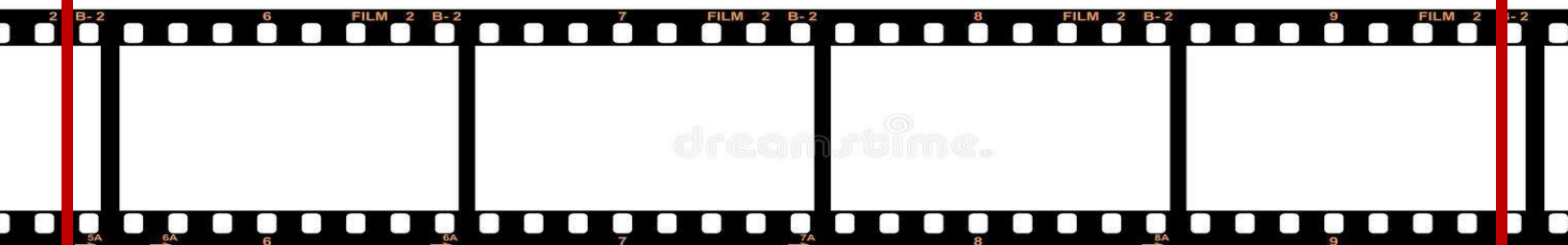




# Online

## Movie Ticket Booking System





## Student Information

S.no	Student Name	Enrolment Number
1.	Noor Kanwal	Student1287240
2.	Jawad Ali Rekani	Student1283352

**Batch : 2010F3**

**Faculty : Miss Samreen Rafique**

**Co\_ordinator : Miss Iqra Shamsi**





# User Guide

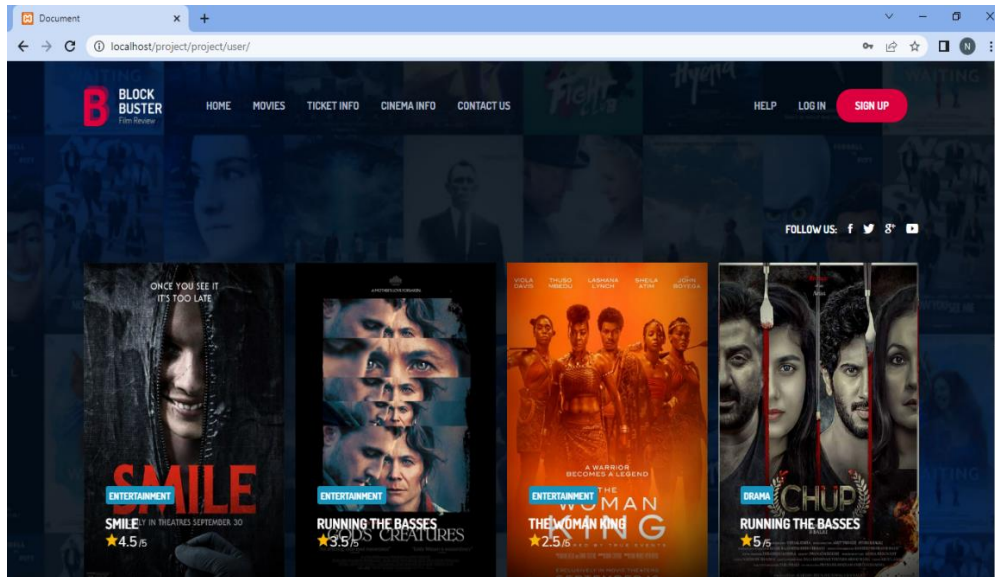
---

## SCREEN SHOTS




# Home Page

ON home Page you can access all movies details and watch trailers also.



## Ticket Information

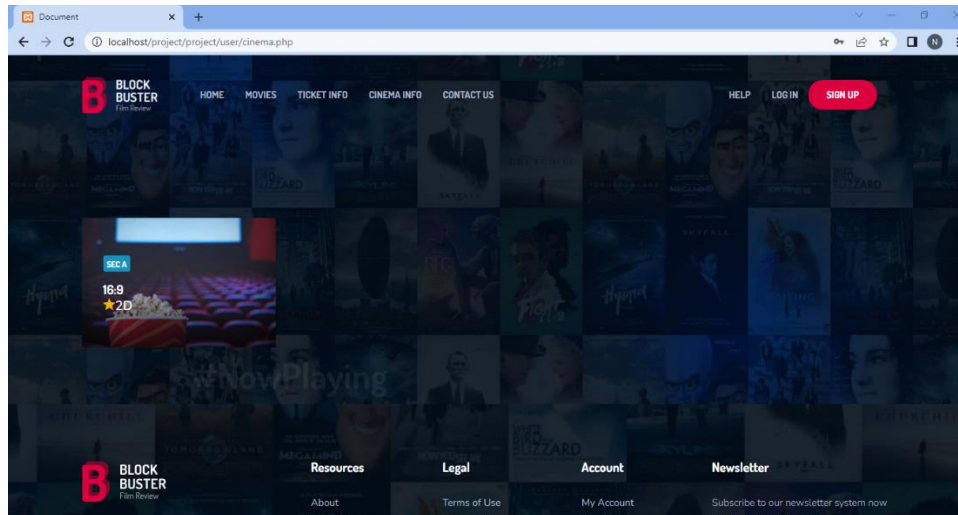
Here You get All information About tickets and their prices also.



Type	Price	Screen Type
Silver	300	2D
Platinum	800	3D
Platinum	1000	BOTH
Silver	800	2D
Gold	1000	3D
Silver	800	3D
Platinum	1000	3D
Silver	800	2D

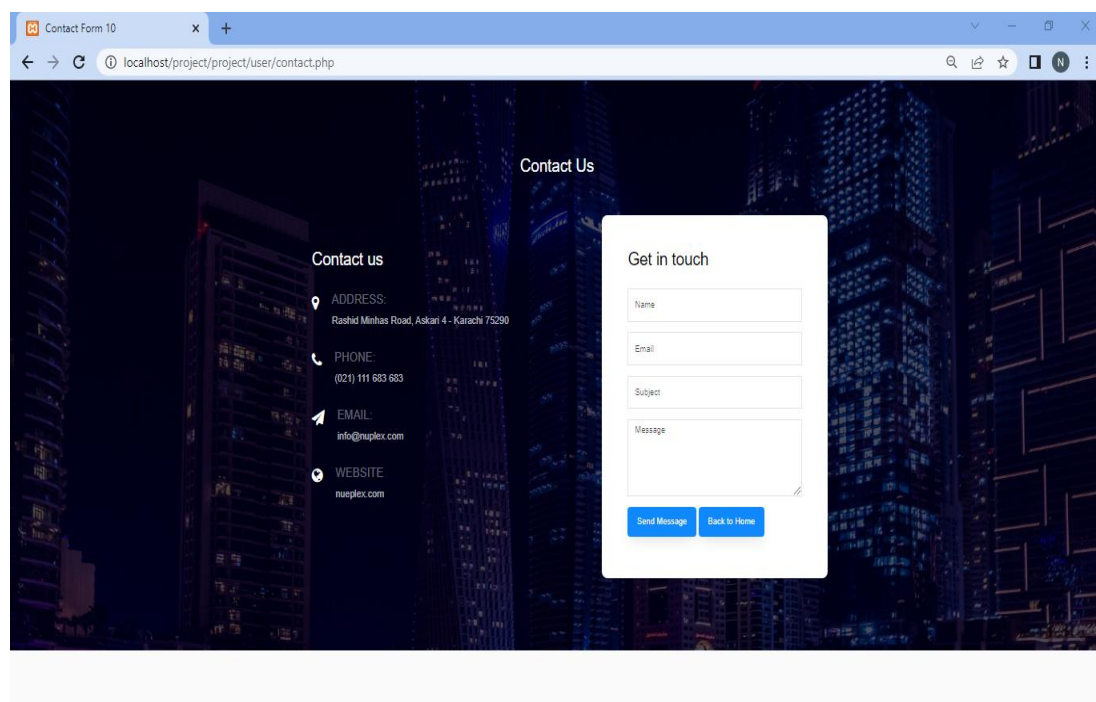
## Cinema Info

Here You get info about cinemas in theatres.



## Contact Us

Here You can contact with admin through form.



6

# Sign Up Form

Here you can register yourself as a user.



The screenshot shows a web browser window with the URL `localhost/project/project/user/cinema.php`. The page features a dark background with a movie poster for 'SEGA' on the left. A white modal form titled 'SIGN UP' is centered. It contains the following fields: 'USERNAME:' with the value 'Hugh Jackman', 'YOUR EMAIL:', 'PASSWORD:', and 'RE-TYPE PASSWORD:'. A red 'SIGN UP' button is at the bottom. The top navigation bar includes 'HOME', 'MOVIES', 'TICKET', 'HELP', 'LOG IN', and 'SIGN UP' (highlighted in red). The bottom of the page has a 'Newsletter' section with the text 'Subscribe to our newsletter system now'.

# Log In Form

Here can Login to website for further functionalities.

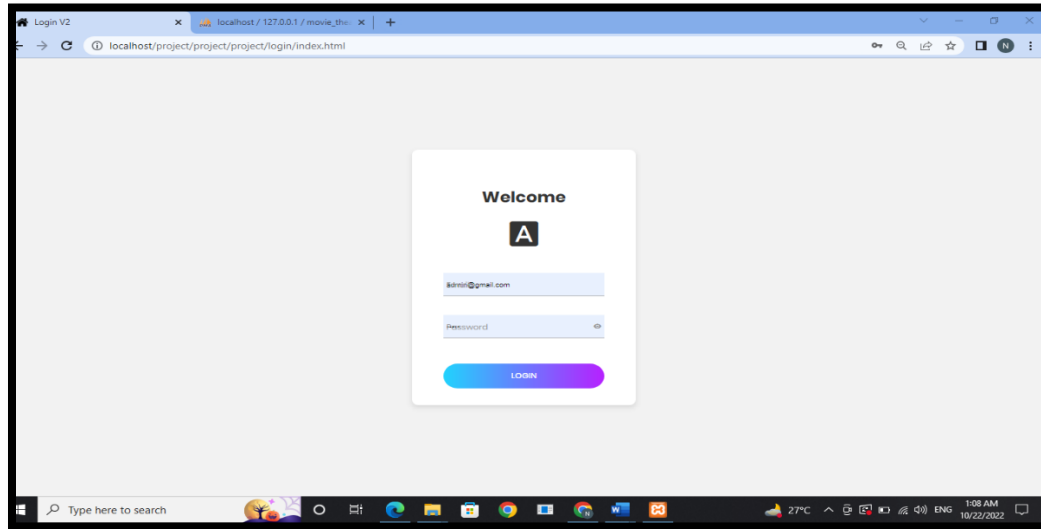
The screenshot shows the same web browser window as the Sign Up form. A white modal form titled 'LOGIN' is centered. It contains the following fields: 'USERNAME:' with the value 'Admin@gmail.Com', and 'PASSWORD:' with masked characters '.....'. Below the password field are checkboxes for 'Remember me' and a link for 'Forget password?'. A red 'LOGIN' button is at the bottom. Below the login button, it says 'Or via social' and provides buttons for 'f FACEBOOK' and 'TWITTER'. The top navigation bar and bottom 'Newsletter' section are identical to the Sign Up form screenshot.





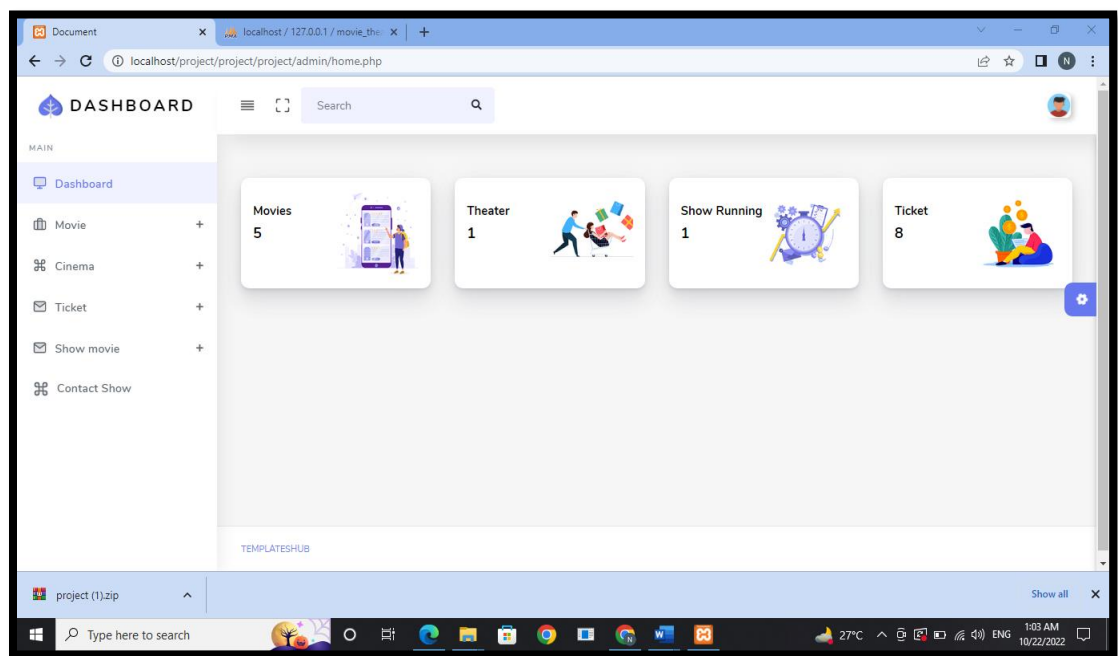
# Admin Login

Here you are login as admin.



# Admin Dashboard

Here screen of dashboard where admin can do his action



# Movie add

Here You can add new movies in the db.



Document localhost / 127.0.0.1 / movie\_the... x +

localhost/project/project/project/admin/Movie\_theater.php

**DASHBOARD** Search

MAIN

- Dashboard
- Movie +
- Cinema +
- Ticket +
- Show movie +
- Contact Show

Movie Name

Director

Writer

Producer

genre

Release Date

mm/dd/yyyy

image URL

Choose File No file chosen

Video URL

Choose File No file chosen

Rating

ADD MOVIE

# Movie Show

Here Is the Details of all Movies in Db.

Document localhost / 127.0.0.1 / movie\_the... x +

localhost/project/project/project/admin/movie\_datashow.php

**DASHBOARD** Search

MAIN

- Dashboard
- Movie +
- Cinema +
- Ticket +
- Show movie +
- Contact Show

Show 10 entries

Id	Name	Director	producer	Writer	Genre	Release Date	Video URL	Action
3	Pushpa: The Rise	Sukumar	Karthika Srinivas, Ruben	Karthika Srinivas, Ruben	drama	2022-10-12		Edit
4	Smile	Parker Finn	Marty Bowen	Marty Bowen	Entertainment	2022-10-19		Edit
5	Running the basses	Marty Roberts, Jimmy Womble	Robert C.	Marty Roberts, Jimmy Wombl	Entertainment	2028-08-23		Edit
6	The Woman King	Gina Prince-Bythewood	Maria Bello, Dale Butler	Daria Stevens, Maria Bello	Entertainment	2022-10-19		Edit
7	Running the basses	Parker Finn	Karthika Srinivas, Ruben	Marty Bowen	drama	2022-10-11		Edit

Showing 1 to 5 of 5 entries

Previous Next





# Cinema Add

Here Admin can Add new Cinema Details.



Document localhost / 127.0.0.1 / movie\_the... x +

localhost/project/project/project/admin/cinemaEdit.php?id=3

**DASHBOARD** Search

MAIN

- Dashboard
- Movie +
- Cinema +
- Ticket +
- Show movie +
- Contact Show

Cinema Name

Sec A

Capacity

55

Screen Type

2D

Screen Size

16:9

Update INFO

TEMPLATESHUB

# Cinema Show

Here Is details of Cinemas in DB.

Document localhost / 127.0.0.1 / movie\_the... x +

localhost/project/project/project/admin/cinema\_datashow.php

**DASHBOARD** Search

MAIN

- Dashboard
- Movie +
- Cinema +
- Ticket +
- Show movie +
- Contact Show

Show 10 entries

Search

Id	Name	Capacity	Cinema Type	Screen Size	Action
3	Sec A	55	2D	16:9	Edit

Showing 1 to 1 of 1 entries

Previous 1 Next

TEMPLATESHUB



## Add Tickets

Here You can Add new Type of tickets.

A screenshot of a web application interface for adding tickets. The browser address bar shows 'localhost/project/project/admin/ticket.php'. The page has a sidebar with a 'DASHBOARD' header and a search bar. The sidebar menu includes 'Dashboard', 'Movie', 'Cinema', 'Ticket', 'Show movie', and 'Contact Show'. The main content area contains a form with the following fields: 'Ticket Type' (a dropdown menu with 'Select Ticket Type'), 'Screen Type' (a dropdown menu with 'Select Screen Type'), and 'Price' (a text input field). Below these fields is a blue 'ADD INFO' button. The footer of the page says 'TEMPLATESHUB'.

## Add Shows

Here You add new shows of the Movies.

A screenshot of a web application interface for adding movie shows. The browser address bar shows 'localhost/project/project/admin/movie\_show.php'. The page has a sidebar with a 'DASHBOARD' header and a search bar. The sidebar menu includes 'Dashboard', 'Movie', 'Cinema', 'Ticket', 'Show movie', and 'Contact Show'. The main content area contains a form with the following fields: 'Movie name' (a dropdown menu with 'Pushpa: The Rise'), 'Theater Name' (a dropdown menu with 'Sec A'), 'Ticket Name' (a dropdown menu with 'Silver'), and 'Movie Time' (a time selection field). Below these fields is a blue 'ADD' button. The footer of the page says 'TEMPLATESHUB'.

# Show Contacts

Here is the contact details of the user.



The screenshot shows a web application dashboard with a sidebar menu on the left containing 'Dashboard', 'Movie', 'Cinema', 'Ticket', 'Show movie', and 'Contact Show'. The main content area displays a table with contact details. The table has columns for Id, Name, Email, Subject, and Message. There is an 'Edit' button next to the first row. Below the table is a 'TEMPLATESHAB' section.

Id	Name	Email	Subject	Message
1	Loyal Tech World	admin@gmail.com	Vhkk	ghjdgddgdtghgthfj

# Show Tickets

Here is the details of ticket types in DB.

The screenshot shows a web application dashboard with a sidebar menu on the left containing 'Dashboard', 'Movie', 'Cinema', 'Ticket', 'Show movie', and 'Contact Show'. The main content area displays a table with ticket details. The table has columns for Id, Ticket Type, Screen Type, Price, and Action. There is a search bar and a 'Show 10 entries' dropdown at the top. Below the table is a 'Showing 1 to 1 of 1 entries' message and a 'Previous 1 Next' pagination link.

Id	Ticket Type	Screen Type	Price	Action
1	Silver	200	2D	Edit
2	Platinum	800	3D	Edit
3	Platinum	1000	BOTH	Edit
4	Silver	800	2D	Edit
5	Gold	1000	3D	Edit
6	Silver	800	3D	Edit
7	Platinum	1000	3D	Edit
8	Silver	800	2D	Edit





## Login Details

**As Admin**

**Email :** [admin@gmail.com](mailto:admin@gmail.com)

**Password :** [12345](#)

**As User**

**Email :** [Jawad@Gmail.Com](mailto:Jawad@Gmail.Com)

**Password :** [123](#)

