

Sales Dashboard

Central

East

South

West

Sales

37.29K

Orders

646

Profit

1.75K

Ship Days

3.93

Sales by Category

Office Supplies

15K

Furniture

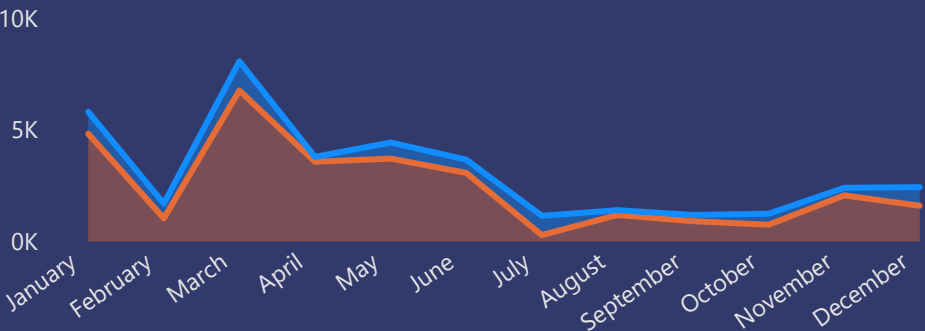
13K

Technology

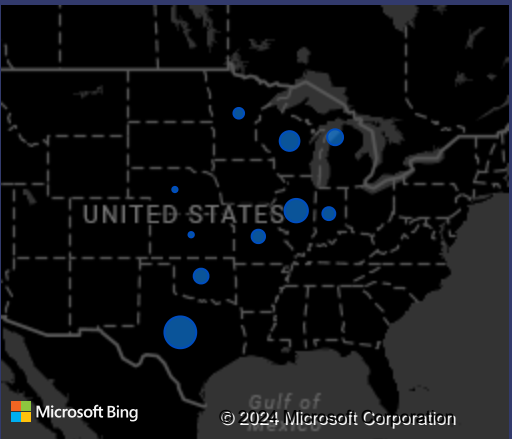
10K

Monthly Sales by YoY

Year 2019 2020



Profit and Sales by State



Sales by SubCategory

Phones

7.8K

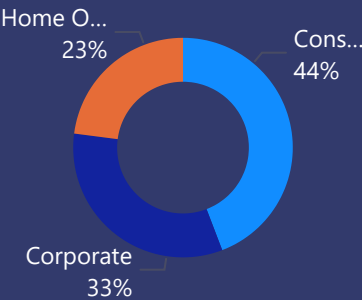
Chairs

5.3K

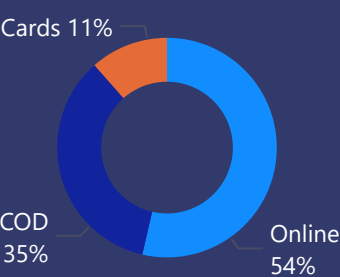
Supplies

4.2K

Sum of Sales by Segment

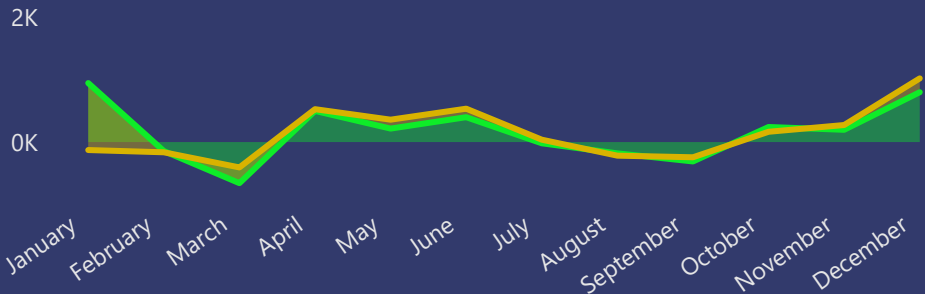


Sum of Sales by Payment Mode



Monthly Profit by YoY

Year 2019 2020



Sales by ShipMode

Standard ...

12K

Second C...

4K

First Class

2K

Same Day

0K