

Supper Store Sales Dashboard

Central

East

South

West

Sum of Sales

1.6M

Sum of Quantity

22K

Sum of Profit

175K

Average of AvgDelivery

4

Sum of Sales and Sum of Profit by State



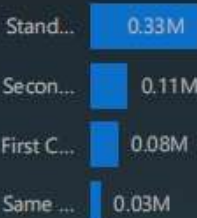
Sum of Sales by Segment



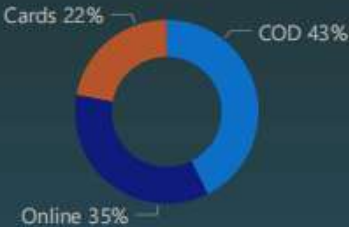
Monthly Sales By YOY



Sales by Ship Mode



Sum of Sales by Payment Mode



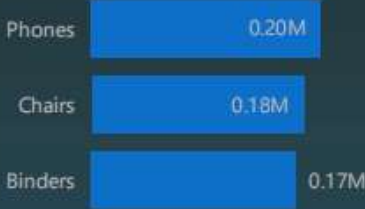
Monthly Profit By YOY



Sales by Category



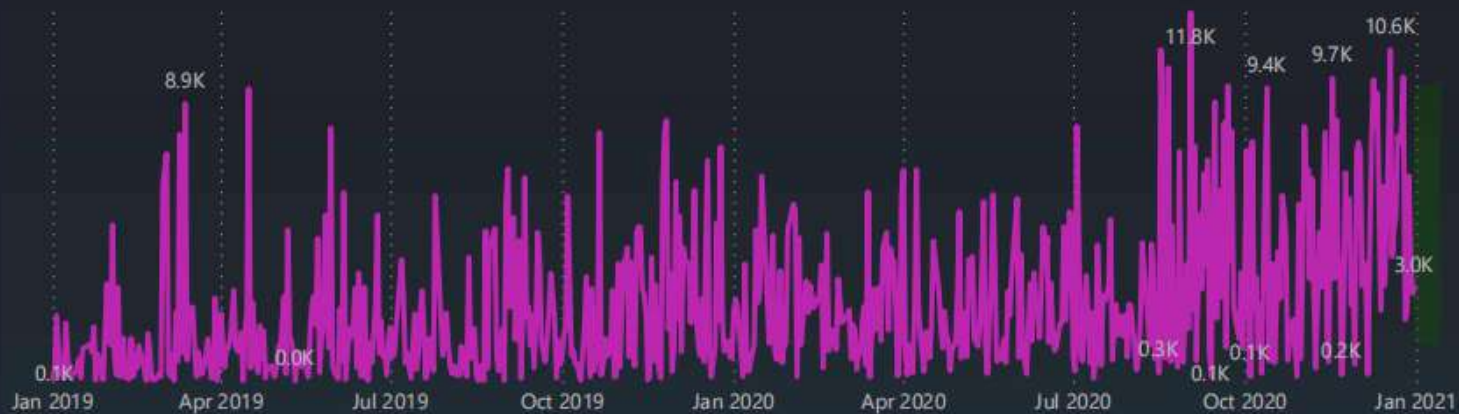
Sales by Sub-Category



Sales

Home

Sum of Sales by Order Date



Sales by Order Date Zoom Version



Sales by States

