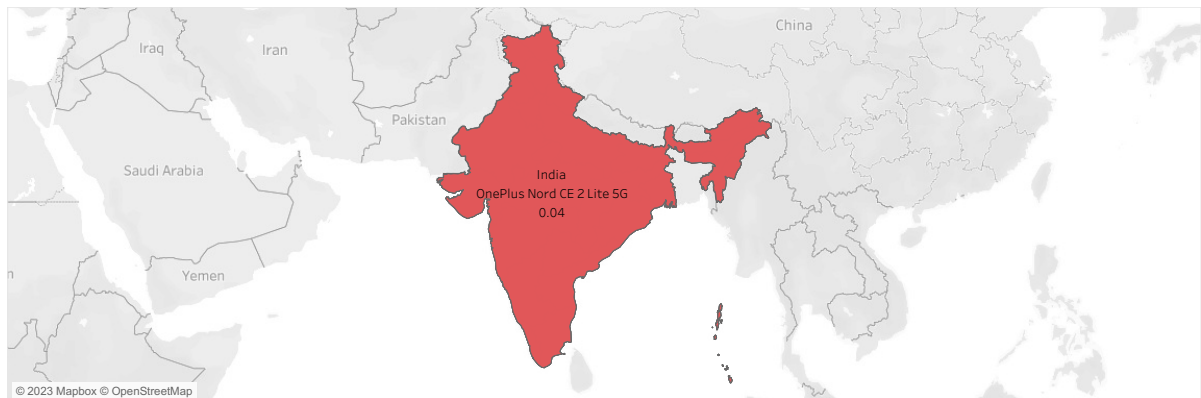


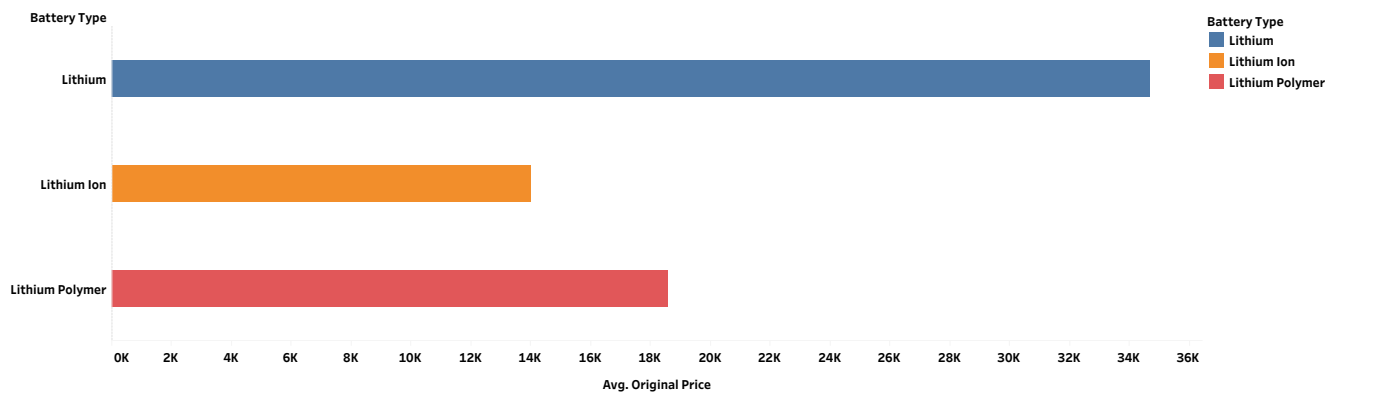
Story 1

iPhone has a 21% market share in the global smart phone industry as of 2023.Apple iphone 13 has a huge impact in India.Apple iphone 14 p..	The sale of iPhones with various battery type	The sale share of various model according to the particular year.	the dashb oard spe...
--	---	---	--------------------------



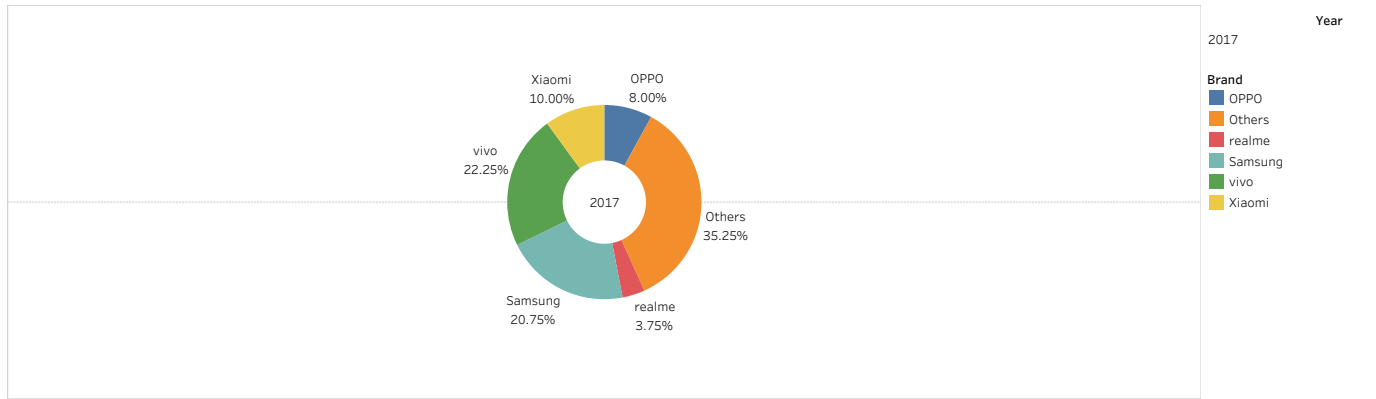
Story 1

iPhone has a 21% market share in the global smart phone industry as of 2023.Apple iphone 13 has a huge impact in India.Apple iphone 14 p...	The sale of iPhones with various battery type	The sale share of various model according to the particular year.	the dashb oard spe...
---	---	---	--------------------------



Story 1

iPhone..	The sale of iPhones with various battery type	The sale share of various model according to the particular year.	the dashboard specify that the impact of Apple iPhone through the KPI,Model share ,Model specifications. the annual revenue specifies t..	This slid..
----------	---	---	---	-------------



Story 1

The sale of iPhones ..	The sale share of various model according to the particular year.	the dashboard specify that the impact of Apple iPhone through the KPI,Model share ,Model specifications. the annual revenue specifies t..	This slide shows that the comparision of apple with other models over the world.
------------------------	---	---	--

### KPI

Brand	Discount Percentage	Mrp	Sale Price	Number Of Reviews
Apple	617	5,459,600	4,964,581	115,424

### KPI 2

Active Users (mm)	Revenue Generated	Units sold (mm)
25.00	13.00	20.70

### Model specification

Model	Processor	Front Came..	Rear Camera	Colour	
APPLE IPHONE ..	A Bionic Chip with Next G..	12MP	12MP + 12MP	Blue	59,900
APPLE IPHONE ..	A Bionic Chip with Next G..	12MP	12MP + 12MP	Blue	74,900
APPLE IPHONE ..	A Bionic Chip	12MP	12MP + 12MP	Blue	149,800
APPLE IPHONE ..	A Bionic Chip, Core	12MP	12MP + 12MP	Blue	189,800
APPLE IPHONE ..	A Bionic Chip, Core	12MP	12MP + 12MP	Blue	99,900

### Model share

### Annual revenue

Year	Avg. Rev. (Bn)
2006	0
2007	0
2008	0
2009	65.0
2010	0
2011	0
2012	156.3
2013	0
2014	0
2015	0
2016	233.6
2017	0
2018	0
2019	265.5
2020	0
2021	0
2022	365.8

Colour for .. Multi..

Brand for .. APPLE

Year for KPI 2009

Story 1

The sale of iPhones ...	The sale share of various model according to the particular year.	the dashboard specify that the impact of Apple iPhone through the KPI,Model share ,Model specifications. the annual revenue specifies t...	This slide shows that the comparision of apple with other models over the world.
-------------------------	---	--	--

