

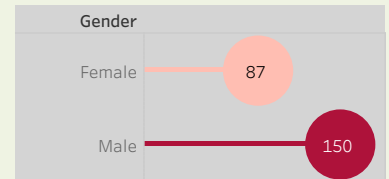
HR ANALYTICS DASHBOARD

KPI

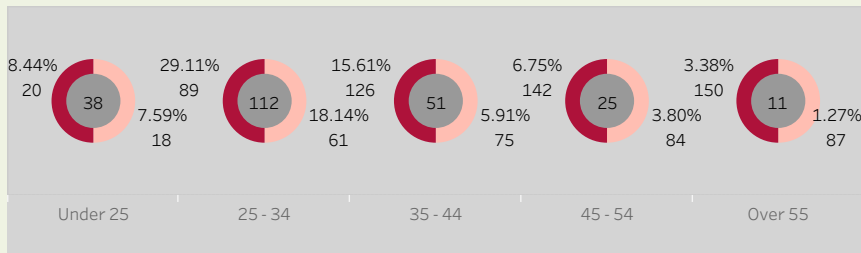
Employee Cou..	Attrition Count	Attrition Rate	Active employ..	Avg. Age
1,470	237	16.12%	1,233	37

Education
All

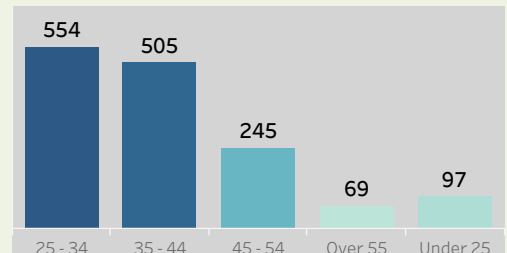
ATTRITION BY GENDER



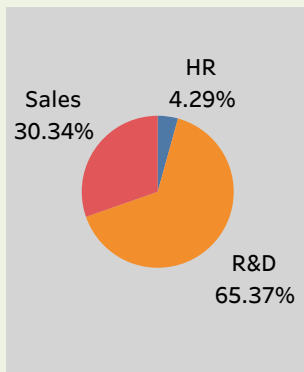
Attrition Rate by gender for different age group



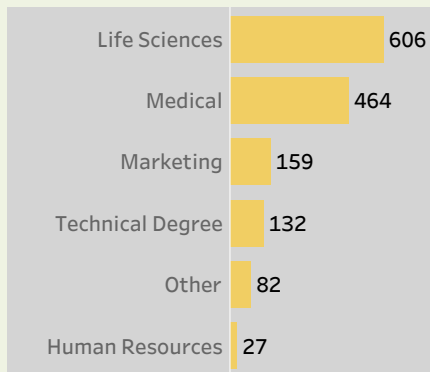
No of Employees by Age group



Department Wise Attrition



Education Field Wise Attrition



Job Satisfaction Rating

Job Role	Education					
	Associ..	Bachel..	Docto..	High S..	Maste..	Grand ..
Healthca..	21	48	3	15	44	131
Human R..	12	22	3	5	10	52
Laborato..	57	104	5	35	58	259
Manager	19	40	5	9	29	102
Manufac..	33	54	5	15	38	145
Research..	13	30	7	7	23	80
Research..	46	122	8	37	79	292
Sales Ex..	66	120	12	27	101	326
Sales Re..	15	32		20	16	83
Grand To..	282	572	48	170	398	1,470