


# Credit Card Transaction Report

Revenue  
55M

Trans Amo...  
45M

Total Inter...  
8M

Trans Count  
656K



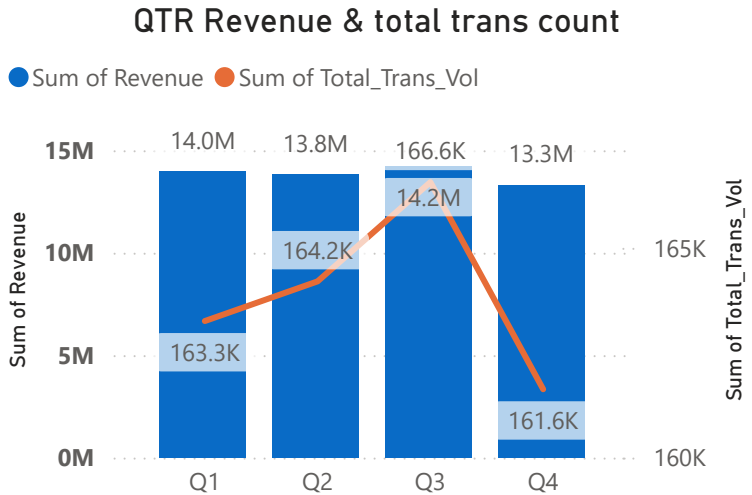
Week\_Start\_Date  
All

F M

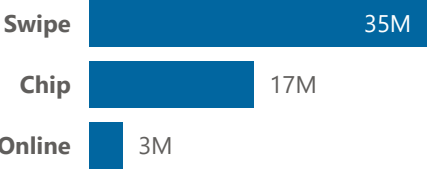
Silver Blue Gold Platinum

Med Low High

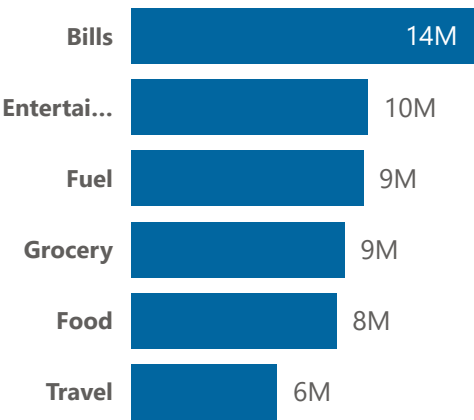
Card_Category	Sum of Revenue	Sum of Total_Trans_Amt	Sum of Interest_Earned
Blue	46139398	36957875	6495888
Gold	2454072	2024078	373784
Platinum	1135608	953314	161629
Silver	5586332	4586746	812081
Total	55315410	44522013	7843382



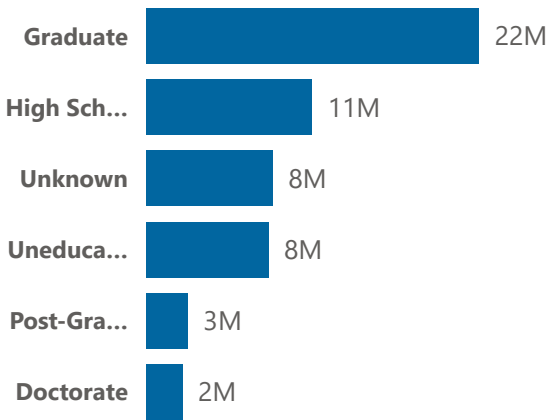
## Revenue by Use Chip



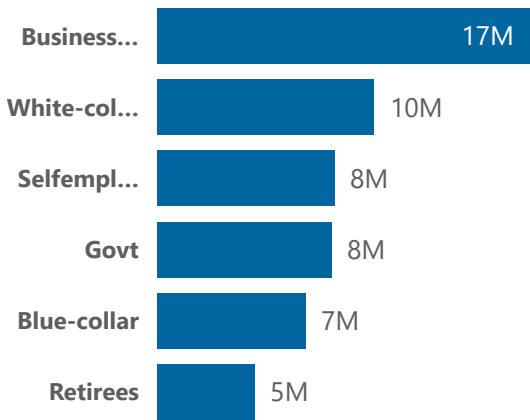
## Revenue by Expenditure type



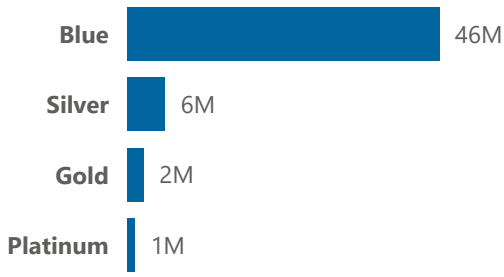
## Revenue by Education



## Revenue by Customer Job



## Revenue by Acq. Card



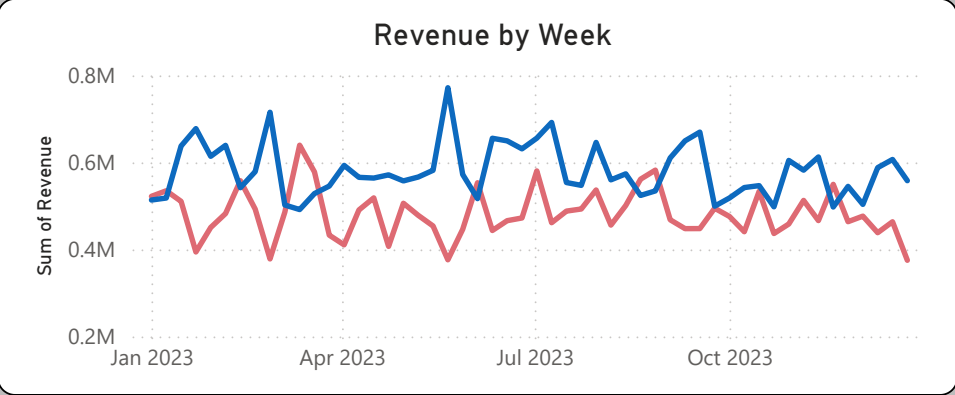
# Credit Card Costumer Report

Revenue  
55M

Trans Amt.  
45M

Income  
576M

CSS  
3.19



Q4

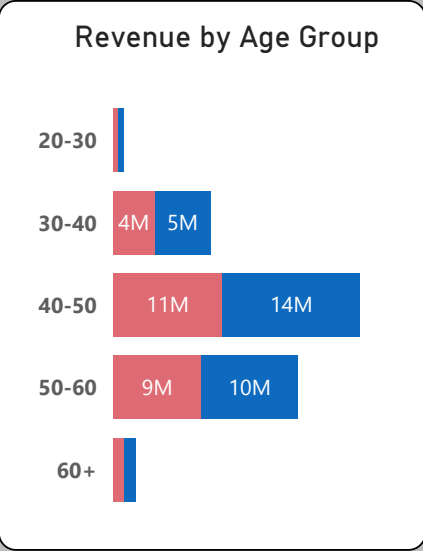
Q3

Q2

Q1

Week\_Start\_Date

All



M

F

30M

25M

Swipe

Online

Chip

Silver

Blue

Gold

Platinum

Customer_Job	Sum of Revenue	Sum of Interest_Earned	Sum of Income
Businessman	17387832	2539390	186959919
White-collar	10114656	1441074	103930055
Govt	8111701	1160016	88773989
Selfemployed	8261758	1119742	75313288
Blue-collar	6904279	952801	72262158
Retirees	4535184	630359	48675030
Total	55315410	7843382	575914439

