

Sales Data Analysis
(created by Jayanta Roy)
www.linkedin.com/in/iavanta-rov-25th1979



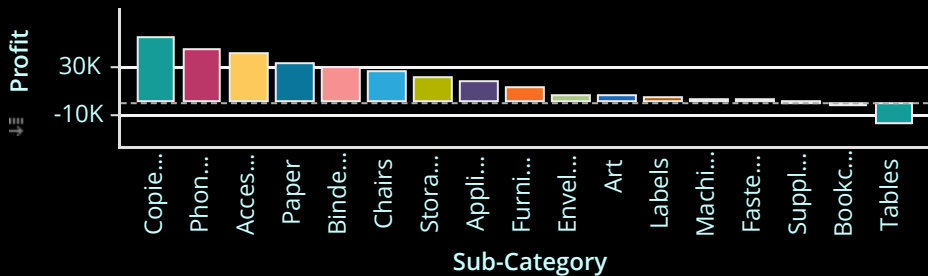
Profit
286,411.12

Count (Return...
296

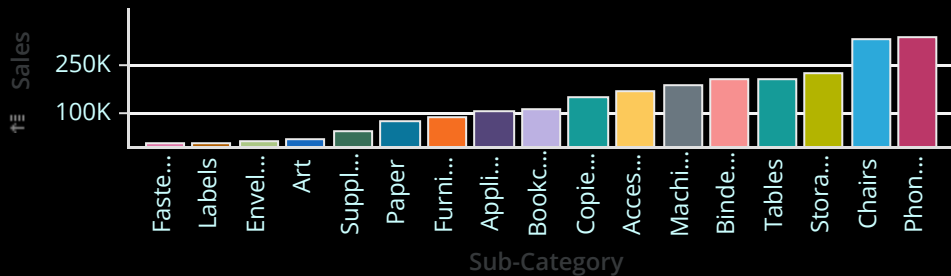
Sales
2,297,230

Quantity
37,878

Best Subcategory by Profit



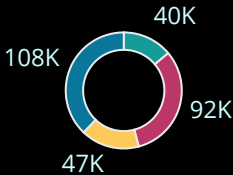
Best Subcategory by Sales



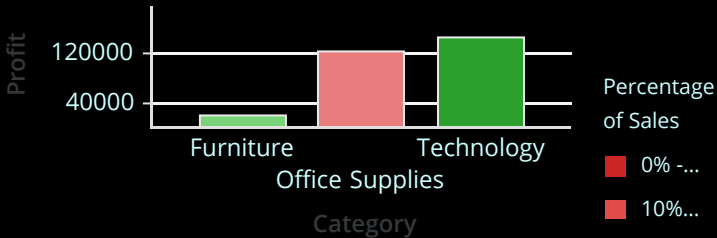
Profit by City



Profit by Region



Sales / Profit by Category



Sales Details

Region	City	Profit	Sales
Central	Total	39706.3624999999	501,2
	Aberdeen	6.63	
	Abilene	-3.7584	
	Allen	-39.8775	2