



Avg. Age
29.5

Total Survived
342

Avg. Fare
\$ 33.28

Count Sex
1.31k

Count Pclass
1.31k

Total Embarked
1.95k

Parch


Fare

Pclass

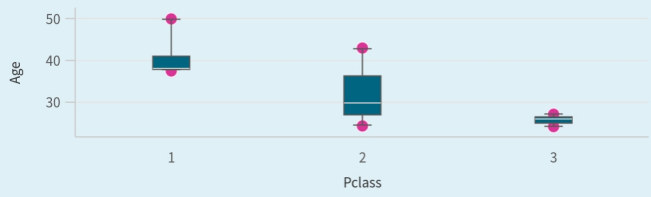
Sex

Passengerid


Total number of Passengers of Each Class




Age distribution of passenger class



Embarked Distribution




Total Survived or Not



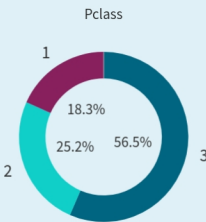
Number of Male and Female Survived each Class

Pclass	Q	Survived	Q	Sex	Q	Embarked
1		0		0		161
1		0		1		47
1		1		0		56
1		1		1		93
2		0		0		273
2		0		1		64

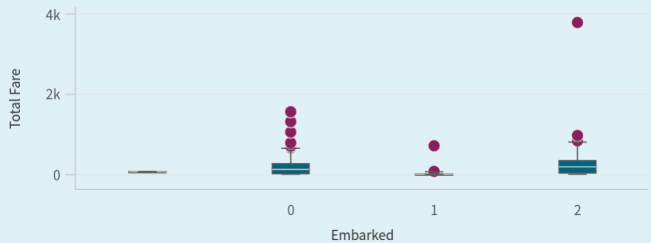
Which Passenger class is most Survived



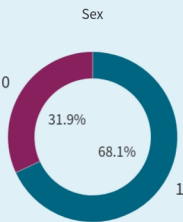
Which Class has the most Passengers



Fare distribution of Embarked



Total Survived Rate by Male & Female



Survival Rate According to Class

Pclass 1 3 2

