



SALES DASHBOARD

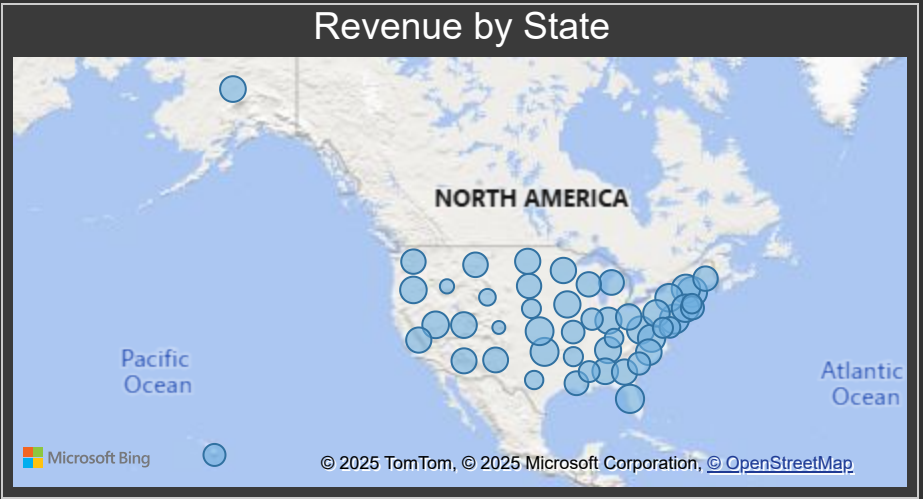
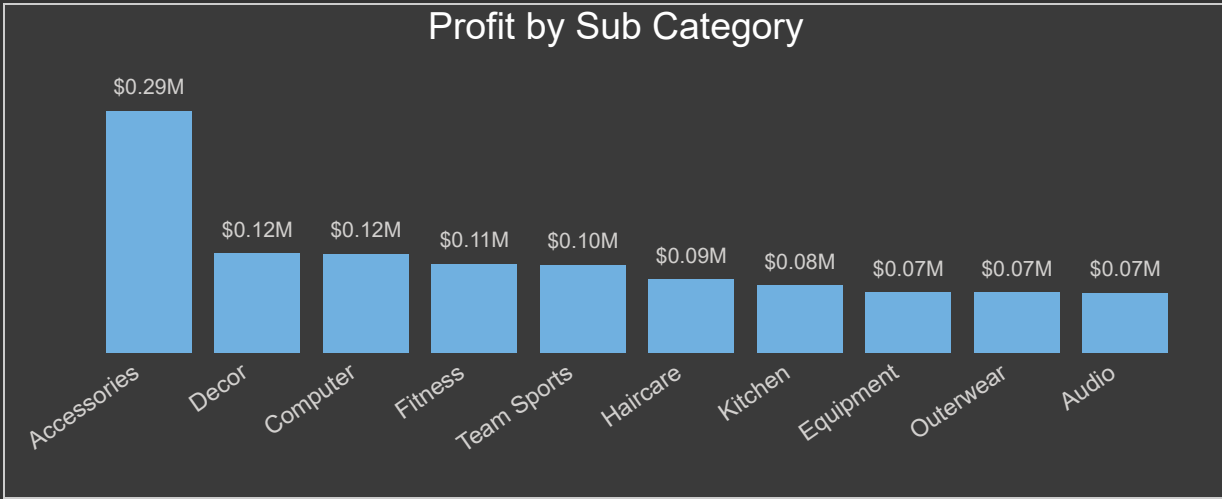
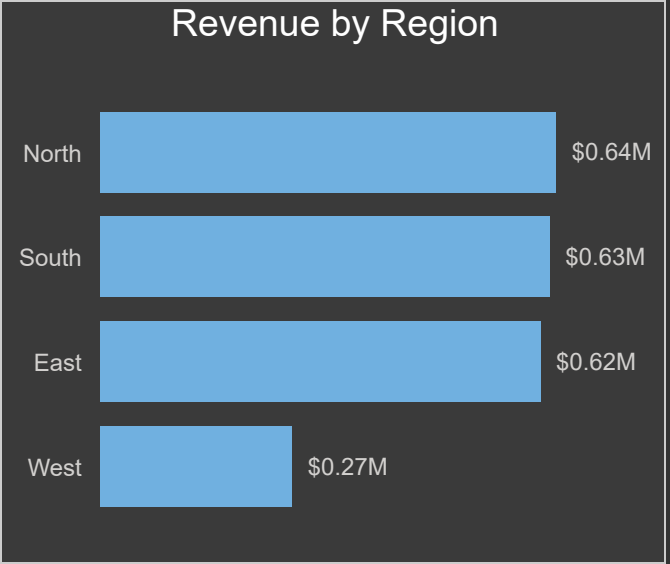
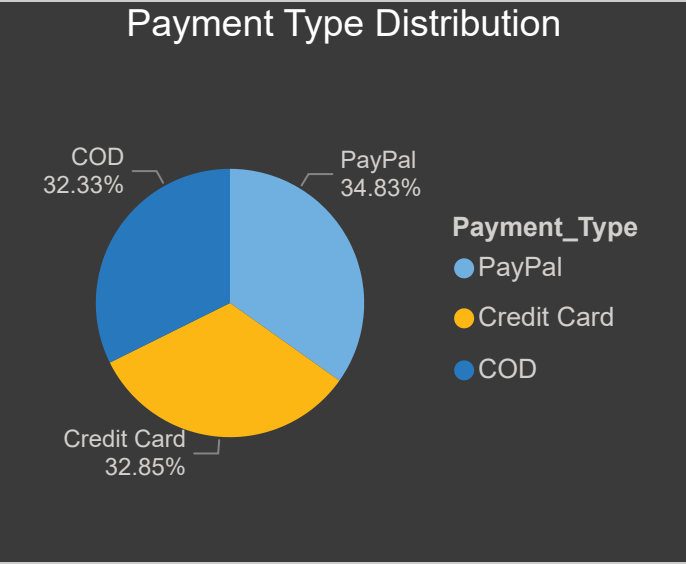
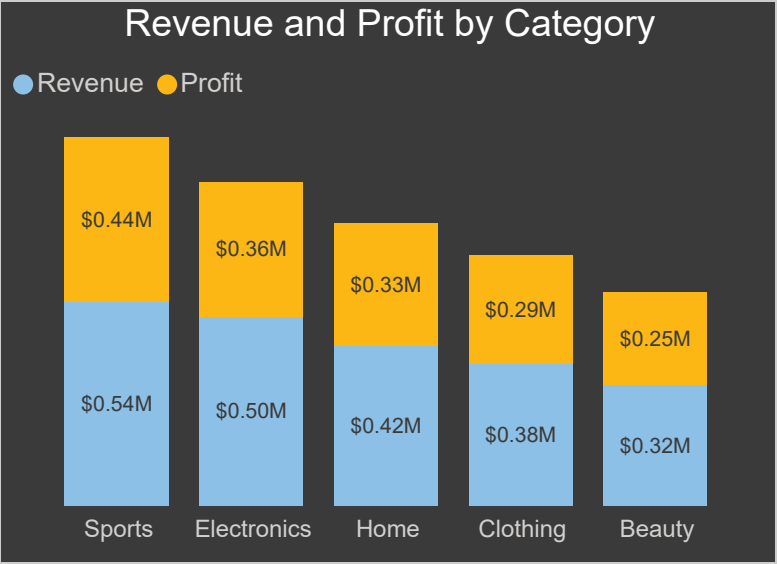
Category ▾

- ☐ Beauty
- ☐ Clothing
- ☐ Electronics
- ☐ Home
- ☐ Sports

Sub Cat... ▾

- ☐ Accessories
- ☐ Appliances
- ☐ Audio
- ☐ Bottoms
- ☐ Computer
- ☐ Decor
- ☐ Equipment
- ☐ Fitness
- ☐ Footwear
- ☐ Fragrance
- ☐ Furniture
- ☐ Grooming
- ☐ Haircare
- ☐ Kitchen

500 Customer Count	\$2.2M Total Revenue	\$1.66M Total profit	\$25.4K Total Cost	\$829.2 Average Profit	4955 Total Quantity Sold	27K Total Stock
-----------------------	-------------------------	-------------------------	-----------------------	---------------------------	-----------------------------	--------------------



Product Name

4K Home Proj...

Adjustable Du...

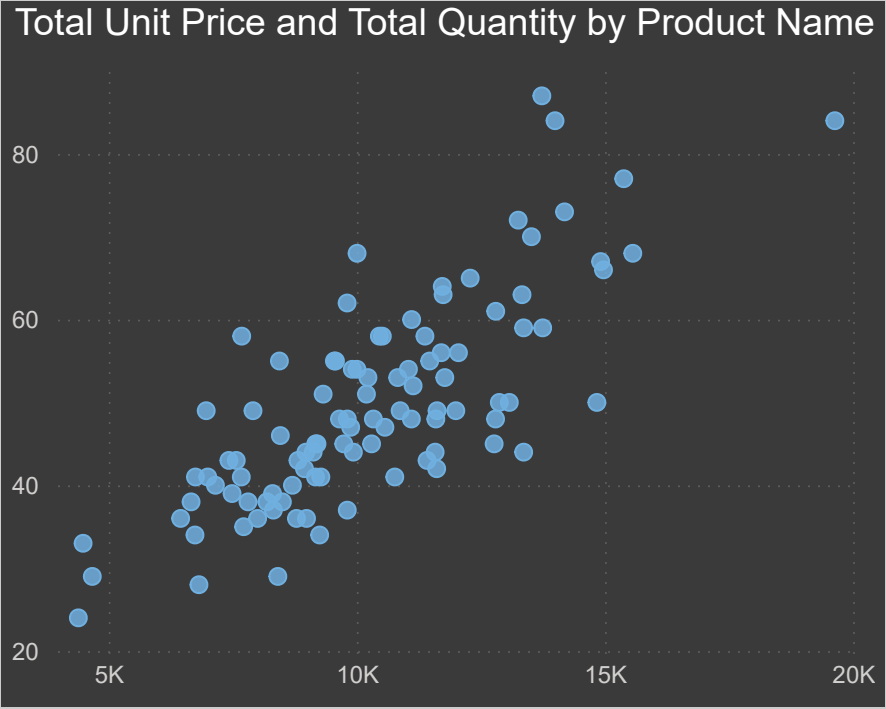
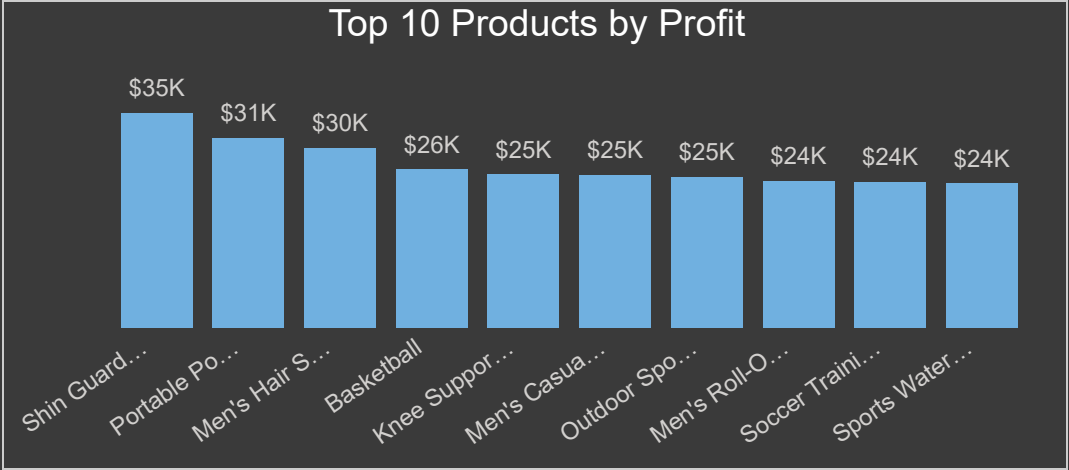
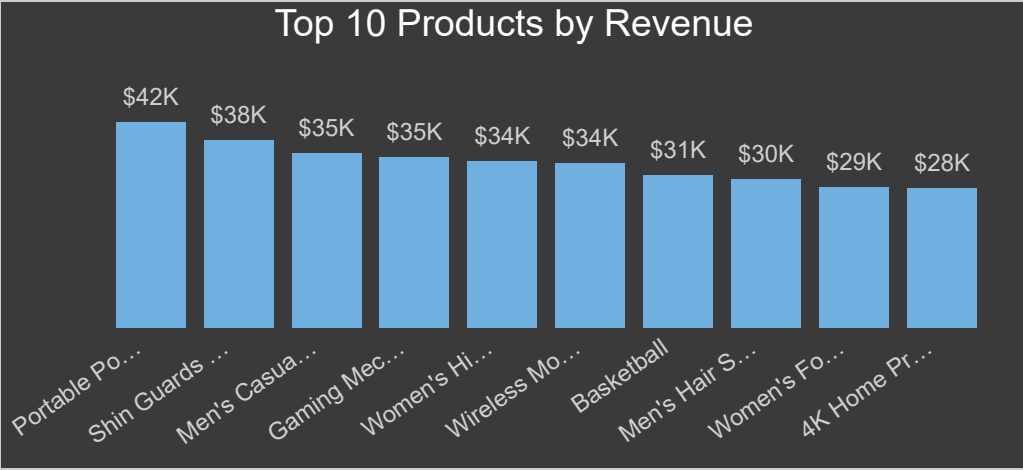
Adjustable Du...

Adjustable Ju...

Badminton R...

Basketball

Beard Groomi...

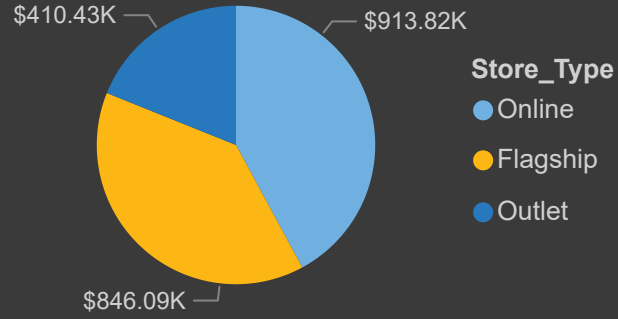


Stock by Product												
Women's ... 496	Decorativ... 469	Men's R... 452	Brother L... 416	Noise-C... 378	Women... 352	Adj... 316	Cer... 308	Mo... 305	4K ... 301	Por... 301	Pro... 300	Me... 296
Women's ... 487	Tennis Ba... 465	Luxury P... 444	Essential ... 400	Yoga Ex... 369	Herbal ... 350	Baske... 316	B... 308	B... 305	H... 301	Vi... 301	S... 300	L... 296
USB-C La... 485	Hair Stre... 460	Decorati... 439	Men's Ha... 399	Soccer ... 367	Women ... 343	Fitness... 316	260	256	246	244	232	224
Womens ... 485	Organic ... 458	Carbon ... 432	Sports W... 394	Gaming ... 361	Foldabl... 340	Fabric... 316	LED... 260	Woo... 256	246	244	232	224
Smart LE... 476	Face Fou... 457	Makeup ... 431	Smart Ho... 389	Men's F... 360	Bedroo... 340	Wom... 316	Men'... 260	Micr... 256	179	1...	1...	...
Cricket Bat 471	USB-C F... 453	Adjustab... 423	Hair Rep... 389	Shin Gu... 360	Adjusta... 340	Men's... 316	Vita... 260	Prem... 256	Wo... 179	1...	1...	...
			Decorativ... 389	Badmint... 360	Wireles... 340	USB ... 316	Wire... 260	Sport... 256	Wir... 179	C... 1...
							Wo... 260	Men'... 256	Sp... 179	Ki... 1...
								Wom... 256	Wo... 179

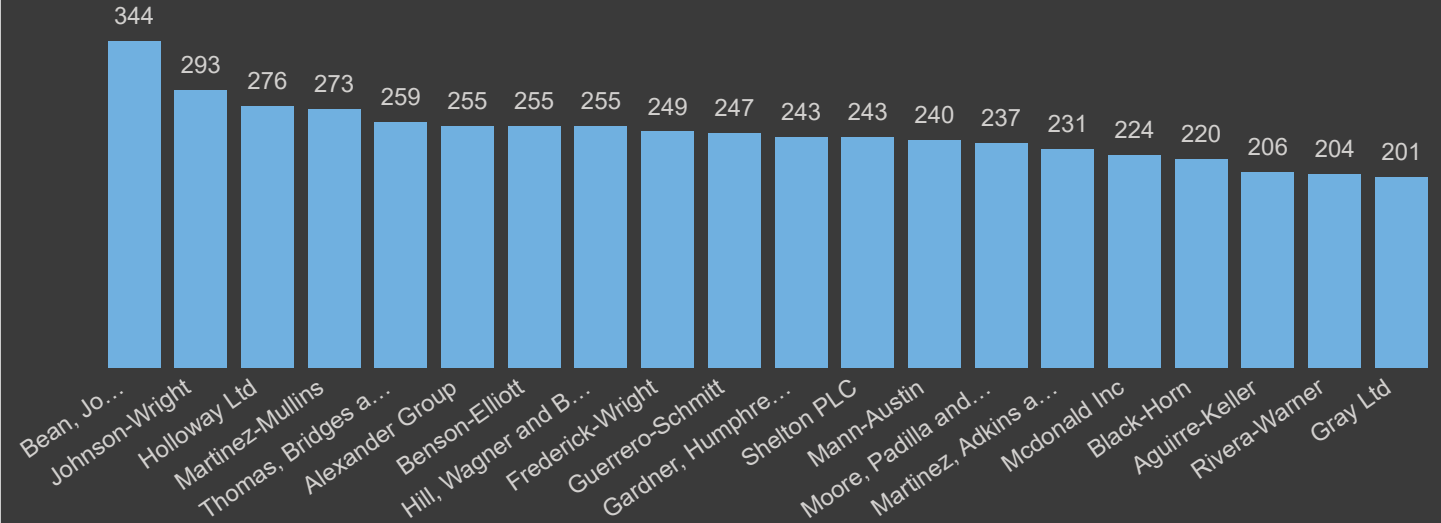
Store_Name ▾

- ☐ Aguirre-Keller
- ☐ Alexander Gr...
- ☐ Bean, Jones ...
- ☐ Benson-Elliott
- ☐ Black-Horn
- ☐ Frederick-Wri...
- ☐ Gardner, Hu...
- ☐ Gray Ltd
- ☐ Guerrero-Sc...
- ☐ Hill, Wagner ...
- ☐ Holloway Ltd
- ☐ Johnson-Wright
- ☐ Mann-Austin
- ☐ Martinez, Ad...
- ☐ Martinez-Mul...
- ☐ Mcdonald Inc
- ☐ Moore, Padill...
- ☐ Rivera-Warner
- ☐ Shelton PLC
- ☐ Thomas, Brid...

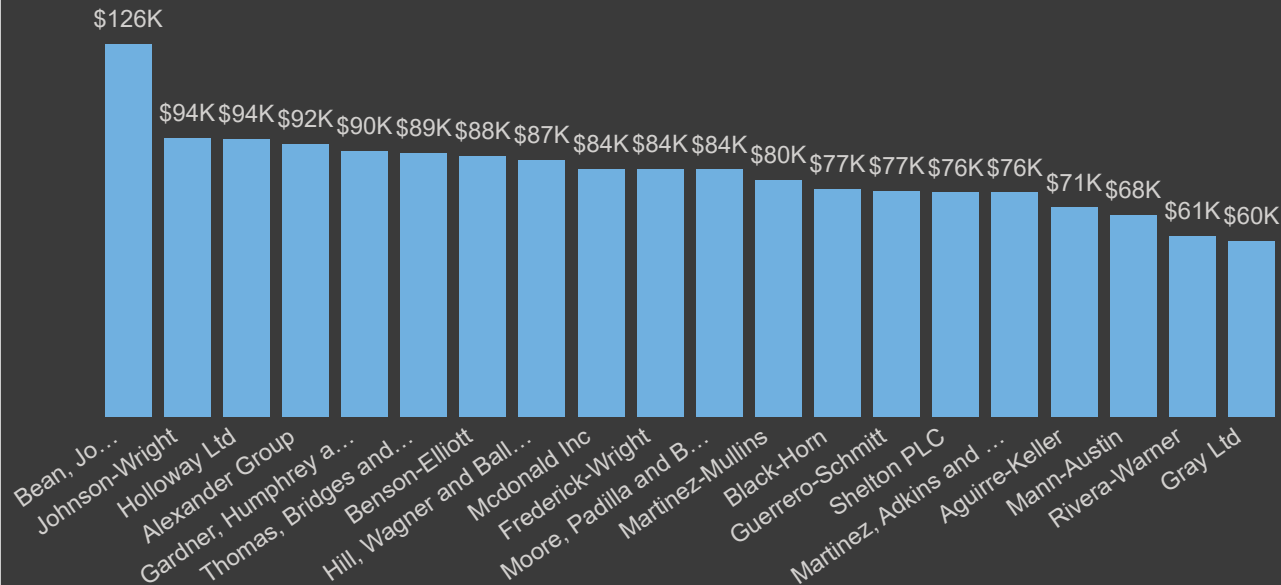
Revenue by Store Type



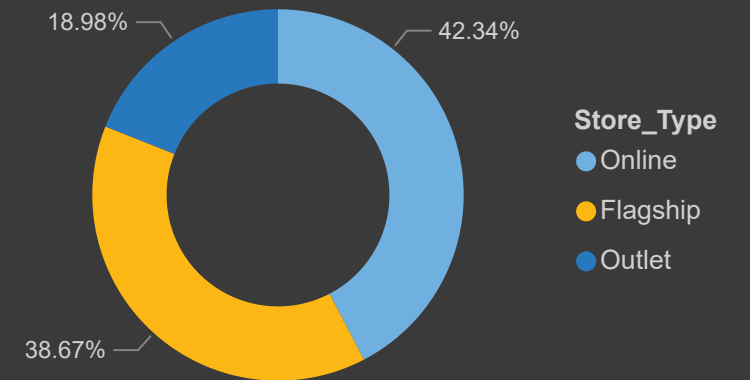
Store-wise Quantity Sold



Profit by Store



Profit by Store Type

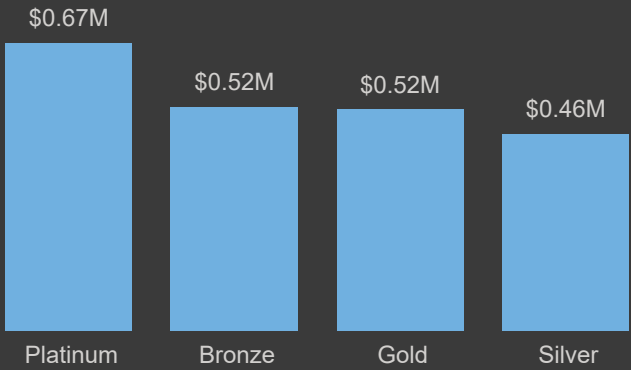




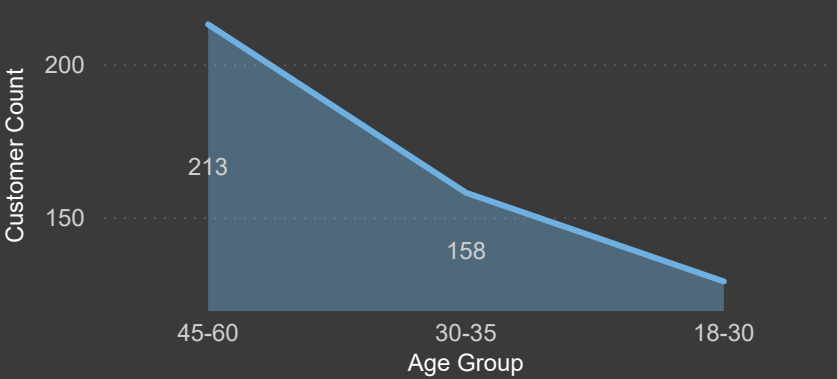
Profit by Region & City

Region	Total profit
East	4,71,127.74
East Davidville	86,947.72
East Stevechester	76,516.98
Johnsonville	90,064.69
Port Josephberg	88,207.16
Vasquezborough	68,219.51
Washingtonfurt	61,171.69
North	4,89,014.69
Bensonhaven	94,026.93
Danielmouth	75,861.92
East Jenniferstad	75,881.63
Hoodberg	94,305.05
New Michaelchester	59,568.56
Sabrinatown	89,370.61
South	4,87,562.61
Christopherland	83,899.22
East Johnstad	83,664.29
Lake Michael	70,787.04
North Nancyview	76,917.97
Port Sharon	92,330.21
Williamsfurt	79,963.88
West	2,09,937.89
New Jimmymouth	83,864.03
Thompsonborough	1,26,073.85
Total	16,57,642.93

Revenue by Loyalty Level



Customer Count by Age Group



Region x Category x Sub Category

