



















Raj Crypto_Currency_Dashboard-Home Page								
Nav Bar								
Brand Icon	Brand-Name		Home	Table	all-coin-analysis	News		
Nav Bar End								
Last Updated : Local Time								
Crypto Currency Most Updated Price Bootstrap Grid								
Bitcoin			Ethereum		Ethereum			
EOS			Litecoin		XRP			
LINK			BNB		TRX			
ETC			OKB		XMR			
Today's Market Summary Table								

COIN ID	ICON	Current Price	24H High	24H Low	Market Cap	% CHANGE In 24H	Supply	7-Day's Chart \$
BTC		\$ 8731.25	\$ 9.08K	\$ 8.62K	\$ 157.52B	-3.28%	\$ 18.04M	
ETH		\$ 186.13	\$ 190.40	\$ 184.99	\$ 20.20B	-2.19%	\$ 108.51M	

XRP		\$ 0.2734	\$ 0.28	\$ 0.27	\$ 27.34B	-2.84%	\$ 99.99B	
EOS		\$ 3.462	\$ 3.61	\$ 3.42	\$ 3.53B	-3.81%	\$ 1.02B	
BCH		\$ 288.92	\$ 297.05	\$ 281.80	\$ 5.23B	-1.81%	\$ 18.11M	
LINK		\$ 2.713	\$ 2.77	\$ 2.67	\$ 2.71B	-1.88%	\$ 1.00B	
BNB		\$ 20.1168	\$ 20.22	\$ 19.66	\$ 3.13B	2.17%	\$ 155.54M	
TRX		\$ 0.019003873	\$ 0.02	\$ 0.02	\$ 1.27B	-0.10%	\$ 66.75B	
LTC		\$ 62.04	\$ 64.35	\$ 60.53	\$ 3.91B	-3.83%	\$ 63.04M	
ETC		\$ 4.915	\$ 5.07	\$ 4.83	\$ 565.21M	-3.11%	\$ 115.00M	
OKB		\$ 3.229689375	\$ 3.23	\$ 3.23	\$ 0.00	6.14%	\$ 0.00	
Crypto Latest News								
Image				News Descriptions				
footer								
Social Icons								

Copy Right								
End								