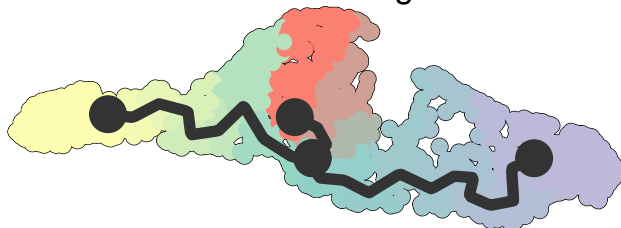
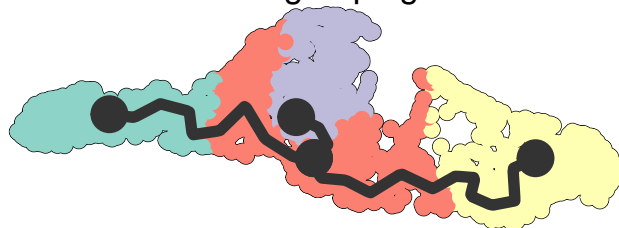


Cell ordering

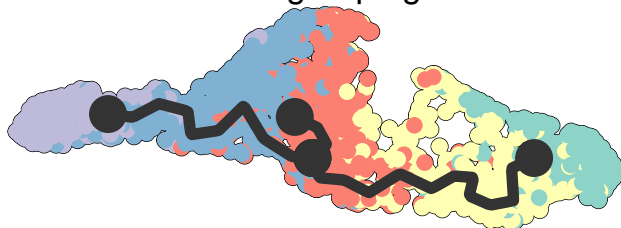


Cell grouping



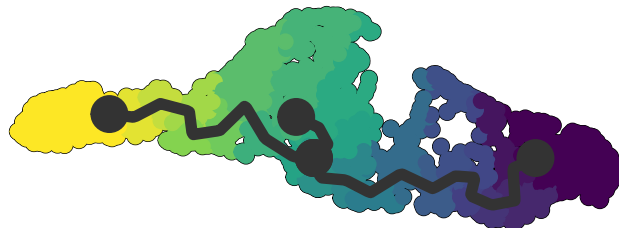
grouping    ● Y\_12    ● Y\_19    ● Y\_11    ● Y\_2

True grouping



grouping    ● 2    ● 3    ● 0    ● 4    ● 1

Pseudotime



pseudotime

A horizontal color scale bar for pseudotime, ranging from 0 (dark purple) to 16 (yellow). The bar is divided into segments with numerical labels: 0, 4, 8, 12, 16.