

HR Analytics Dashboard

Associates Degree

Bachelor's Degree

Doctoral Degree

High School

Master's Degree

Attrition

89

Overall Employees

606

Attrition Rate

14.69%

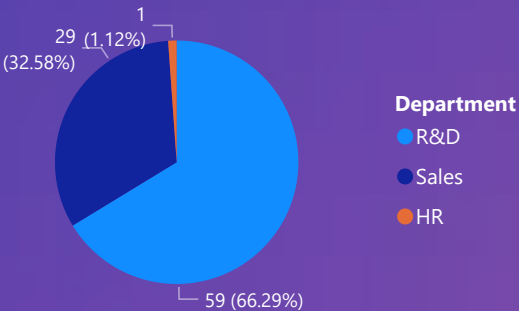
Active Employees

517

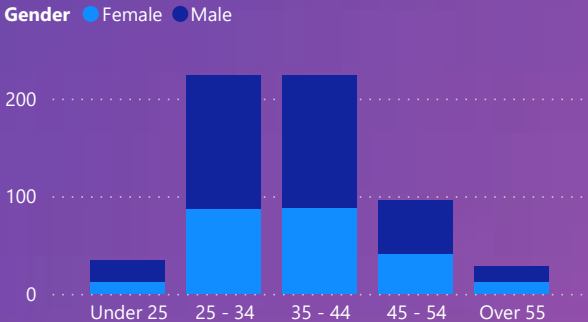
Average Age

37

Department wise Attrition



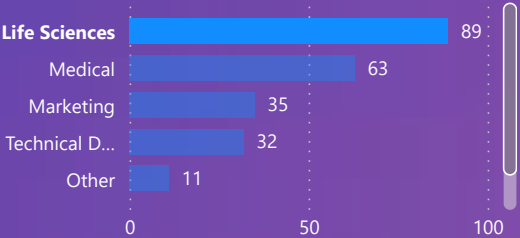
No. of employees by Age group



Job satisfaction Rating

Job Role	1	2	3	4	Total
Healthcare Representative	10	7	21	22	
Human Resources	2	1	5	5	
Laboratory Technician	26	17	35	41	
Manager	8	11	10	11	
Manufacturing Director	9	19	24	19	
Research Director	7	10	8	11	
Total	113	101	188	204	606

Education field wise Attrition



Attrition Rate by Gender for Different age Groups

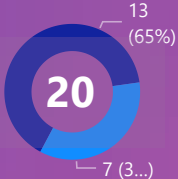
Under 25




25 - 34



35 - 44



45-54



Over 55

