



Hiring Analysis Dashboard

Total Percentage of Employee Hired FY20

13.20%

Total count of Hire

66

Percentage of Male Hired FY20

48.48%

Count of Male Hire

32

Percentage of Female Hired FY20

51.52%

Count of Female Hire

34

Male Count

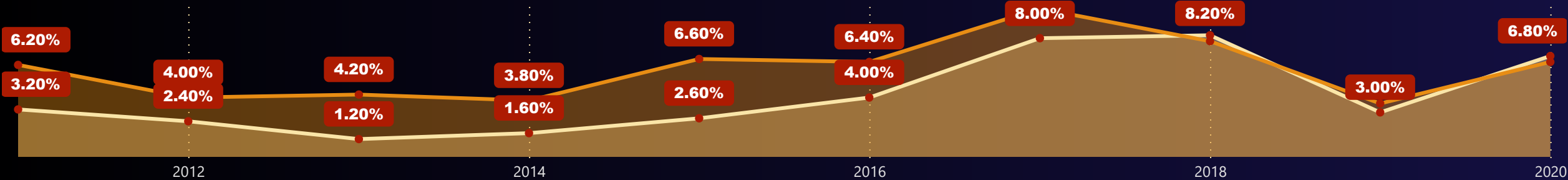
295

Female Count

205


Count of Employee ID by Year

Gender ● Female ● Male



Count of Employee Hired by Department

Gender ● Female ● Male





Promotion Analysis Dashboard

Percent of Employee Promoted FY21

10.20%

Percent of Employee Promoted FY20

7.20%

Percentage of Male Promoted FY21

64.71%

Percentage of Female Promoted FY21

35.29%

Count of Employees Promoted FY21 -

51

Count of Male Promoted FY21 -

33

Count of Female Promoted FY...

18

Count of Employees Promoted FY20 -

36

Count of Male Promoted FY20 -

28

Count of Female Promoted FY...

8

Difference -

15

Difference -

5

Difference -

10

Promotion in FY20?

Y

N

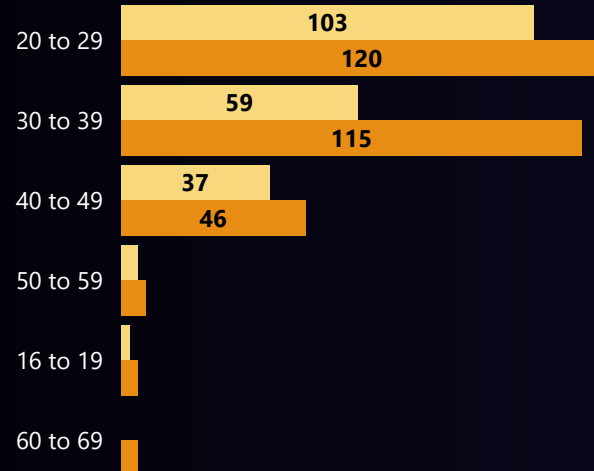
Promotion in FY21?

Yes

No


Employees by Time Type

Gender ● Female ● Male



Employees by Department

Gender ● Female ● Male





Performance & Turnover Analysis Dashboard

Total Percentage of Leavers FY20

9.40%

Count of Total Leavers

47

Percentage of Male Leavers FY20

55.32%

Count of Male Leavers

26

Percentage of Female Leavers FY20

44.68%

Count of Female Leavers

21

Total Percentage of Turnover FY20

86.80%

Percentage of Male


60.60%

Percentage of Female

39.40%

FY20 leaver by Department and Gender

Gender ● Female ● Male

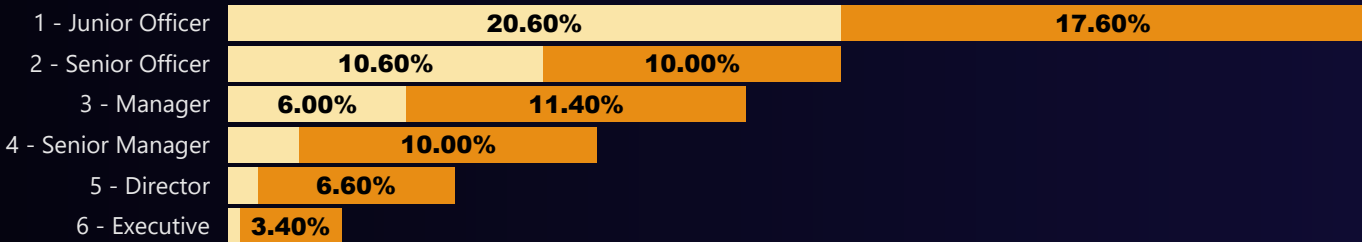


Average of Male Rating



FY20 leaver by Grade and Gender

Gender ● Female ● Male



Average of Female Rating

