

My homework --by 13331058 关宏朗

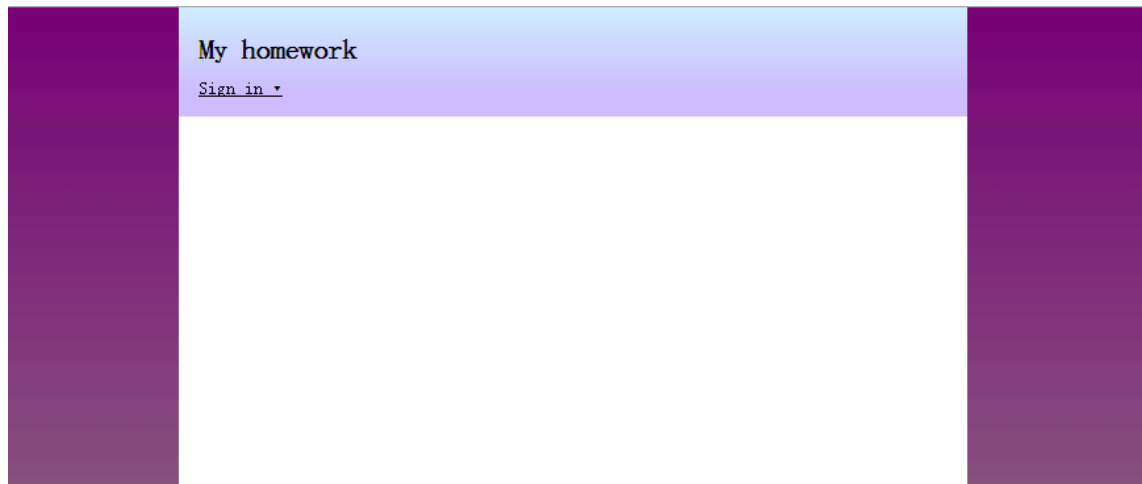
运行方法：

解压后直接进入文件夹 `meteor` 即可，端口 3000

PS： 如果运行不成功请联系长号 ： 18819473308，请勿轻易 0 分， 万分感激

使用方法：

用户未登陆时界面



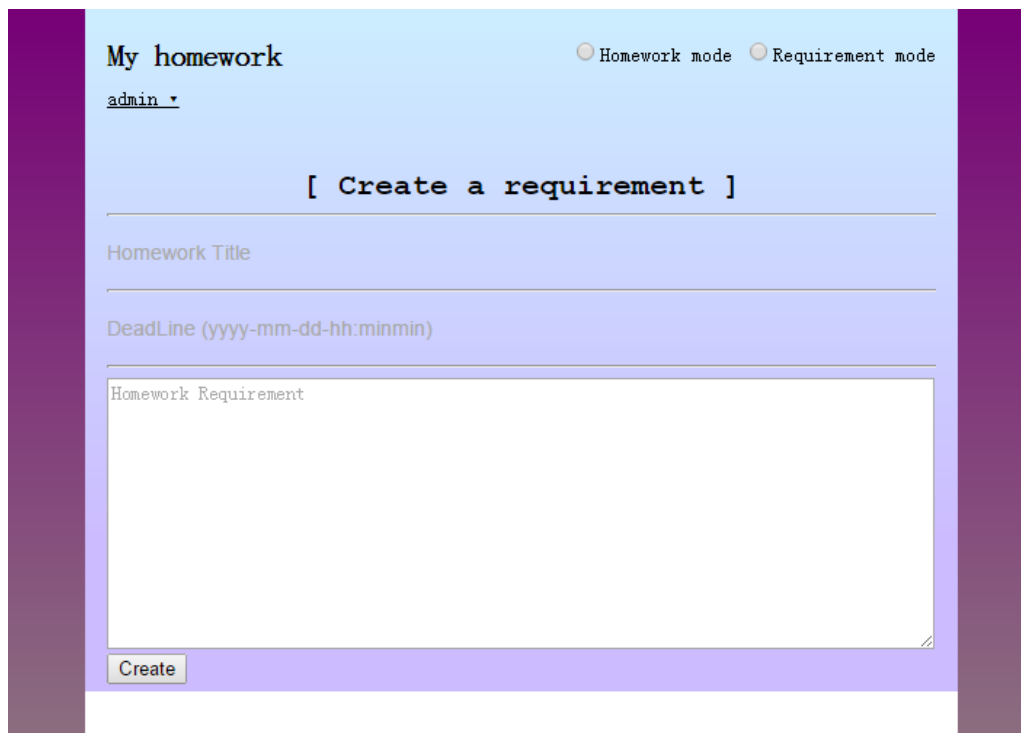
老师账号：

Username: admin Password: 123456


(老师账号唯一，若数据库不能使用请创建一个用户名为 `admin` 的老师账号进行测试)

老师界面：

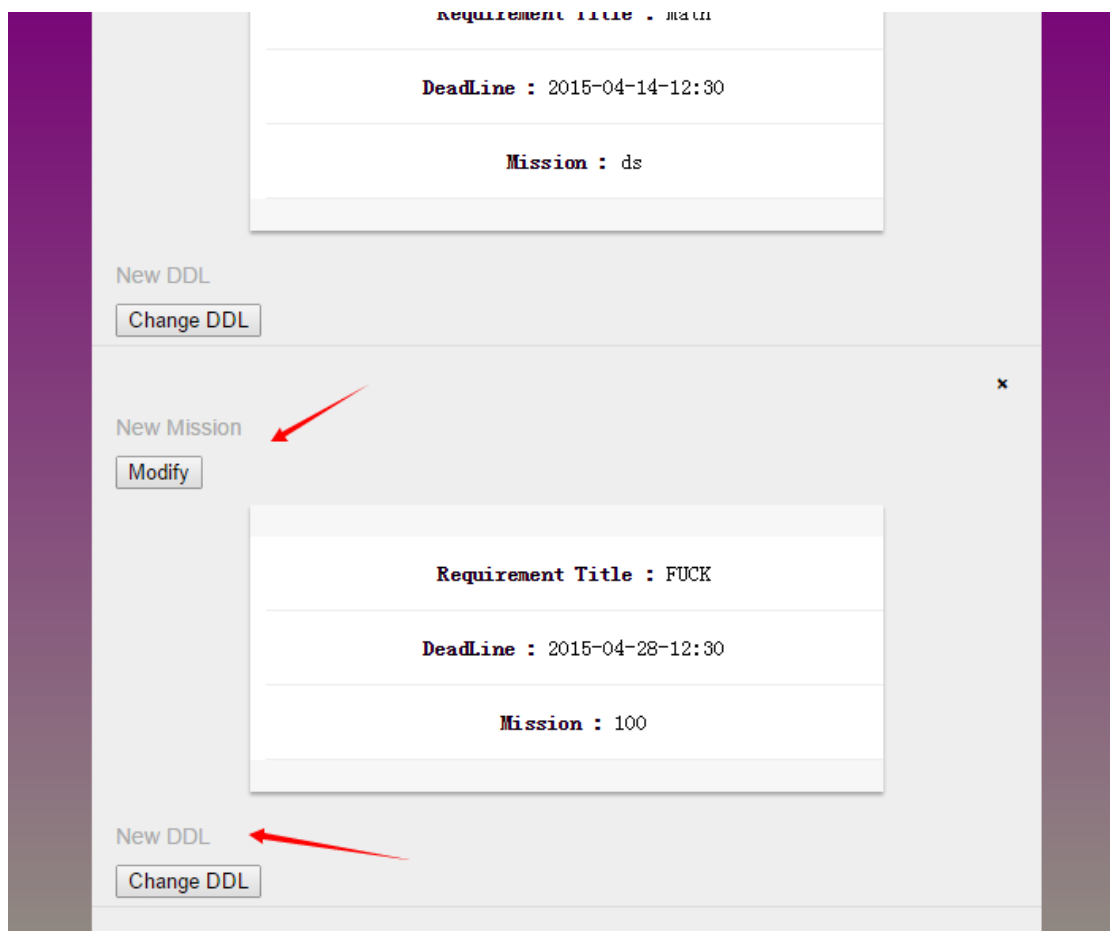
可直接创建作业要求



功能已按照要求完全时间，只需按照界面使用即可。



点击这里切换要求列表和作业列表.



老师用户可在在箭头区域更改作业要求（ddl 之前）， 或者更改 ddl.

The screenshot shows a web interface with a light gray background. In the center, there is a white modal box with a thin gray border and a close button (x) in the top right corner. The modal contains the following text:

- Homework Title : dsd
- DeadLine : 2015-04-24-12:30
- By : S11
- Mark : 30
- Answer : hello world

Below the modal, on the left side, there is a red arrow pointing down to a button labeled "Give a mark". Below this button is a smaller button labeled "Grade".

Below the "Give a mark" button, there is another white modal box, partially visible, containing the following text:

- Homework Title : dsd
- DeadLine : 2015-04-24-12:30

同时可以给 ddl 之后的作业进行评分.

学生界面:

学生账号可以任意创建, 这里给出两个测试账号:

Username: dddkkk Password: 123456

Username: S11 Password: 123123

同样可以直接提交作业. (作业标题必须对应要交的作业, 逾期不可交, 应用中有提示)

The screenshot shows a web interface with a light blue header and a light purple footer. The header contains the text "My homework" and two radio buttons: "Homework mode" (selected) and "Requirement mode". Below the header, there is a dropdown menu with the text "dddkkk". In the center, there is a button labeled "[Submit homework]". Below this button, there is a text input field labeled "Homework Title". Below the input field, there is a large text area labeled "Your Answer". At the bottom, there is a button labeled "Submit".

New Answer

Update

Homework Title : FUCK

DeadLine : 2015-04-28-12:30

By : dddkkk

Mark : 60

Answer : sss

可重复提交作业.

Requirement Title : Data Base

DeadLine : 2014-04-14-12:30

Mission : 宇宙

Requirement Title : Math

DeadLine : 2015-04-14-12:30

Mission : ds

Requirement Title : FUCK

DeadLine : 2015-04-28-12:30

要求列表

最后, 感谢你的使用.