

City

All

SALES DASHBOARD

2019

Product

All

Day

- ☐ 1
- ☐ 2
- ☐ 3
- ☐ 4
- ☐ 5
- ☐ 6
- ☐ 7
- ☐ 8

Month

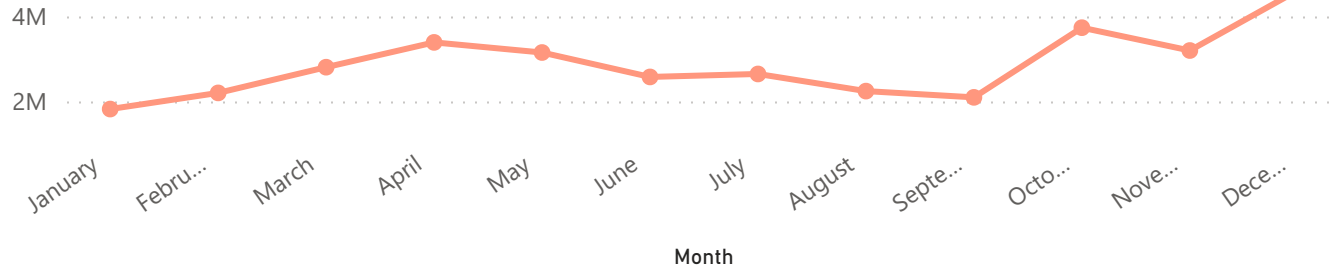
- ☐ January
- ☐ February
- ☐ March
- ☐ April
- ☐ May
- ☐ June

REVENUE
34,492.04K

SALES QTY
209.08K

PROFIT MARGIN
58.83%

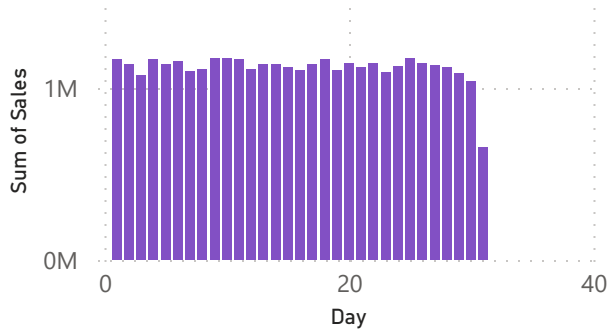
Sales by Month




Top 5 cities of selling products



weekly sales distribution by weekday



Top 5 products by sales count



Top 5 best selling products

