

Credit Card Transaction Report

Gold

Silver

Blue

Platinum

week_start_date

All

Revenue

56.5M

Interest

8.0M

Trans Amount

45.5M

Trans Count

667.2K

F

M

LOW

MED

HIGH

Q4

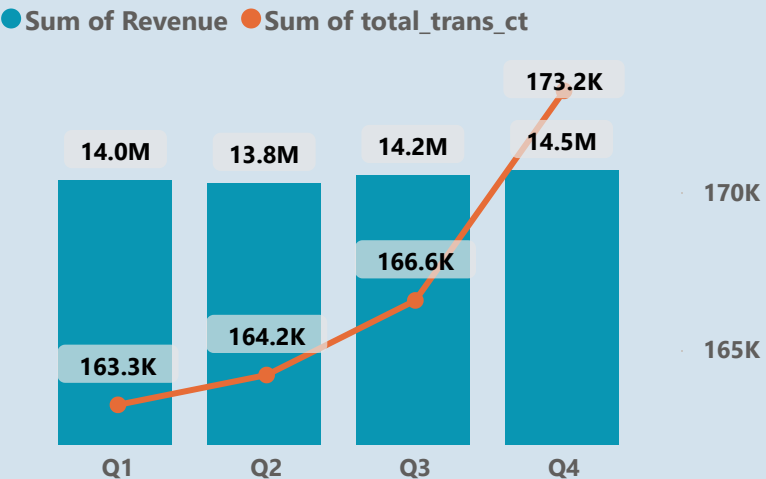
Q3

Q2

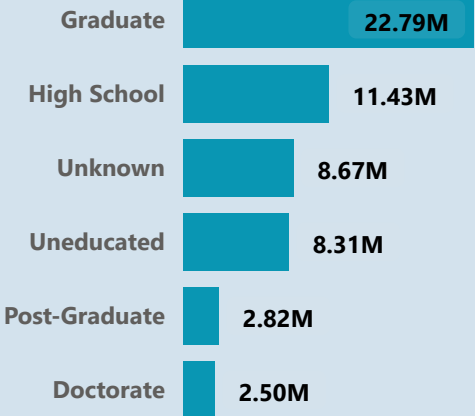
Q1

card_category	Sum of Revenue	Sum of total_trans_amt	Sum of interest_earned
Blue	47188612	37840749	66,14,172.62
Silver	5659109	4647596	8,21,922.98
Gold	2533682	2091362	3,84,755.16
Platinum	1135608	953314	1,61,629.05
Total	56517011	45533021	79,82,479.81

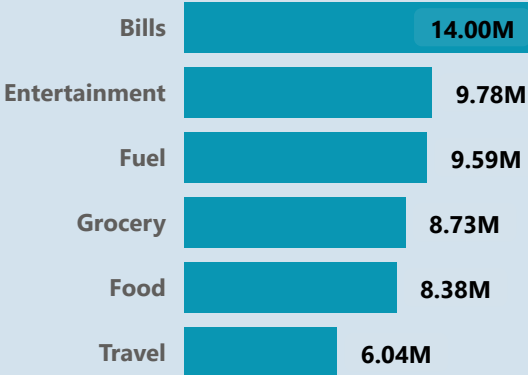
Qtr Revenue & Total Trans Count



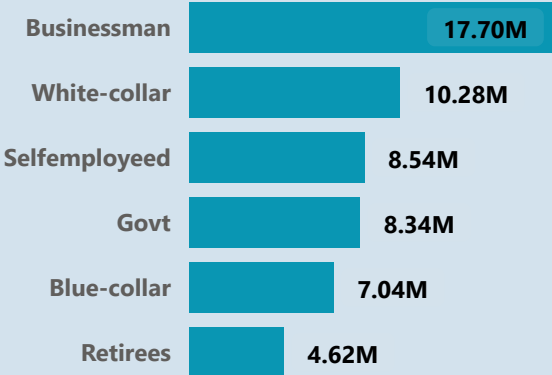
Revenue by Education



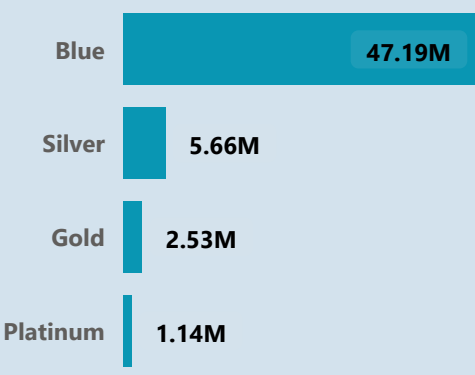
Revenue by exp_type



Revenue by Job



Revenue by Card Category



Revenue by use_chip

