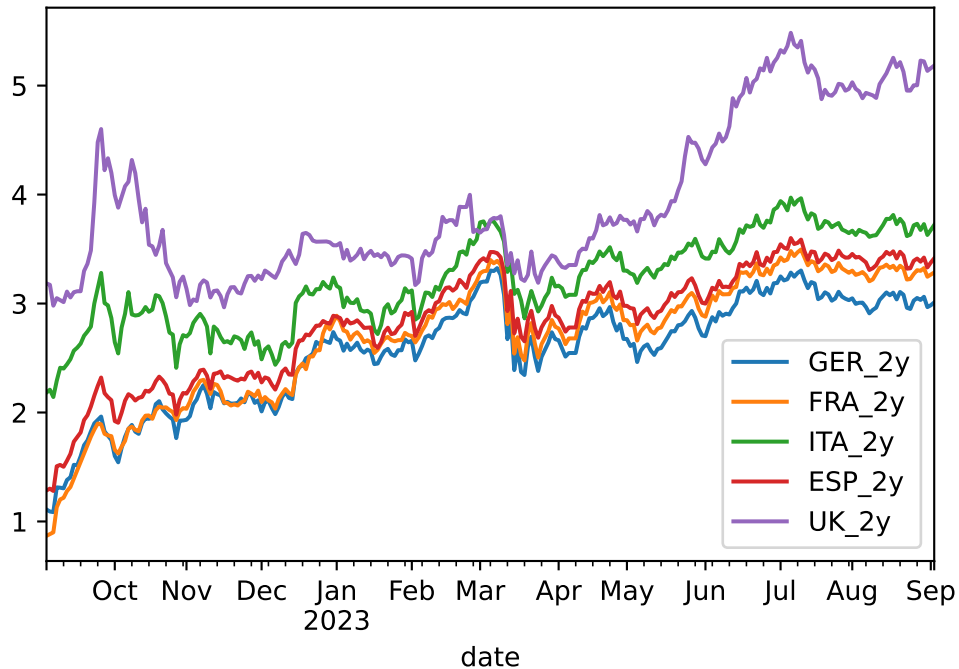
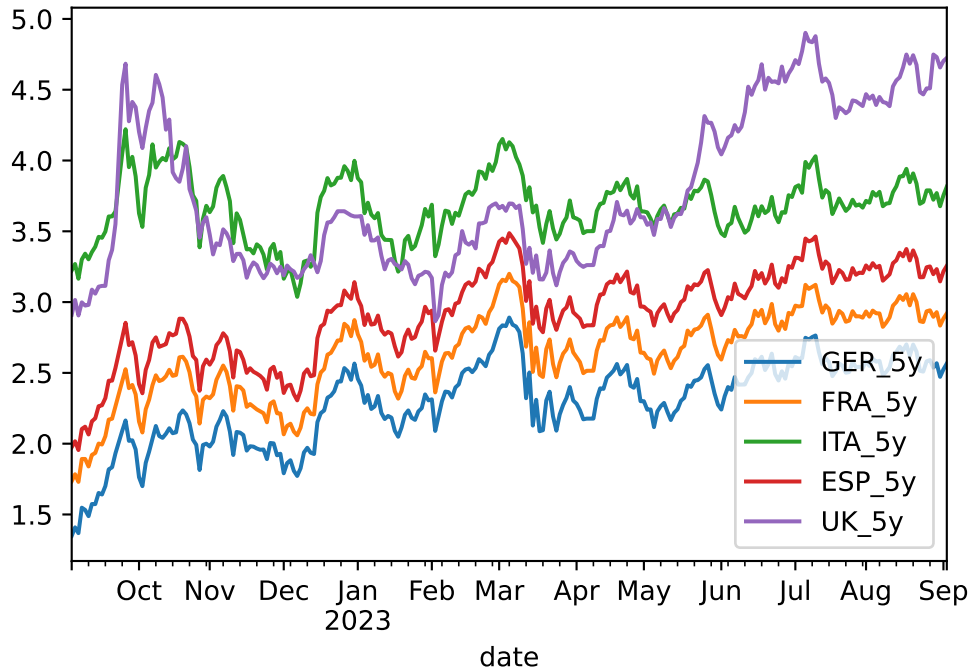


# 2-Year Yield Curve



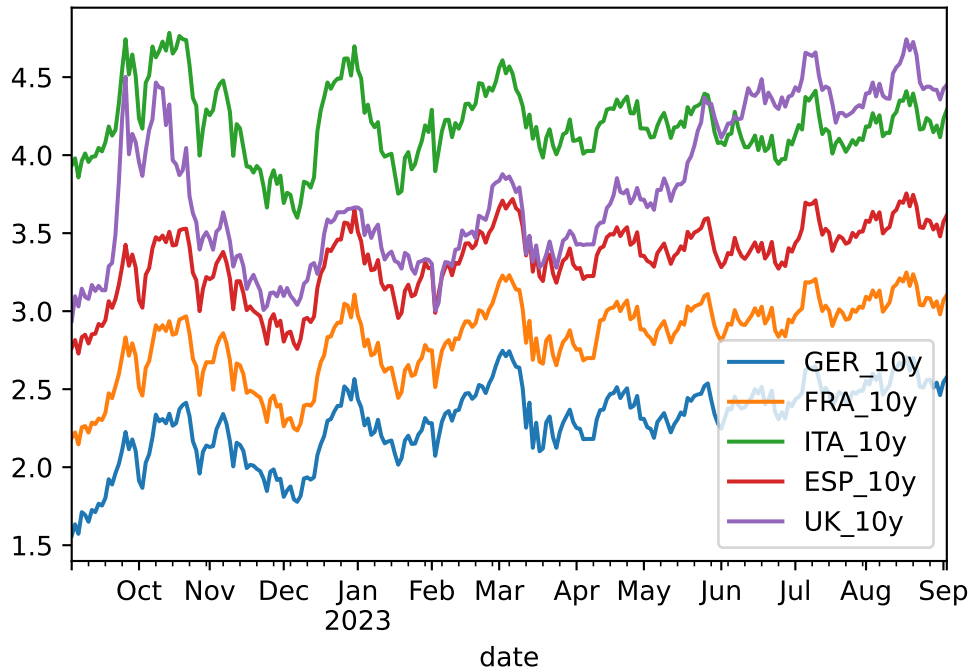
| Country | Weekly Return |
|---------|---------------|
| GER_2y  | -0.041        |
| FRA_2y  | -0.021        |
| ITA_2y  | -0.011        |
| ESP_2y  | 0.002         |
| UK_2y   | 0.1811        |

# 5-Year Yield Curve



| Country | Weekly Return |
|---------|---------------|
| GER_5y  | -0.024        |
| FRA_5y  | -0.022        |
| ESP_5y  | 0.004         |
| ITA_5y  | 0.026         |
| UK_5y   | 0.2151        |

10-Year Yield Curve



| Country | Weekly Return |
|---------|---------------|
| UK_10y  | 0.0109        |
| GER_10y | 0.016         |
| FRA_10y | 0.021         |
| ESP_10y | 0.035         |
| ITA_10y | 0.07          |