

Act Report WeRateDogs

Most popular names After the data cleaning of the dog names, all existing names are filled in the name column of the merged archive table. The most popular dog names are the following:

Name	Name Count
a	29
Charlie	11
Lucy	10
Oliver	9
Cooper	9
Tucker	8
Penny	7

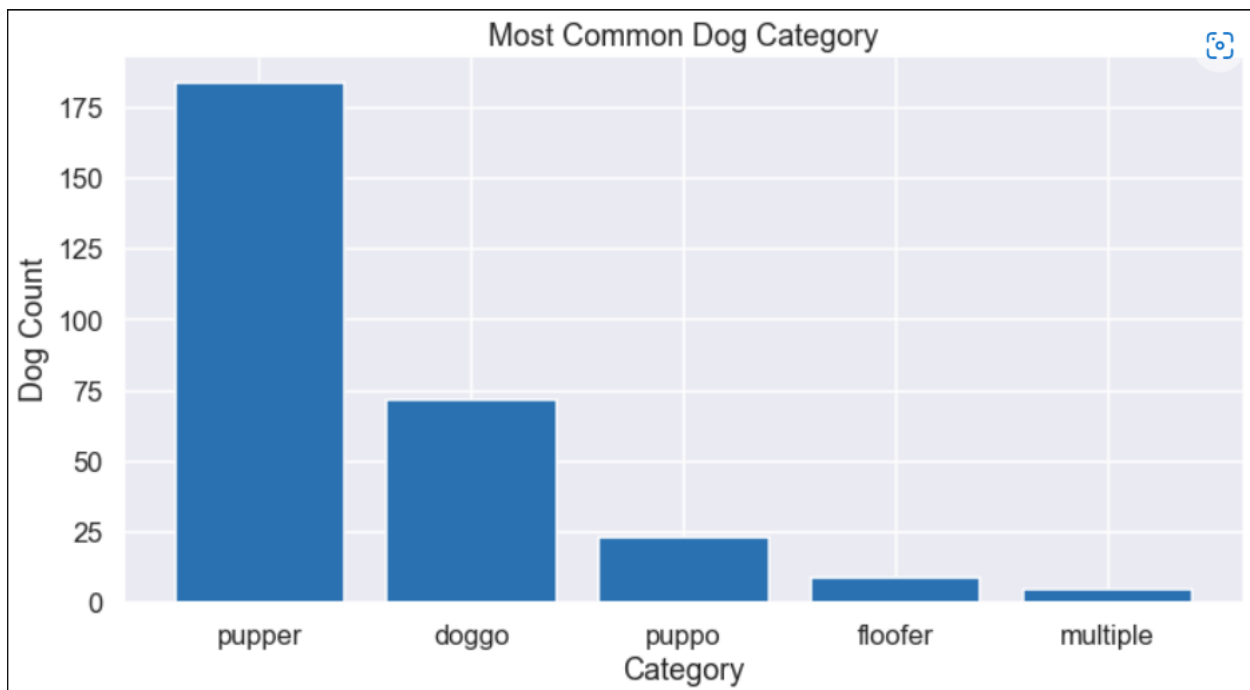
The most popular dog name is a, with a count of 29.

Most popular dog types

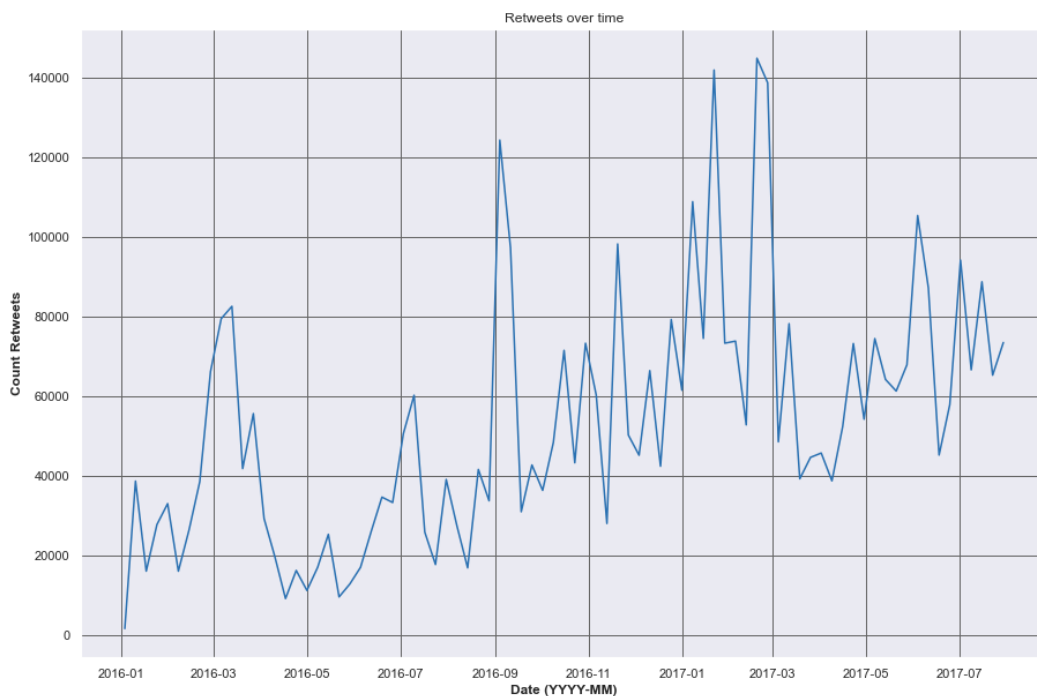
There are 292 mentions of the dog type. The most popular dog types are the following.

Dog Category	Count
Pupper	184
Doggo	71
Puppo	23
Floofer	9
Multiple	5

The most popular dog type is “Pupper” with a count of 184. I think “Pupper” is the most common dog type in the tweet data, as Puppies are small dogs and they don’t need a lot of space to be happy.

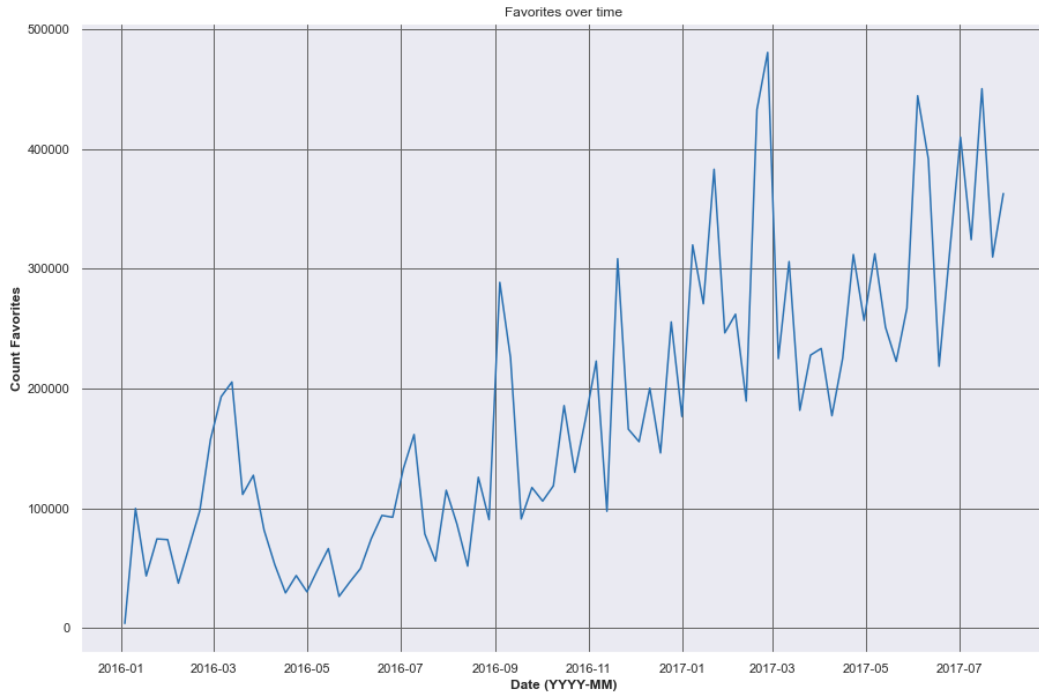


RETWEETS



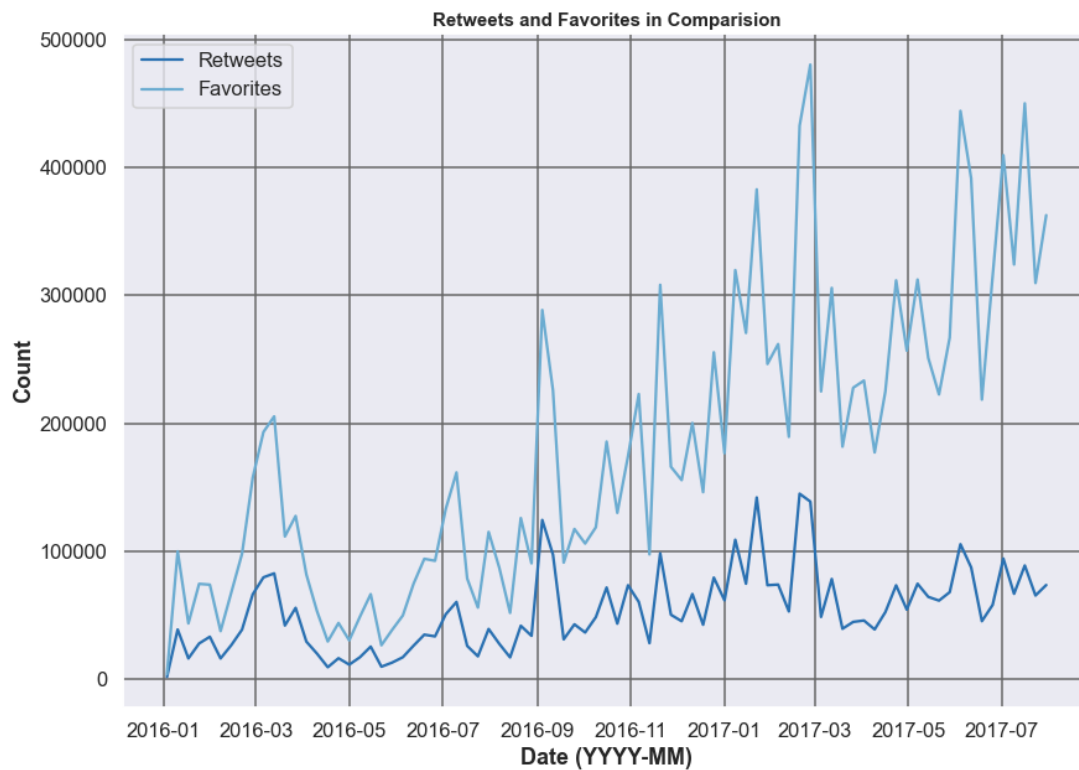
The amount of retweets increases within a month from 0 to about 38000. The chart shows a rapid increase in retweets in the first two months, followed by a significant drop in retweets. In the following months, the course of the curve is again and again characterized by high amplitudes, followed by a reduction in retweets.

FAVOURITES



The amount of favorites increases within a month from 0 to about 10000. The chart shows a rapid increase in favorites in the first two months, followed by a significant drop in favorites. After bottoming out in May 2016, the curve is slowly recovering and recording a steady rise. During the increase, there are always very high fluctuations between the individual months.

Retweets and Favorites in Comparison



The comparison between the individual graphs shows that both progressions show a significant increase within the first month, followed by a rapid decrease of the graph. As the two graphs progress, it can be seen that the number of favorites is recovering and rising steadily, whereas the number of retweets is not showing any particular rebound. I think the high spikes are caused by especially sweet or interesting dogs.