

# Batch Analysis Report

Run Date: 6/24/21 7:07 PM

Experiment: tstarr FITC PE tite-seq

User ID: fhcrc

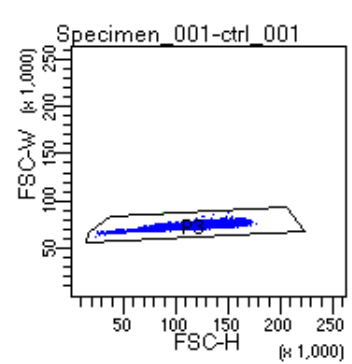
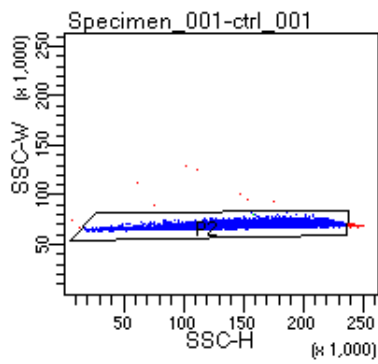
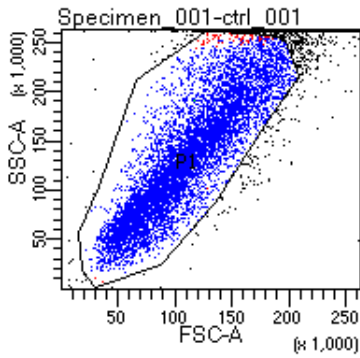
Statistics Output: N/A

Worksheet PDF Output: Z:\flow\2021\_06\_24\_CGG-titeseq\tstarr FITC PE tite-seq-Batch\_Analysis\_2  
4062021190742.pdf

## Specimen\_001

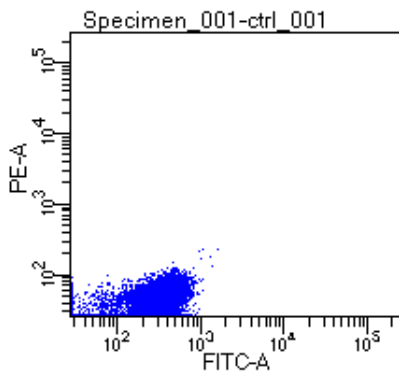
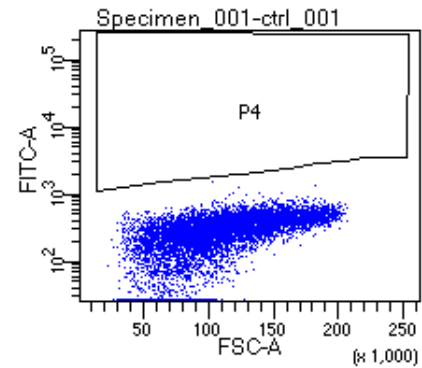
Tube	Status	Run Time
ctrl_001	OK	6/24/21 7:08 PM
ctrl_002	OK	6/24/21 7:08 PM
ctrl_003	OK	6/24/21 7:08 PM
ctrl_004	OK	6/24/21 7:08 PM
ctrl_005	OK	6/24/21 7:08 PM
sample_001	OK	6/24/21 7:08 PM
sample_002	OK	6/24/21 7:09 PM
sample_003	OK	6/24/21 7:09 PM
sample_004	OK	6/24/21 7:09 PM
sample_005	OK	6/24/21 7:09 PM
sample_006	OK	6/24/21 7:09 PM
sample_007	OK	6/24/21 7:10 PM
sample_008	OK	6/24/21 7:10 PM
sample_009	OK	6/24/21 7:10 PM
sample_010	OK	6/24/21 7:10 PM
sample_011	OK	6/24/21 7:10 PM
sample_012	OK	6/24/21 7:10 PM
sample_013	OK	6/24/21 7:11 PM
sample_014	OK	6/24/21 7:11 PM
sample_015	OK	6/24/21 7:11 PM
sample_016	OK	6/24/21 7:11 PM
sample_017	OK	6/24/21 7:11 PM
sample_018	OK	6/24/21 7:12 PM

# BD FACSDiva 8.0.2



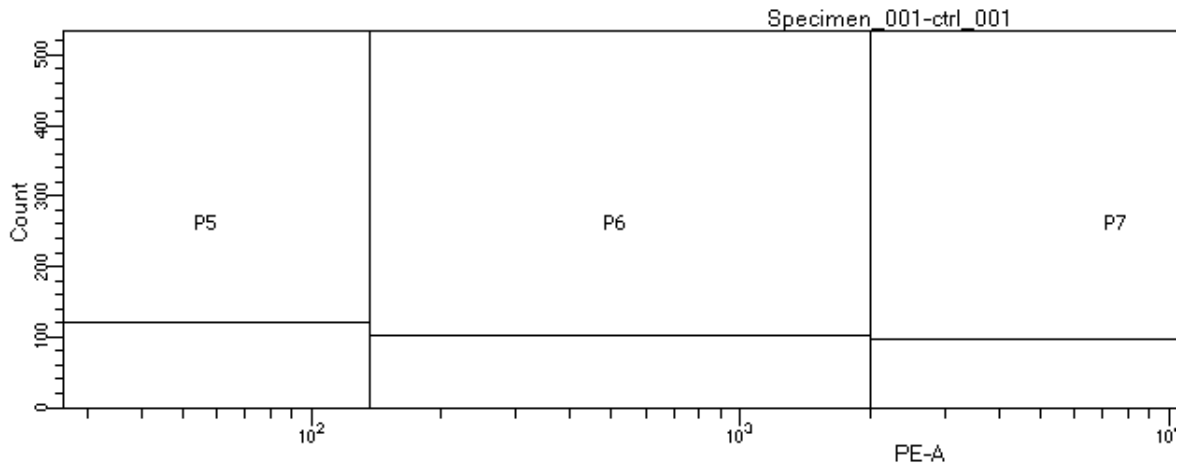
Tube: ctrl\_001

Population	#Events	%Parent	%Total
All Events	10,000	####	100.0
P1	7,916	79.2	79.2
P2	7,843	99.1	78.4
P3	7,842	100.0	78.4
P4	0	0.0	0.0
P5	0	####	0.0
P6	0	####	0.0
P7	0	####	0.0
P8	0	####	0.0

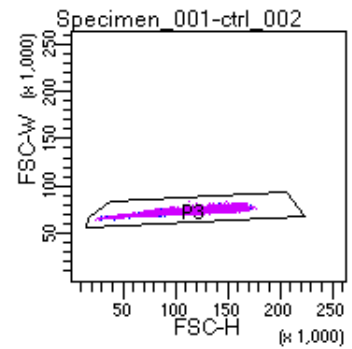
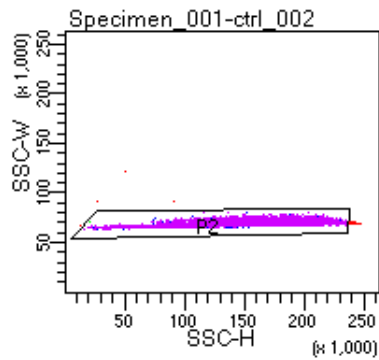
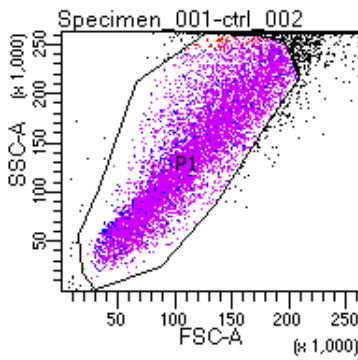


Experiment Name: tstarr FITC PE tite-seq  
 Specimen Name: Specimen\_001  
 Tube Name: ctrl\_001  
 Record Date: Jun 24, 2021 2:40:52 PM  
 SOP: fhrc  
 GUID: 51995716-f97d-469a-9417-d65...

Population	#Events	%Parent	PE-A Min	PE-A Max
P5	0	####	####	####
P6	0	####	####	####
P7	0	####	####	####
P8	0	####	####	####

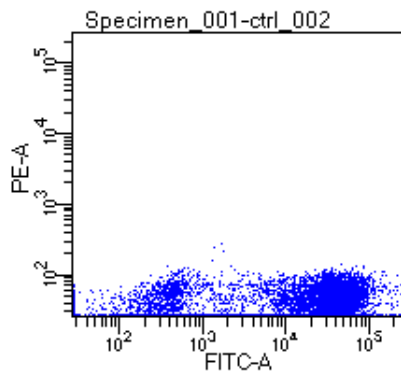
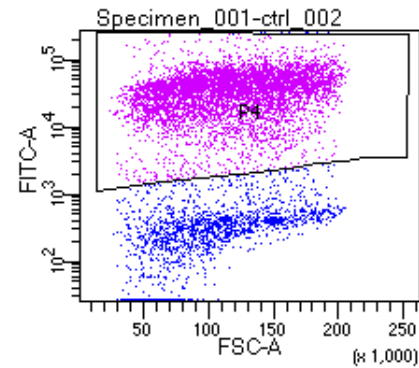


# BD FACSDiva 8.0.2



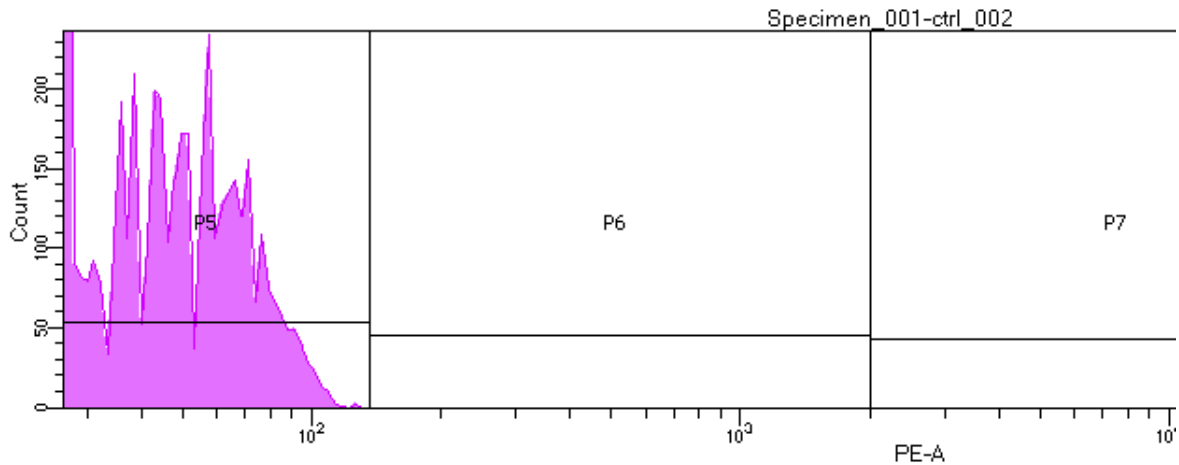
Tube: ctrl\_002

Population	#Events	%Parent	%Total
All Events	10,000	####	100.0
P1	7,492	74.9	74.9
P2	7,417	99.0	74.2
P3	7,416	100.0	74.2
P4	5,789	78.1	57.9
P5	5,788	100.0	57.9
P6	1	0.0	0.0
P7	0	0.0	0.0
P8	0	0.0	0.0

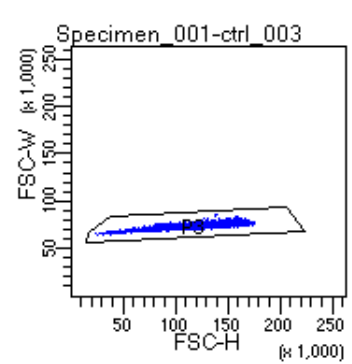
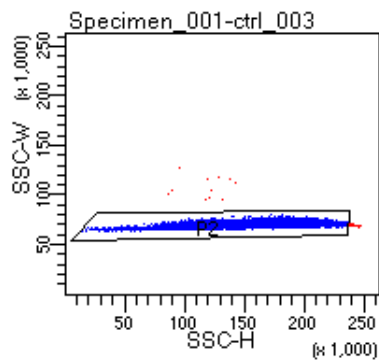
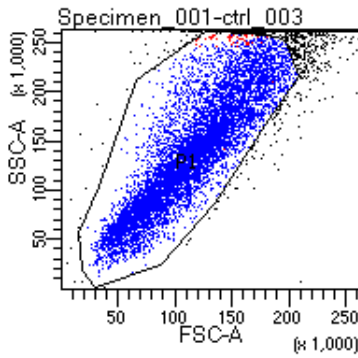


Experiment Name: tstarr FITC PE tite-seq  
 Specimen Name: Specimen\_001  
 Tube Name: ctrl\_002  
 Record Date: Jun 24, 2021 2:41:59 PM  
 SOP: fhrc  
 GUID: 1d351eaf-c440-4b16-99d8-107...

Population	#Events	%Parent	PE-A Min	PE-A Max
P5	5,788	100.0	-47	132
P6	1	0.0	138	138
P7	0	0.0	####	####
P8	0	0.0	####	####

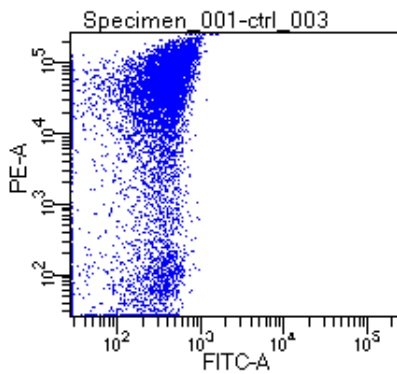
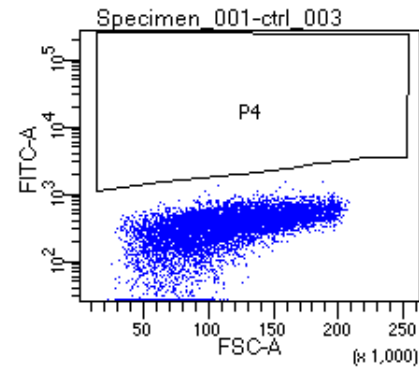


# BD FACSDiva 8.0.2



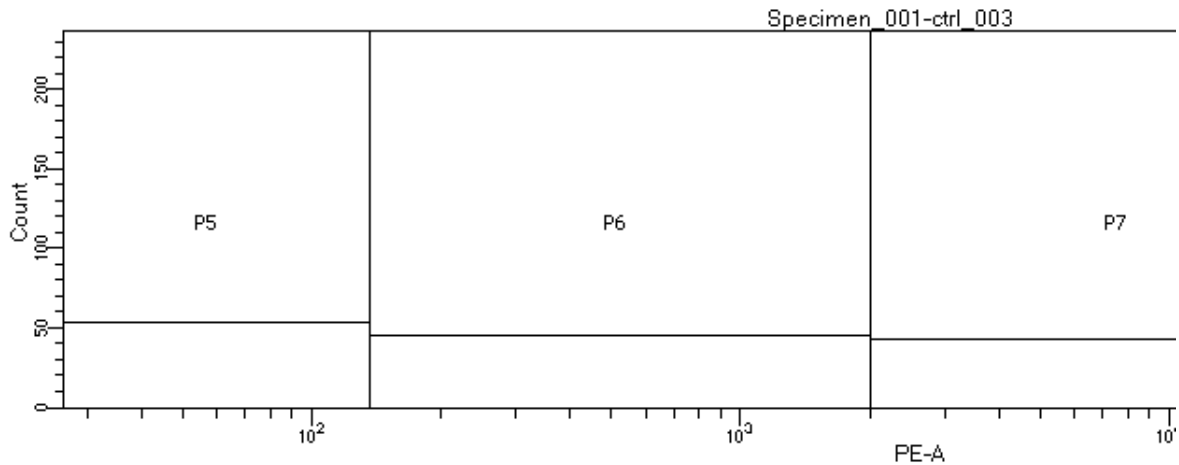
Tube: ctrl\_003

Population	#Events	%Parent	%Total
All Events	10,000	####	100.0
P1	8,006	80.1	80.1
P2	7,937	99.1	79.4
P3	7,937	100.0	79.4
P4	0	0.0	0.0
P5	0	####	0.0
P6	0	####	0.0
P7	0	####	0.0
P8	0	####	0.0

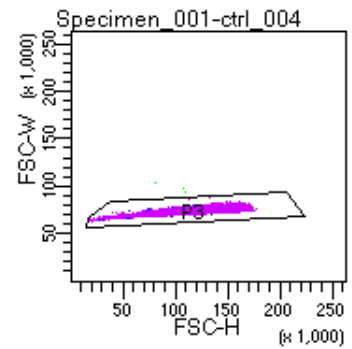
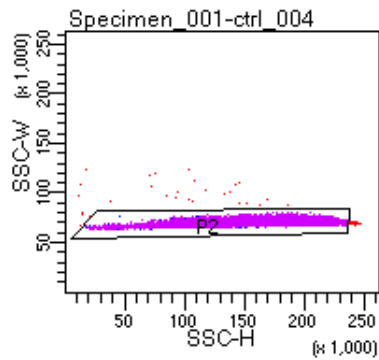
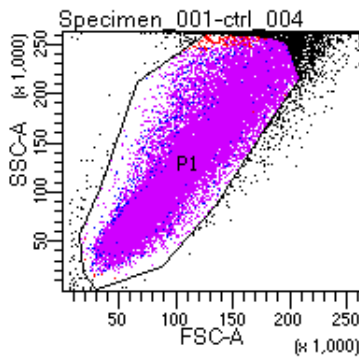


Experiment Name: tstarr FITC PE tite-seq  
 Specimen Name: Specimen\_001  
 Tube Name: ctrl\_003  
 Record Date: Jun 24, 2021 2:42:40 PM  
 SOP: fhrc  
 GUID: 8890e4c9-6574-4b06-b0fc-9de...

Population	#Events	%Parent	PE-A Min	PE-A Max
P5	0	####	####	####
P6	0	####	####	####
P7	0	####	####	####
P8	0	####	####	####

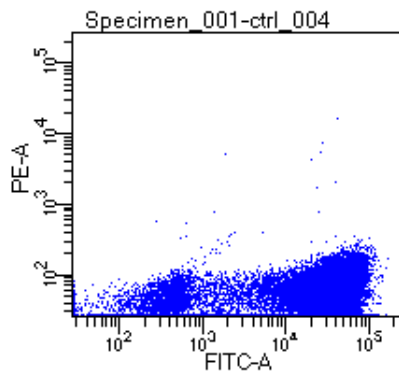
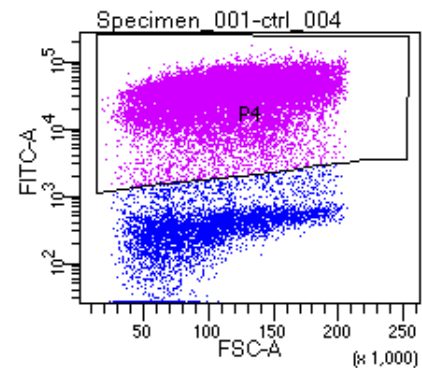


# BD FACSDiva 8.0.2



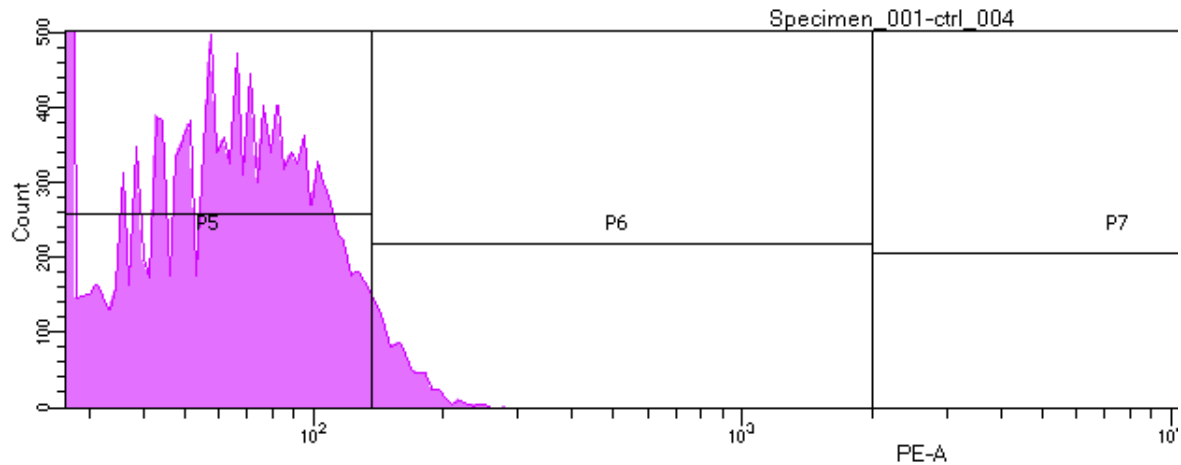
Tube: ctrl\_004

Population	#Events	%Parent	%Total
All Events	30,000	####	100.0
P1	22,655	75.5	75.5
P2	22,462	99.1	74.9
P3	22,459	100.0	74.9
P4	17,597	78.4	58.7
P5	16,706	94.9	55.7
P6	885	5.0	2.9
P7	6	0.0	0.0
P8	0	0.0	0.0

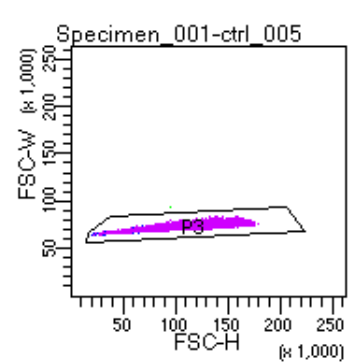
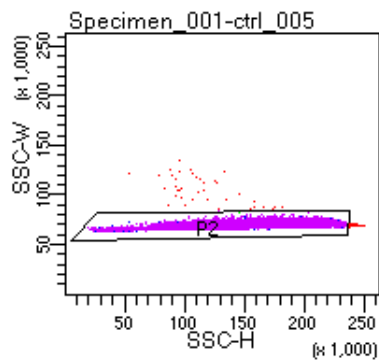
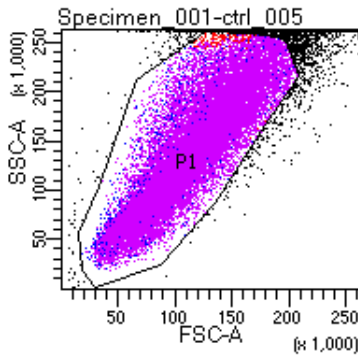


Experiment Name: tstarr FITC PE tite-seq  
 Specimen Name: Specimen\_001  
 Tube Name: ctrl\_004  
 Record Date: Jun 24, 2021 2:44:33 PM  
 SOP: fhrc  
 GUID: 799ecea5-1b45-4fd0-98d2-68e...

Population	#Events	%Parent	PE-A Min	PE-A Max
P5	16,706	94.9	-85	136
P6	885	5.0	136	1,755
P7	6	0.0	2,055	16,934
P8	0	0.0	####	####

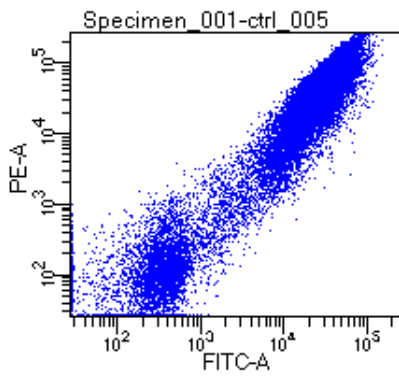
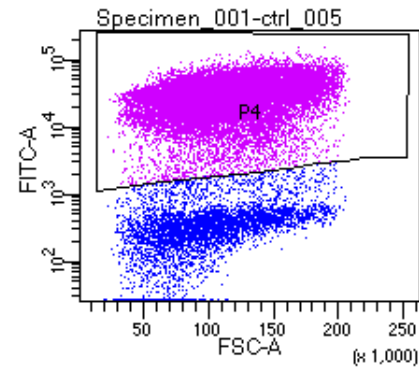


# BD FACSDiva 8.0.2



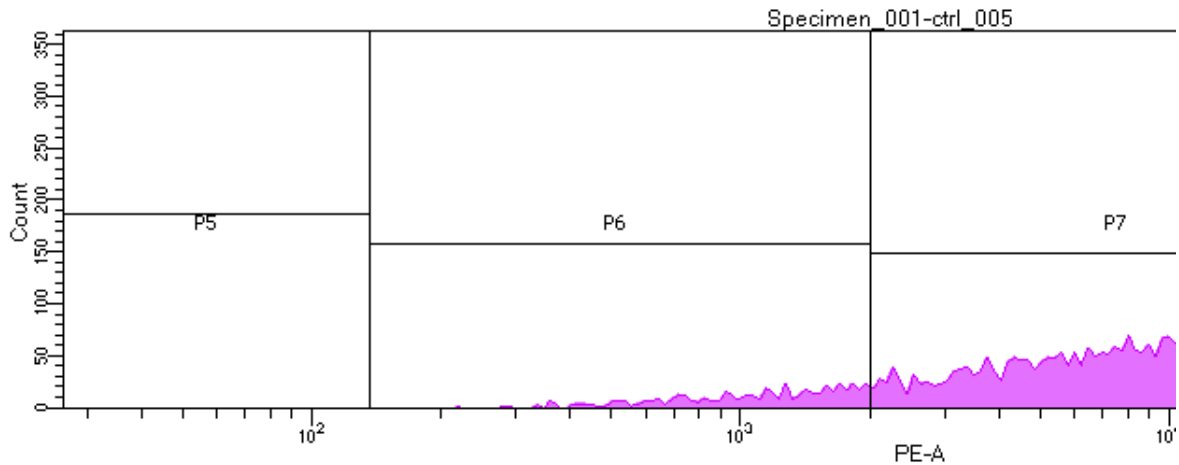
Tube: ctrl\_005

Population	#Events	%Parent	%Total
All Events	30,000	####	100.0
P1	23,622	78.7	78.7
P2	23,402	99.1	78.0
P3	23,401	100.0	78.0
P4	18,634	79.6	62.1
P5	5	0.0	0.0
P6	635	3.4	2.1
P7	5,272	28.3	17.6
P8	12,722	68.3	42.4

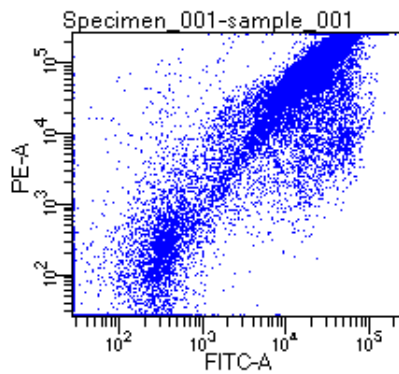
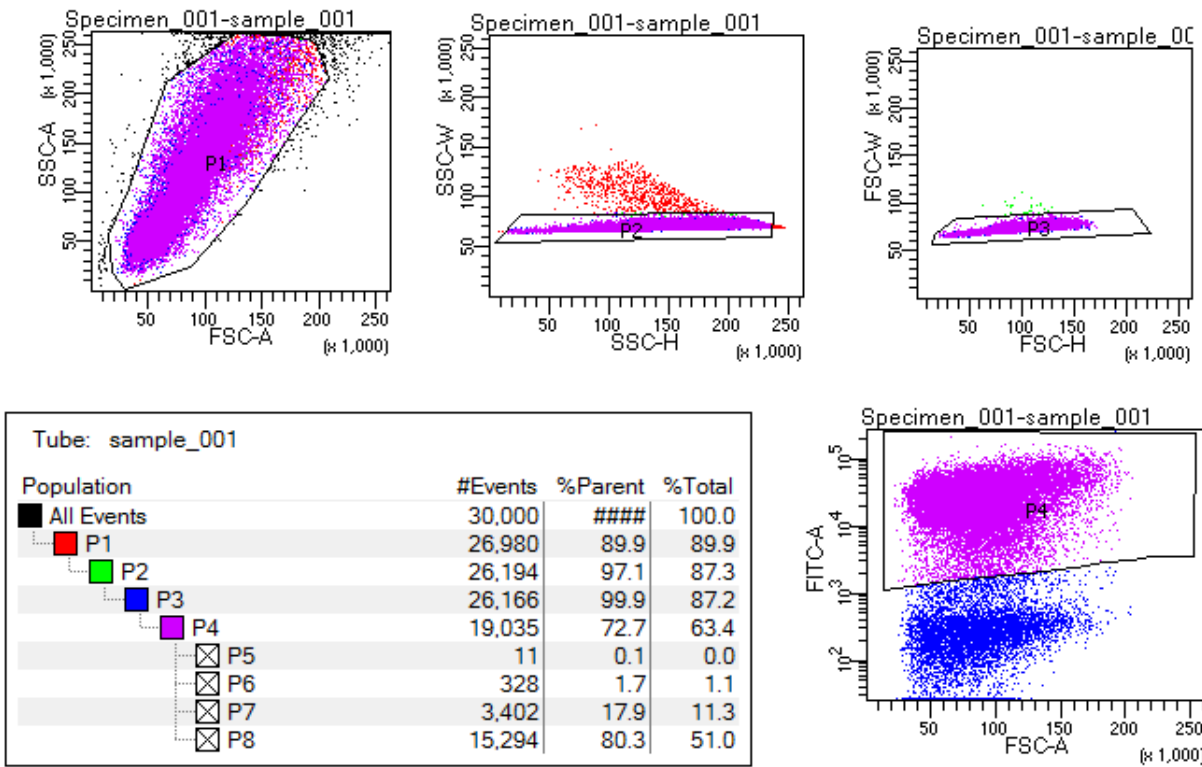


Experiment Name: tstarr FITC PE tite-seq  
Specimen Name: Specimen\_001  
Tube Name: ctrl\_005  
Record Date: Jun 24, 2021 2:45:35 PM  
SOP: fhrc  
GUID: aedb7bc3-19d9-4a9e-8375-07b...

Population	#Events	%Parent	PE-A Min	PE-A Max
P5	5	0.0	104	136
P6	635	3.4	140	1,999
P7	5,272	28.3	2,007	29,416
P8	12,722	68.3	29,460	261,922



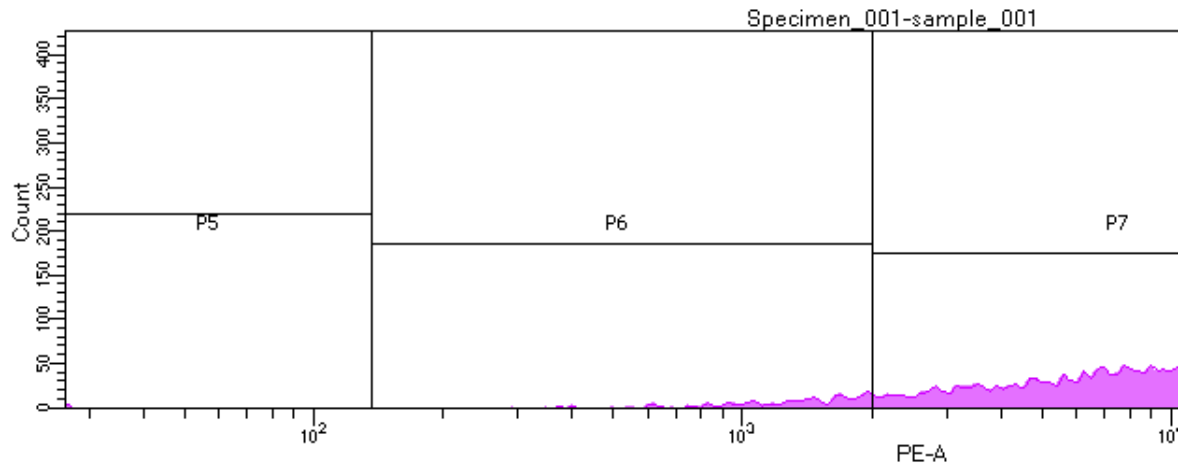
# BD FACSDiva 8.0.2



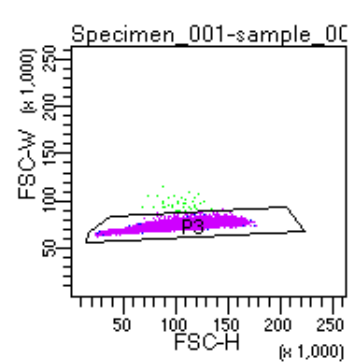
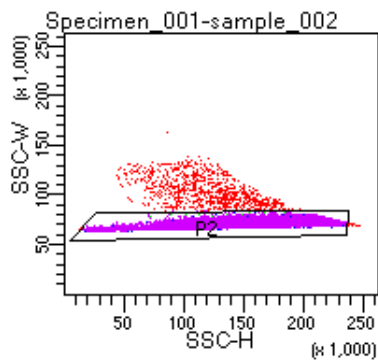
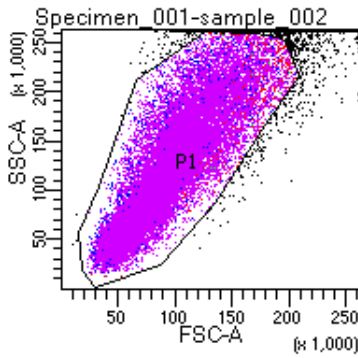
Experiment Name:	tstarr FITC PE tite-seq
Specimen Name:	Specimen_001
Tube Name:	sample_001
Record Date:	Jun 24, 2021 2:48:28 PM
SOP:	fhrc
GUID:	671773ca-429a-4a54-a78d-c9b...

Population	#Events	%Parent	PE-A Min	PE-A Max
P5	11	0.1	-290	107
P6	328	1.7	165	1,999
P7	3,402	17.9	2,009	29,417
P8	15,294	80.3	29,434	262,129

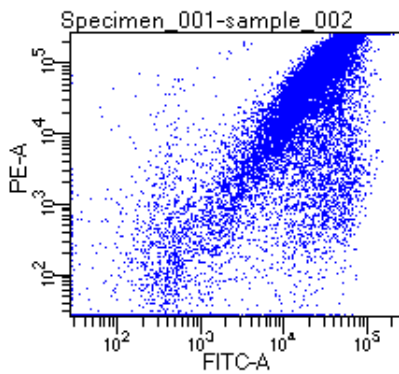
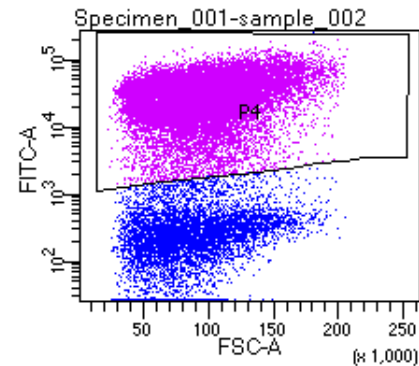


# BD FACSDiva 8.0.2



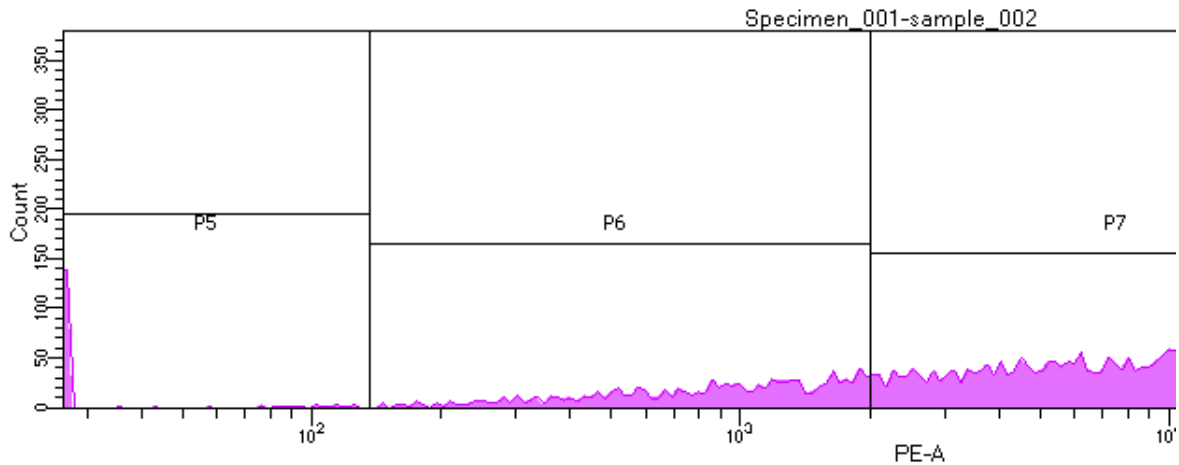
Tube: sample\_002

Population	#Events	%Parent	%Total
All Events	30,000	####	100.0
P1	27,041	90.1	90.1
P2	26,133	96.6	87.1
P3	26,095	99.9	87.0
P4	19,423	74.4	64.7
P5	235	1.2	0.8
P6	1,212	6.2	4.0
P7	4,042	20.8	13.5
P8	13,934	71.7	46.4



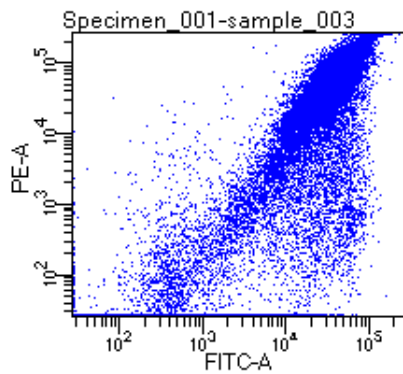
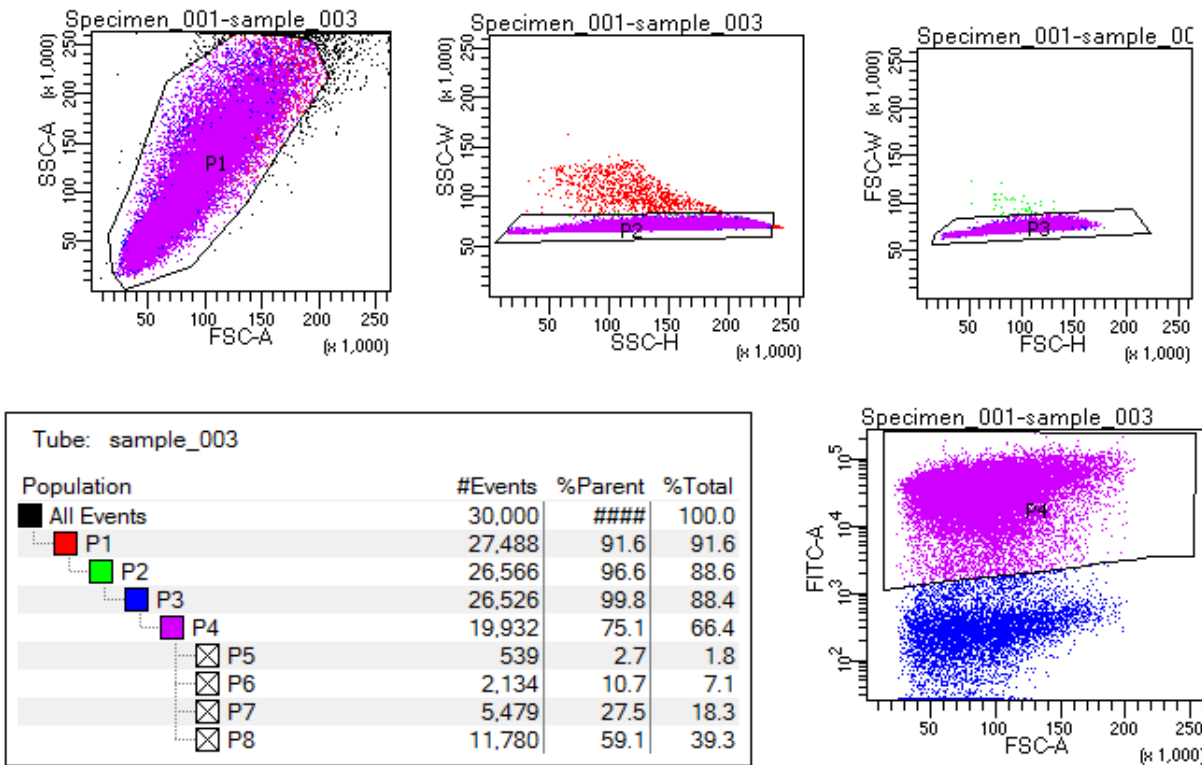
Experiment Name: tstarr FITC PE tite-seq  
 Specimen Name: Specimen\_001  
 Tube Name: sample\_002  
 Record Date: Jun 24, 2021 3:07:55 PM  
 SOP: fhrc  
 GUID: d93aeb9f-a807-48d7-b7af-1cdd...

Population	#Events	%Parent	PE-A Min	PE-A Max
P5	235	1.2	-309	135
P6	1,212	6.2	138	1,999
P7	4,042	20.8	2,002	29,408
P8	13,934	71.7	29,434	262,028



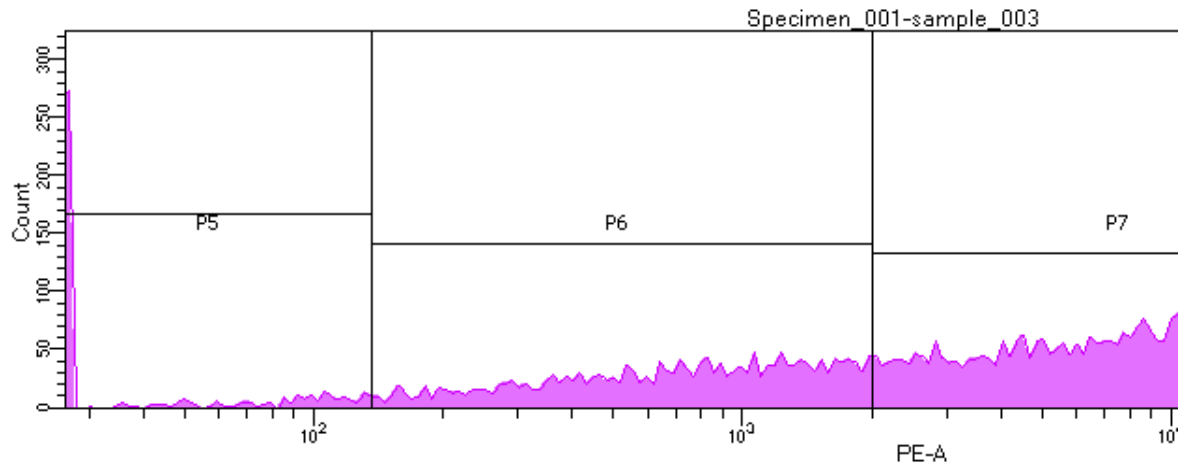


# BD FACSDiva 8.0.2

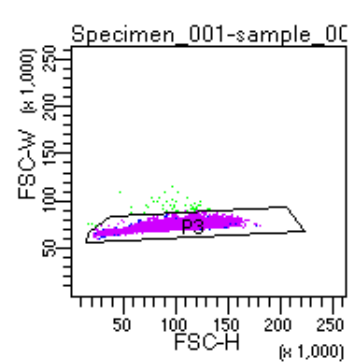
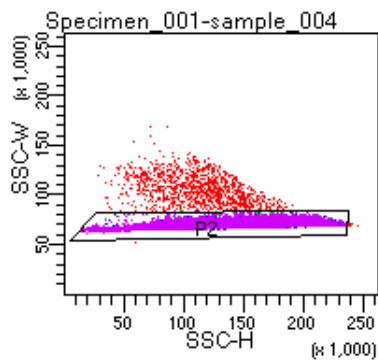
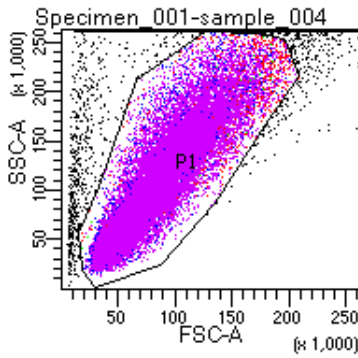


Experiment Name: tstarr FITC PE tite-seq  
 Specimen Name: Specimen\_001  
 Tube Name: sample\_003  
 Record Date: Jun 24, 2021 3:19:55 PM  
 SOP: fhrc  
 GUID: dc7f5765-2c20-4e07-af77-11a8...

Population	#Events	%Parent	PE-A Min	PE-A Max
P5	539	2.7	-298	135
P6	2,134	10.7	136	1,998
P7	5,479	27.5	2,002	29,413
P8	11,780	59.1	29,422	261,992

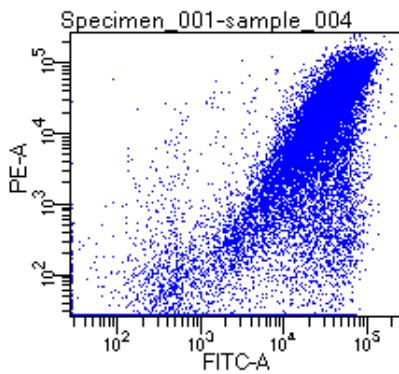
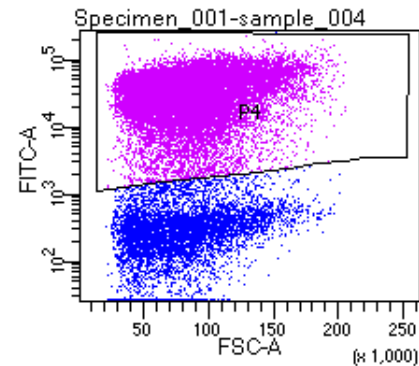


# BD FACSDiva 8.0.2



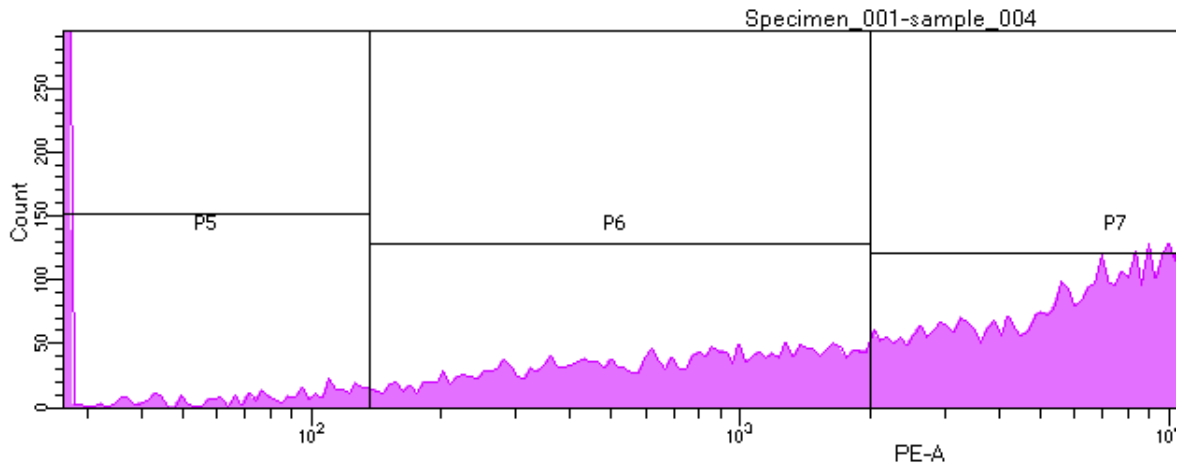
Tube: sample\_004

Population	#Events	%Parent	%Total
All Events	30,000	####	100.0
P1	27,207	90.7	90.7
P2	26,008	95.6	86.7
P3	25,956	99.8	86.5
P4	19,283	74.3	64.3
P5	955	5.0	3.2
P6	2,656	13.8	8.9
P7	8,646	44.8	28.8
P8	7,026	36.4	23.4

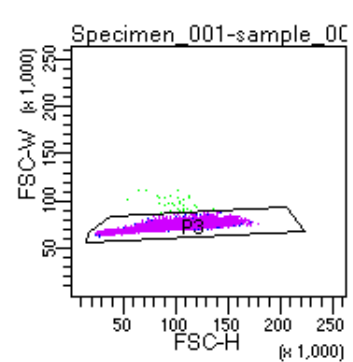
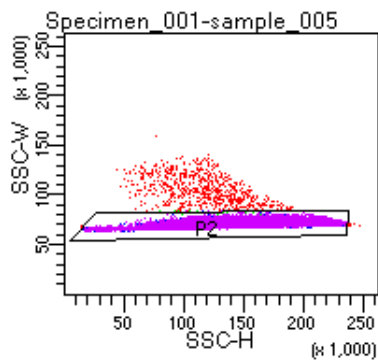
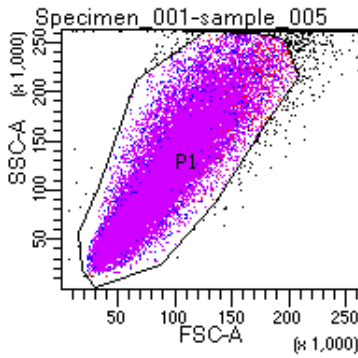


Experiment Name: tstarr FITC PE tite-seq  
 Specimen Name: Specimen\_001  
 Tube Name: sample\_004  
 Record Date: Jun 24, 2021 3:31:08 PM  
 SOP: fhrc  
 GUID: fb04cef1-5a5b-440d-93ec-599b...

Population	#Events	%Parent	PE-A Min	PE-A Max
P5	955	5.0	-316	136
P6	2,656	13.8	136	1,999
P7	8,646	44.8	2,002	29,415
P8	7,026	36.4	29,421	261,927

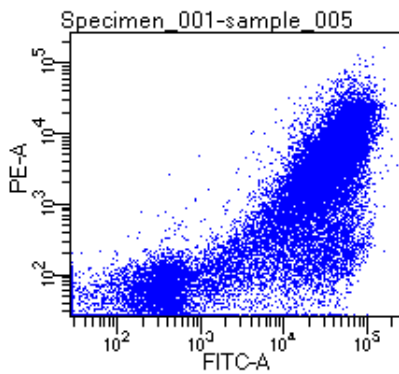
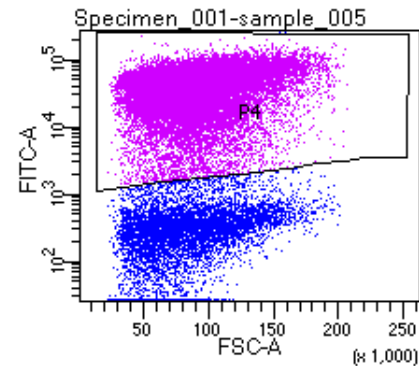


# BD FACSDiva 8.0.2



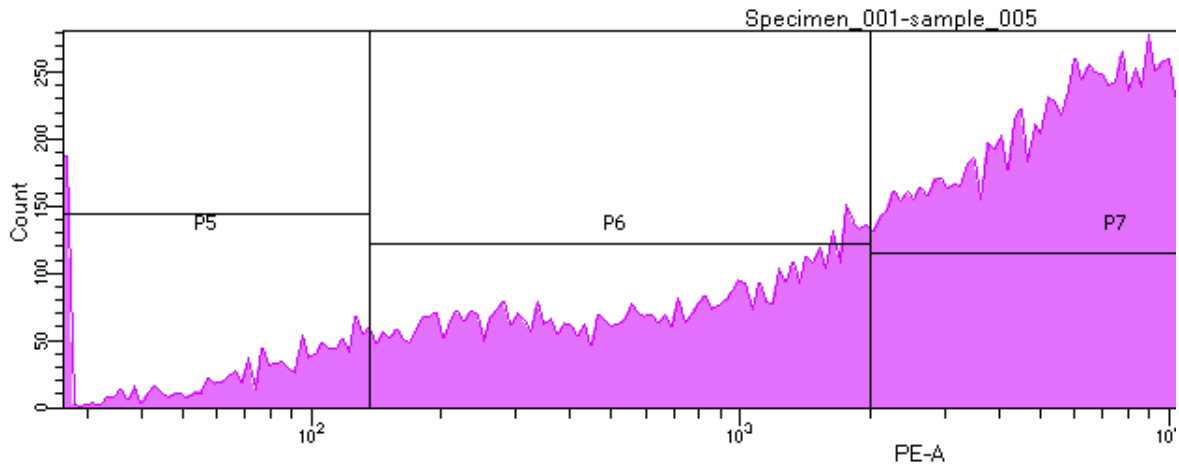
Tube: sample\_005

Population	#Events	%Parent	%Total
All Events	30,000	####	100.0
P1	28,081	93.6	93.6
P2	27,364	97.4	91.2
P3	27,331	99.9	91.1
P4	20,263	74.1	67.5
P5	1,320	6.5	4.4
P6	5,873	29.0	19.6
P7	12,813	63.2	42.7
P8	257	1.3	0.9

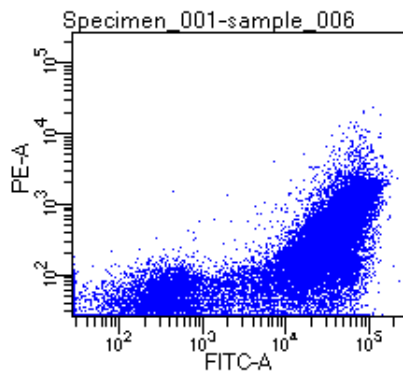
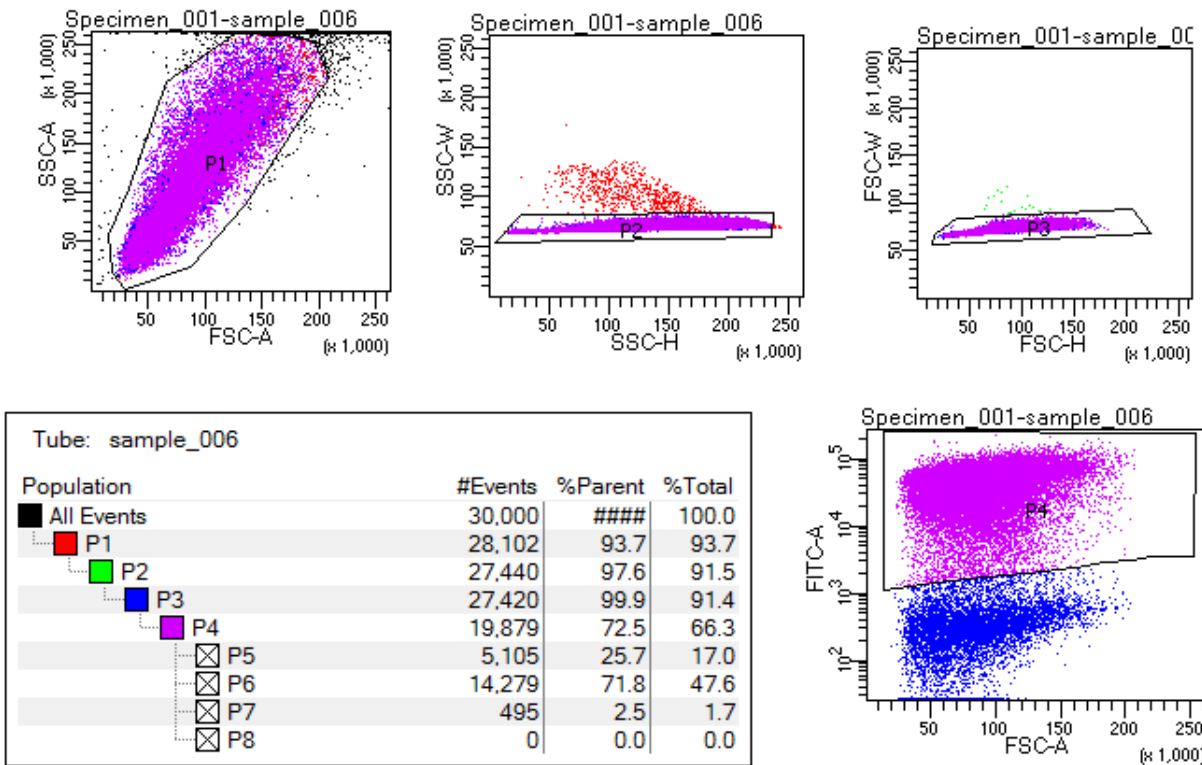


Experiment Name: tstarr FITC PE tite-seq  
 Specimen Name: Specimen\_001  
 Tube Name: sample\_005  
 Record Date: Jun 24, 2021 3:42:28 PM  
 SOP: fhrc  
 GUID: 65213d3f-167e-45a2-9fd9-0bf8...

Population	#Events	%Parent	PE-A Min	PE-A Max
P5	1,320	6.5	-69	136
P6	5,873	29.0	136	1,999
P7	12,813	63.2	2,000	29,323
P8	257	1.3	29,465	173,030



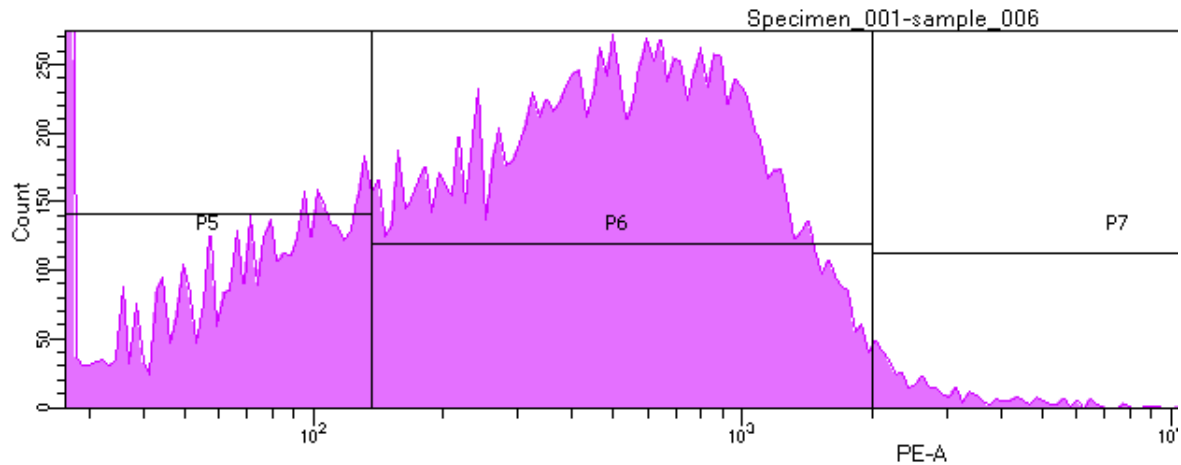
# BD FACSDiva 8.0.2



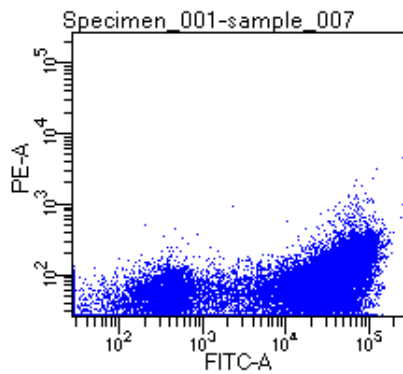
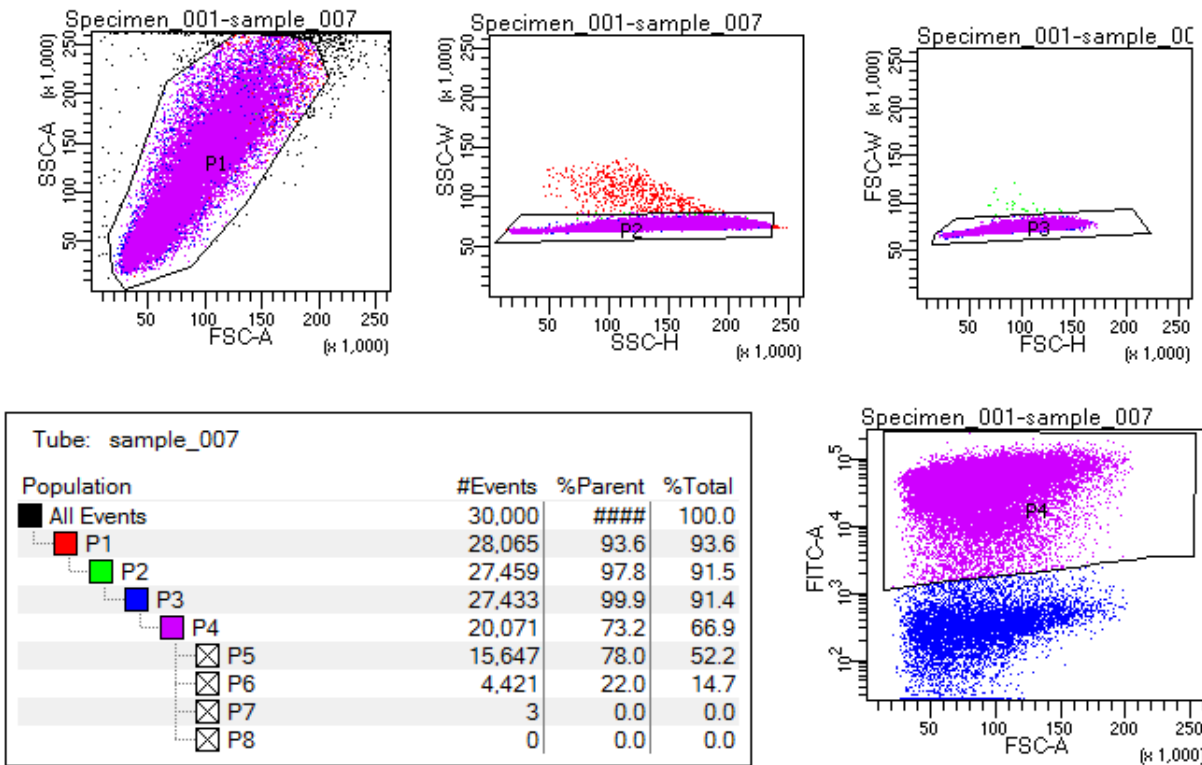
Experiment Name:	tstarr FITC PE tite-seq
Specimen Name:	Specimen_001
Tube Name:	sample_006
Record Date:	Jun 24, 2021 3:55:39 PM
SOP:	fhrc
GUID:	9f003c02-3a8f-4371-82f5-44a3...

Population	#Events	%Parent	PE-A Min	PE-A Max
P5	5,105	25.7	-135	136
P6	14,279	71.8	136	2,000
P7	495	2.5	2,000	23,998
P8	0	0.0	####	####



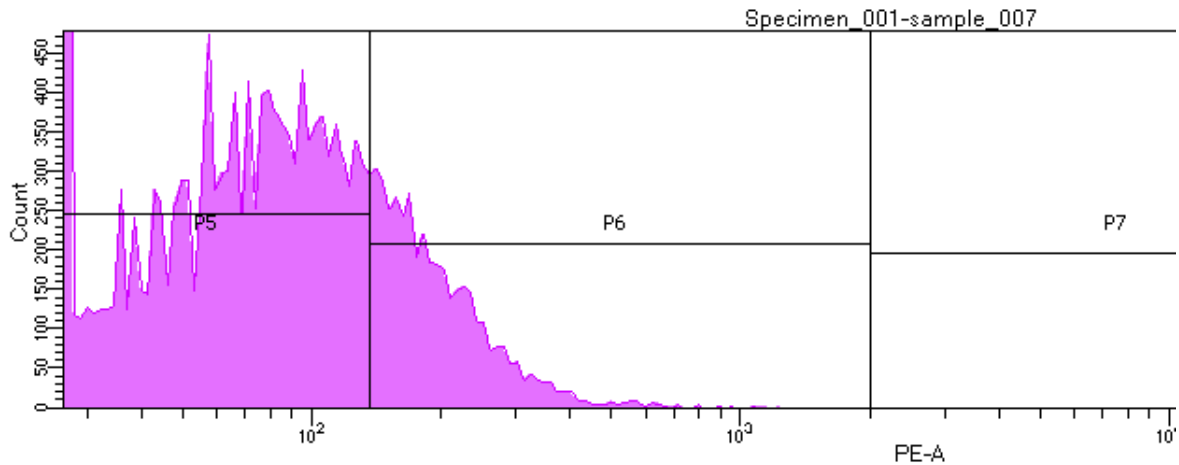
# BD FACSDiva 8.0.2



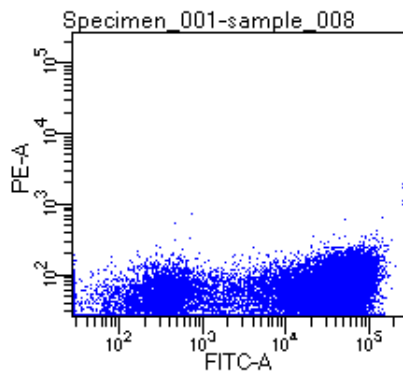
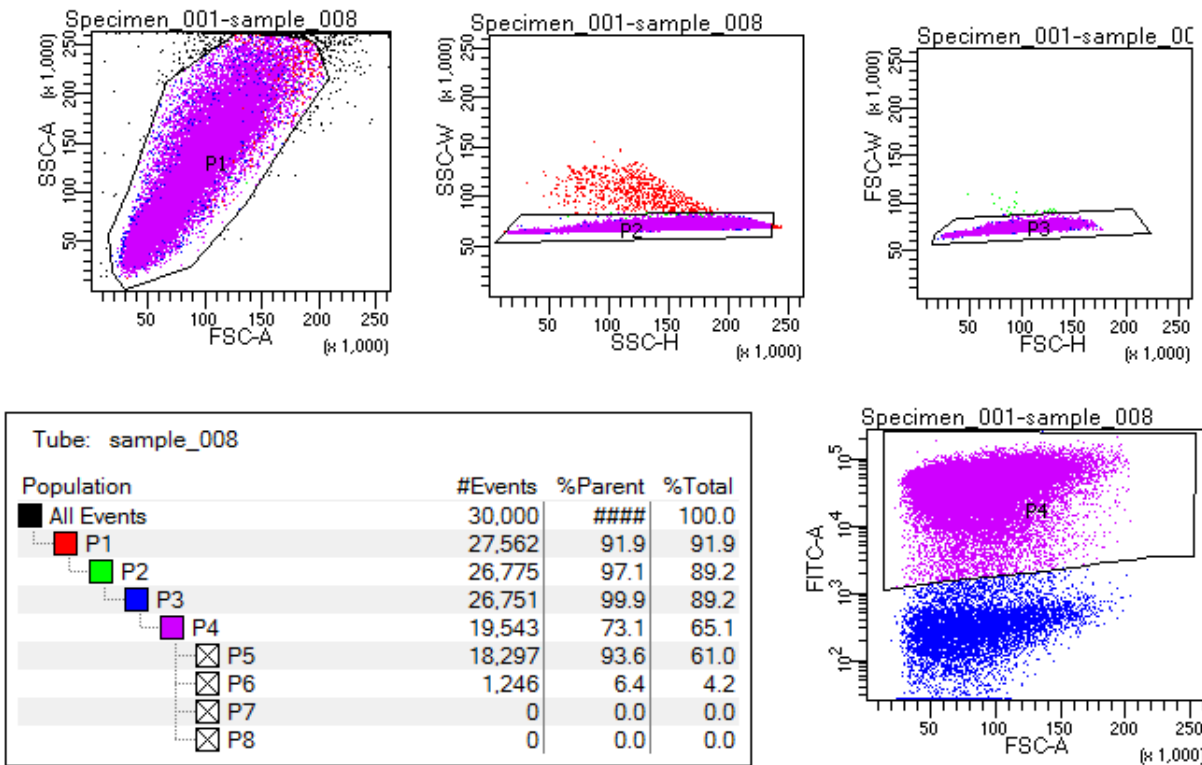
Experiment Name:	tstarr FITC PE tite-seq
Specimen Name:	Specimen_001
Tube Name:	sample_007
Record Date:	Jun 24, 2021 4:10:46 PM
SOP:	fhrc
GUID:	8bd4bd34-f939-4895-9a48-b5a...

Population	#Events	%Parent	PE-A Min	PE-A Max
P5	15,647	78.0	-113	136
P6	4,421	22.0	136	1,813
P7	3	0.0	2,246	3,140
P8	0	0.0	####	####



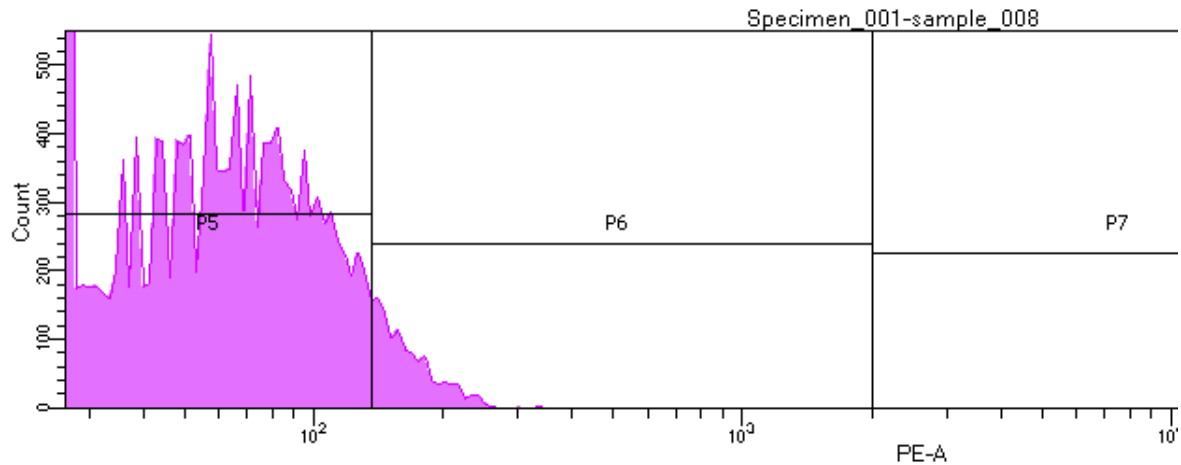
# BD FACSDiva 8.0.2



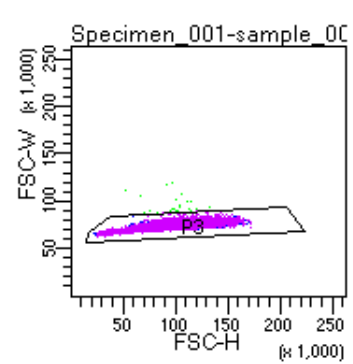
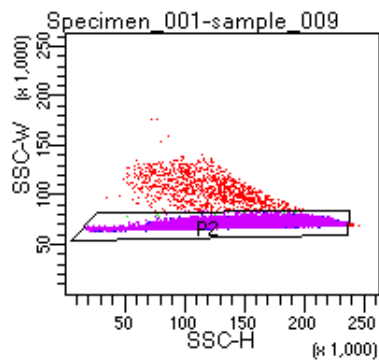
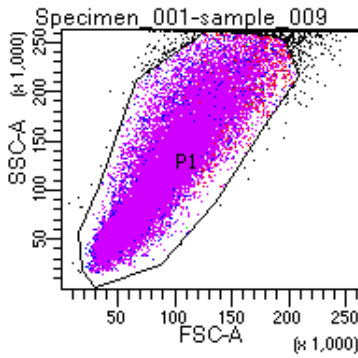
Experiment Name:	tstarr FITC PE tite-seq
Specimen Name:	Specimen_001
Tube Name:	sample_008
Record Date:	Jun 24, 2021 4:32:48 PM
SOP:	fhrc
GUID:	584216cb-6bb1-478b-83f7-03b...

Population	#Events	%Parent	PE-A Min	PE-A Max
P5	18,297	93.6	-119	136
P6	1,246	6.4	136	641
P7	0	0.0	####	####
P8	0	0.0	####	####

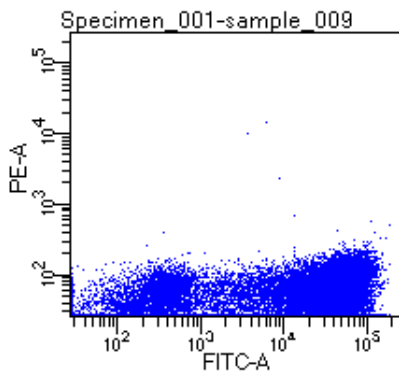
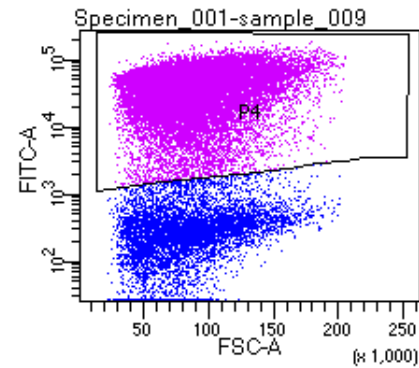


# BD FACSDiva 8.0.2



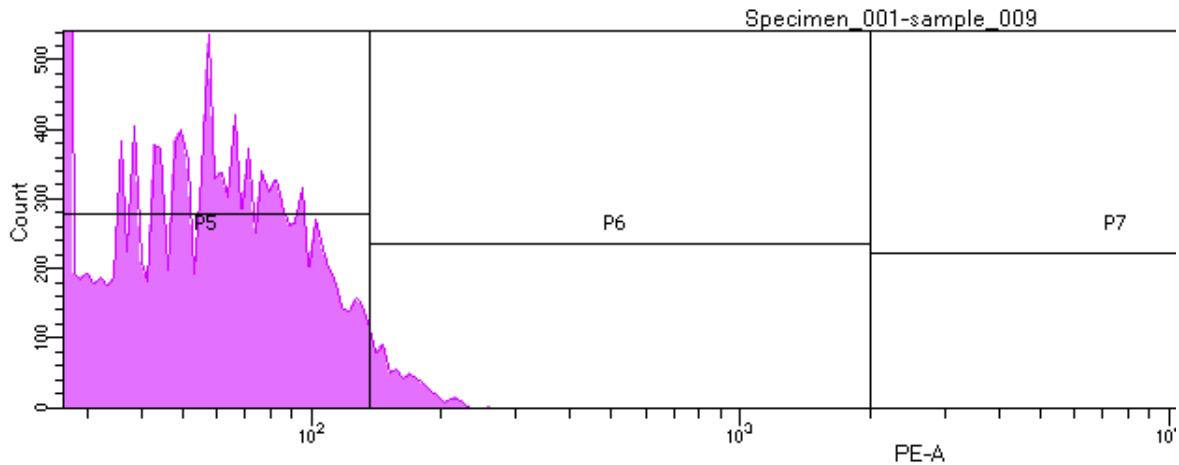
Tube: sample\_009

Population	#Events	%Parent	%Total
All Events	30,000	####	100.0
P1	27,567	91.9	91.9
P2	26,552	96.3	88.5
P3	26,527	99.9	88.4
P4	19,624	74.0	65.4
P5	18,950	96.6	63.2
P6	671	3.4	2.2
P7	3	0.0	0.0
P8	0	0.0	0.0



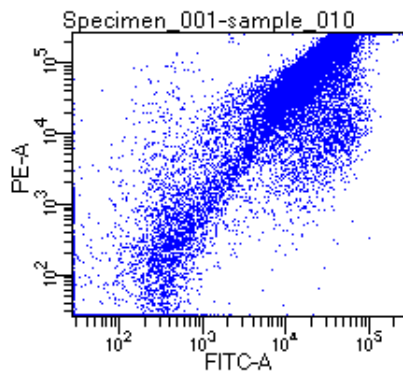
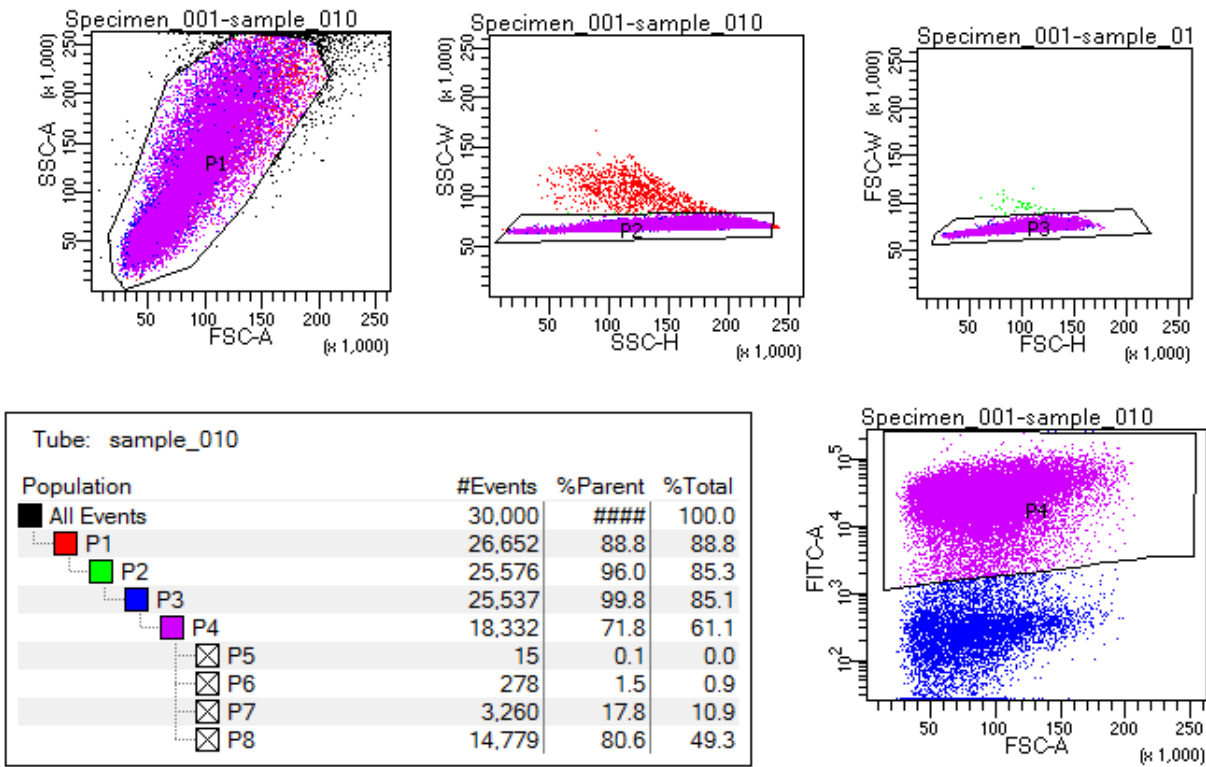
Experiment Name: tstarr FITC PE tite-seq  
 Specimen Name: Specimen\_001  
 Tube Name: sample\_009  
 Record Date: Jun 24, 2021 4:48:57 PM  
 SOP: fhrc  
 GUID: c672c9f-15f8-4c60-91a8-4045ff...

Population	#Events	%Parent	PE-A Min	PE-A Max
P5	18,950	96.6	-165	136
P6	671	3.4	136	662
P7	3	0.0	2,319	14,789
P8	0	0.0	####	####





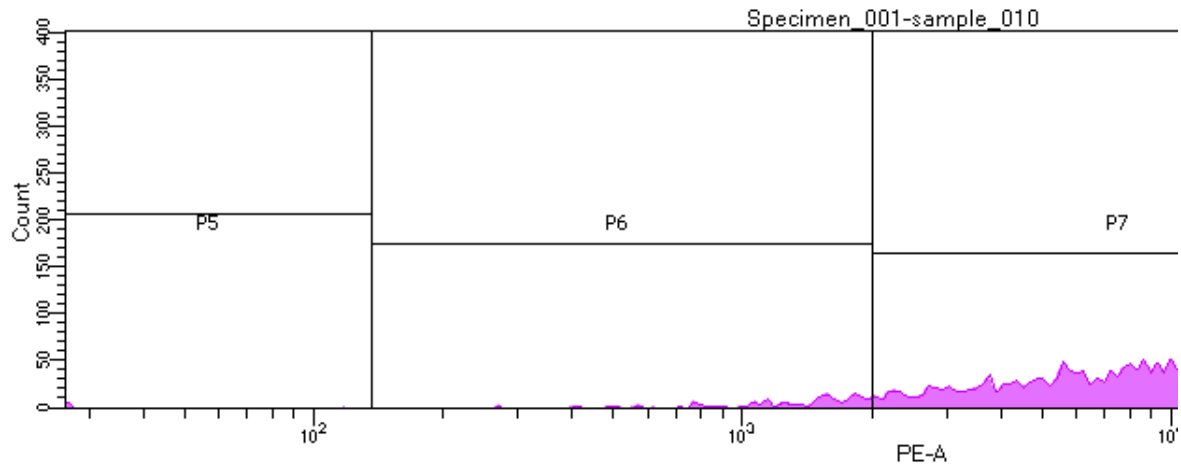
# BD FACSDiva 8.0.2



Experiment Name:	tstarr FITC PE tite-seq
Specimen Name:	Specimen_001
Tube Name:	sample_010
Record Date:	Jun 24, 2021 4:58:50 PM
SOP:	fhrc
GUID:	8572566d-fc9e-4801-889a-6c4...

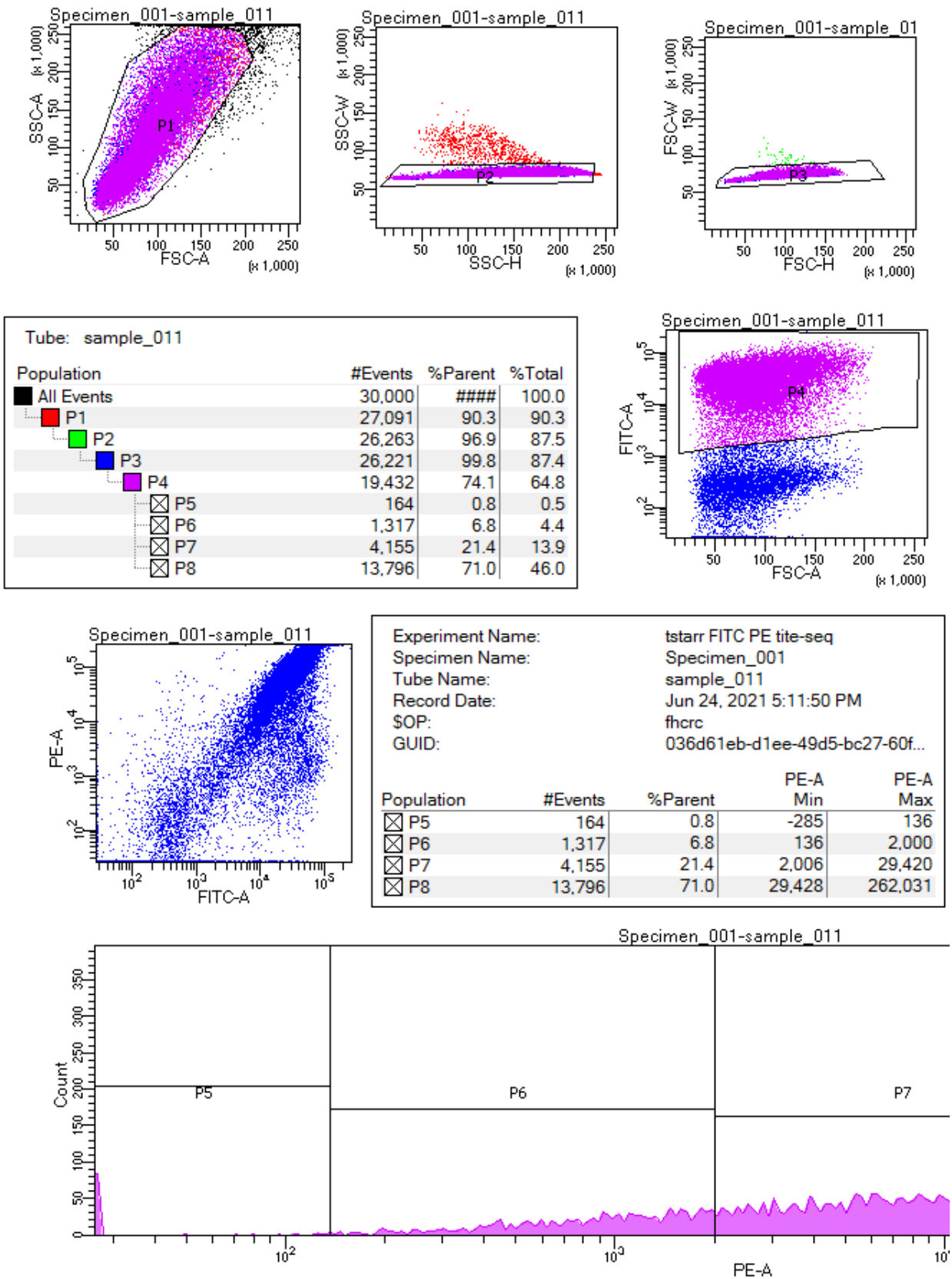
  

Population	#Events	%Parent	PE-A Min	PE-A Max
P5	15	0.1	-389	119
P6	278	1.5	178	1,997
P7	3,260	17.8	2,002	29,408
P8	14,779	80.6	29,424	262,130

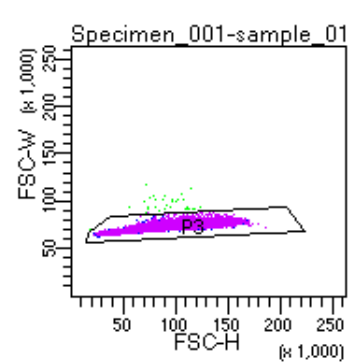
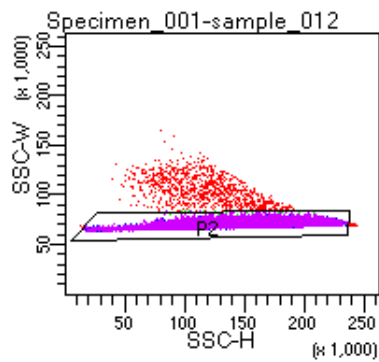
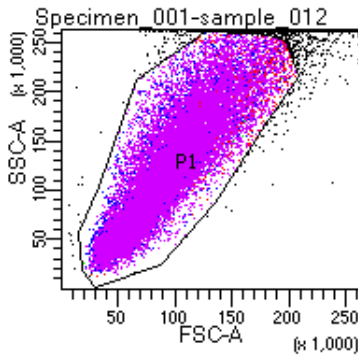




# BD FACSDiva 8.0.2

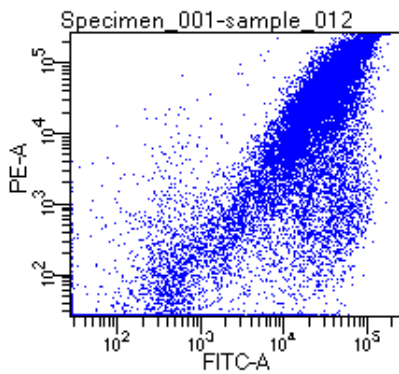
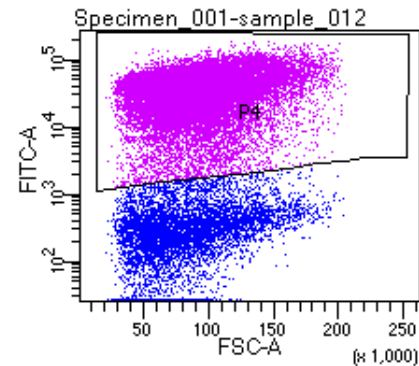


# BD FACSDiva 8.0.2



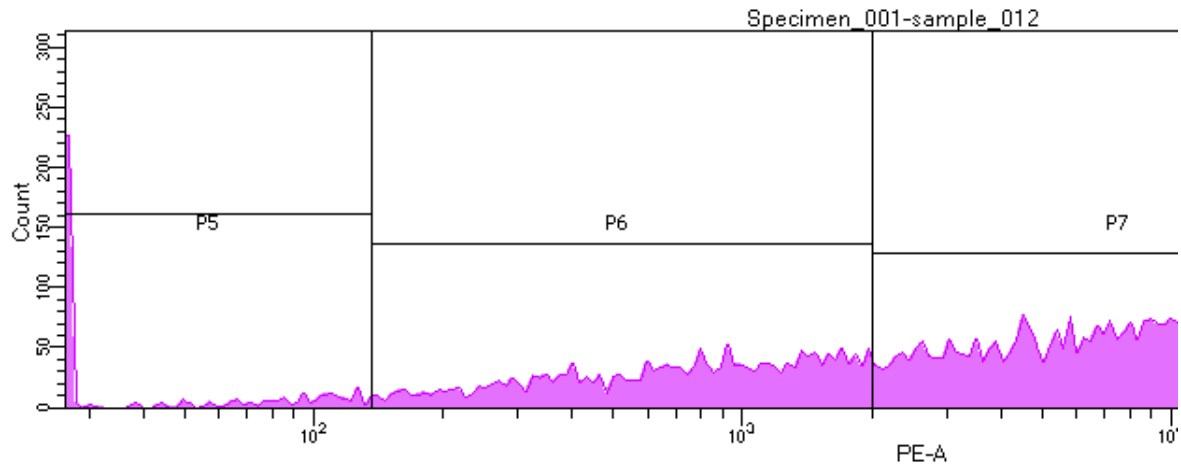
Tube: sample\_012

Population	#Events	%Parent	%Total
All Events	30,000	####	100.0
P1	27,054	90.2	90.2
P2	26,055	96.3	86.9
P3	26,023	99.9	86.7
P4	19,293	74.1	64.3
P5	499	2.6	1.7
P6	2,202	11.4	7.3
P7	5,566	28.8	18.6
P8	11,026	57.2	36.8

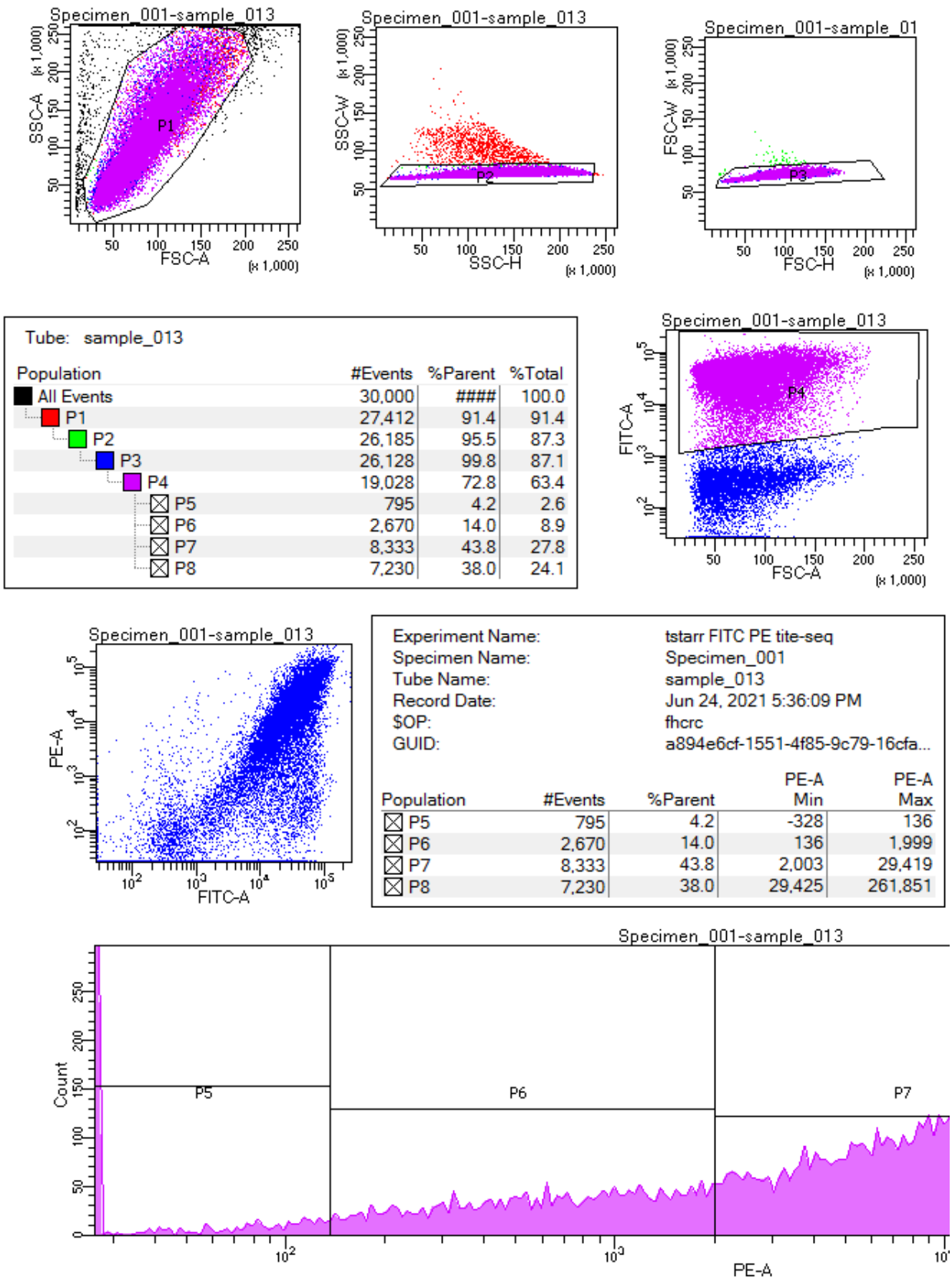


Experiment Name: tstarr FITC PE tite-seq  
 Specimen Name: Specimen\_001  
 Tube Name: sample\_012  
 Record Date: Jun 24, 2021 5:24:46 PM  
 SOP: fhrcr  
 GUID: db3f0d35-b7e9-4179-ba14-3b7...

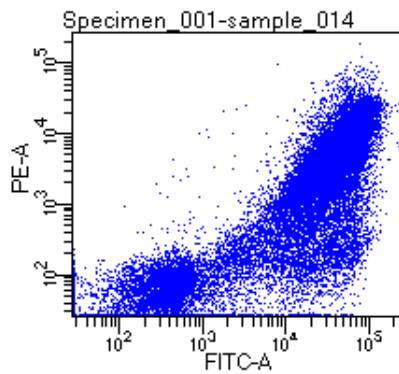
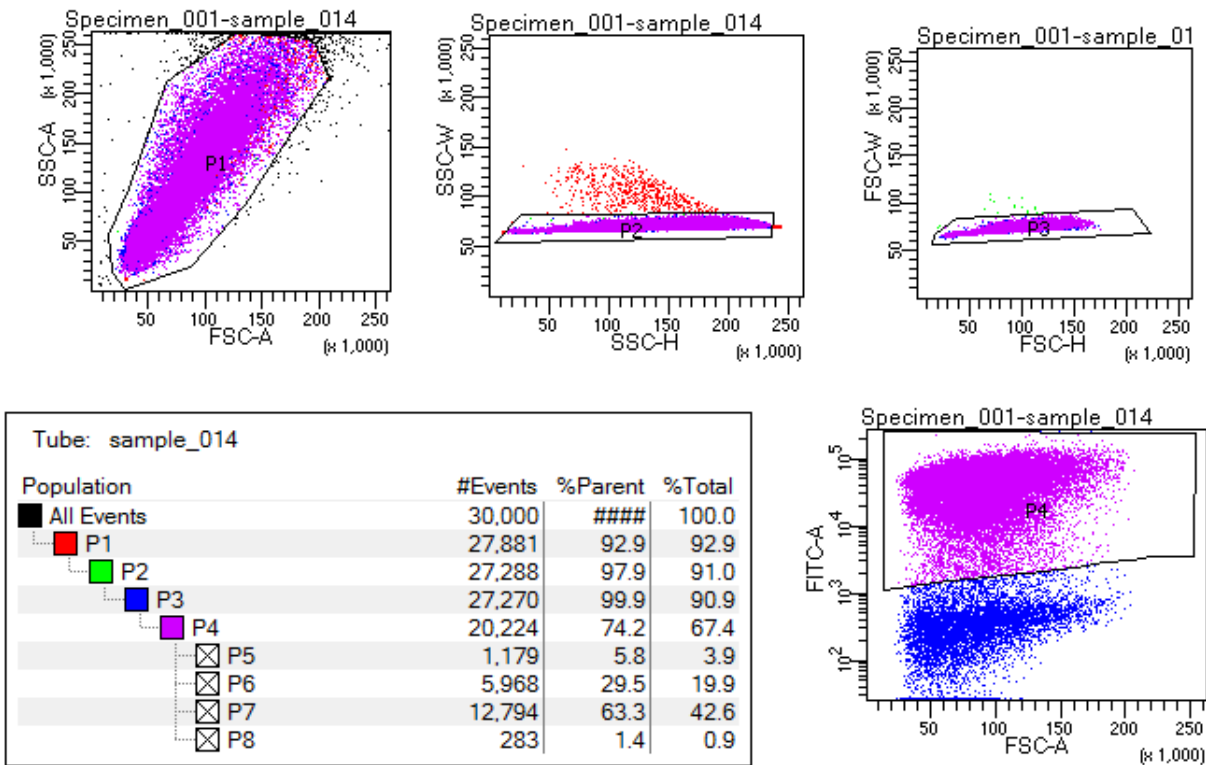
Population	#Events	%Parent	PE-A Min	PE-A Max
P5	499	2.6	-214	136
P6	2,202	11.4	136	1,998
P7	5,566	28.8	2,000	29,416
P8	11,026	57.2	29,441	261,968



# BD FACSDiva 8.0.2



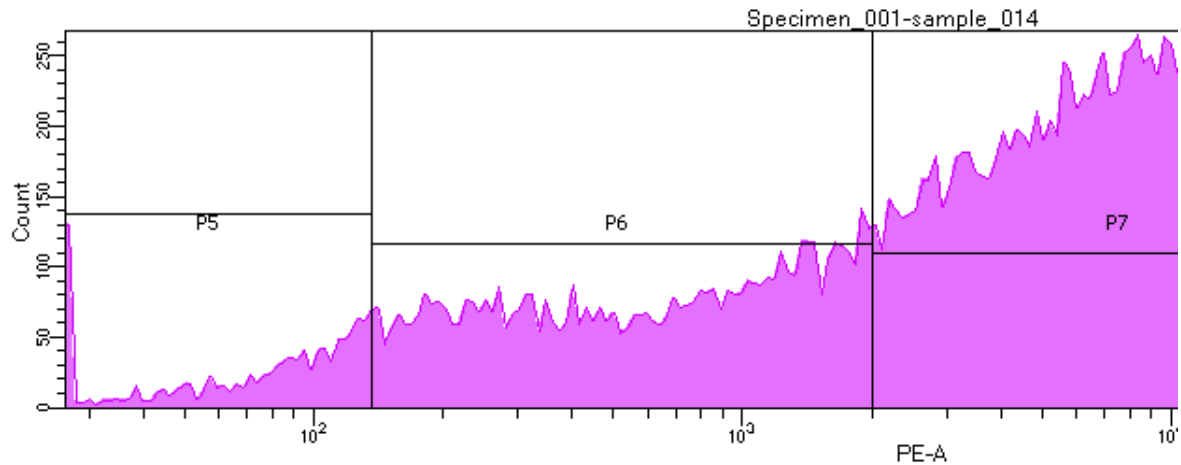
# BD FACSDiva 8.0.2



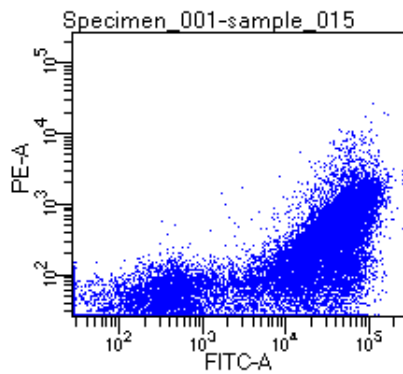
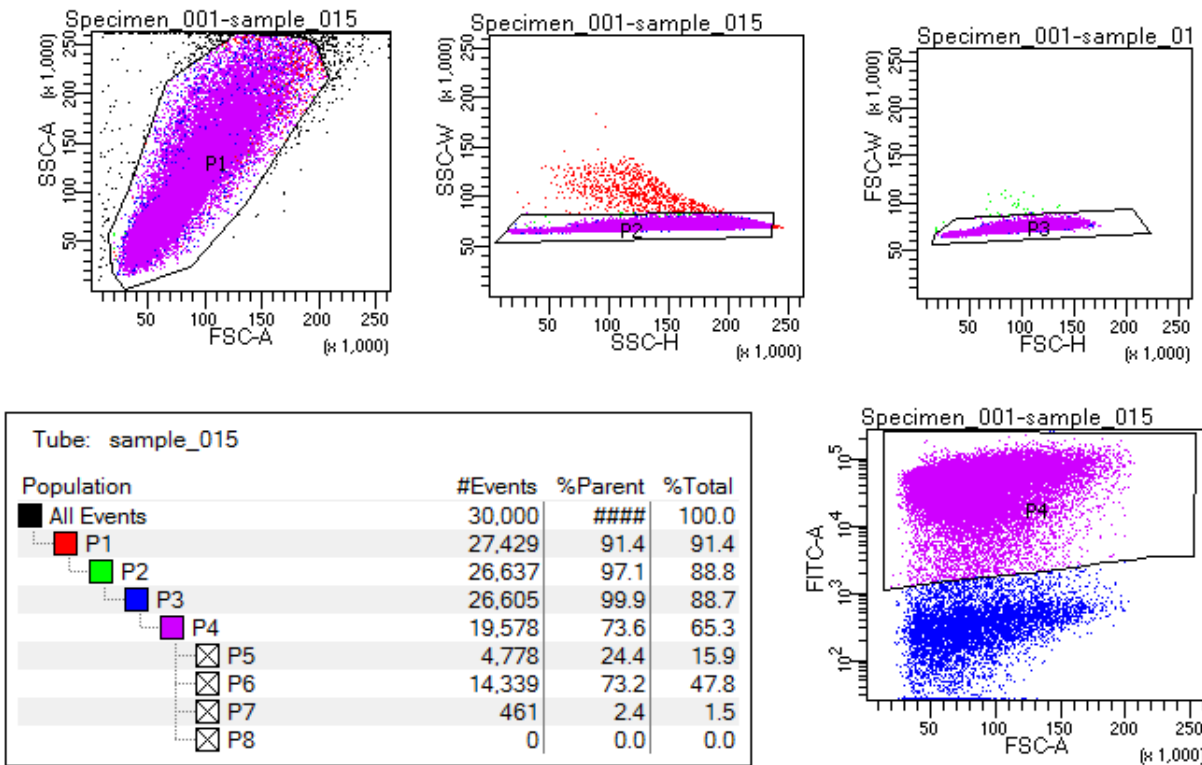
Experiment Name:	tstarr FITC PE tite-seq
Specimen Name:	Specimen_001
Tube Name:	sample_014
Record Date:	Jun 24, 2021 5:47:59 PM
SOP:	fhrc
GUID:	bfe20230-7550-47a5-bcf4-868b...

Population	#Events	%Parent	PE-A Min	PE-A Max
P5	1,179	5.8	-70	136
P6	5,968	29.5	136	1,998
P7	12,794	63.3	2,000	29,413
P8	283	1.4	29,423	191,197



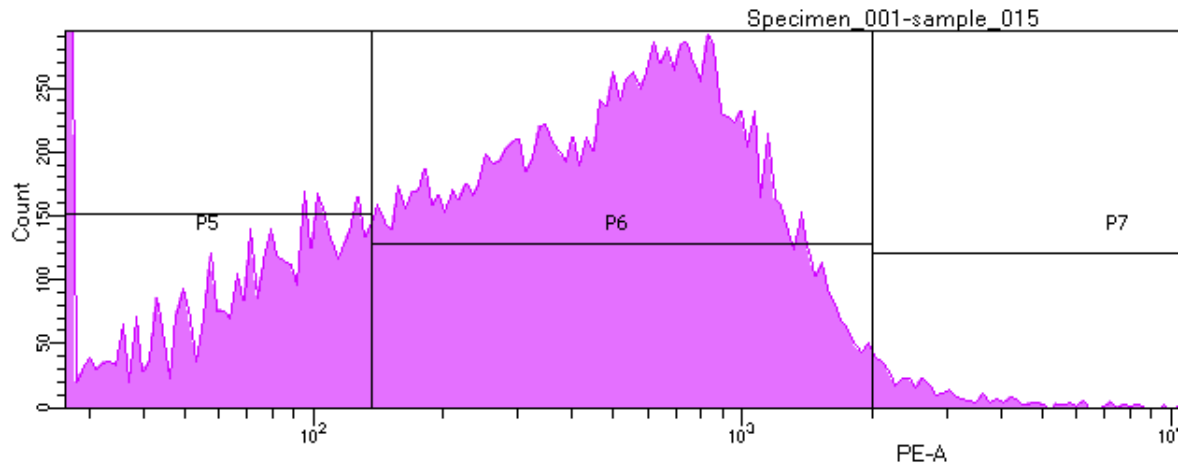
# BD FACSDiva 8.0.2



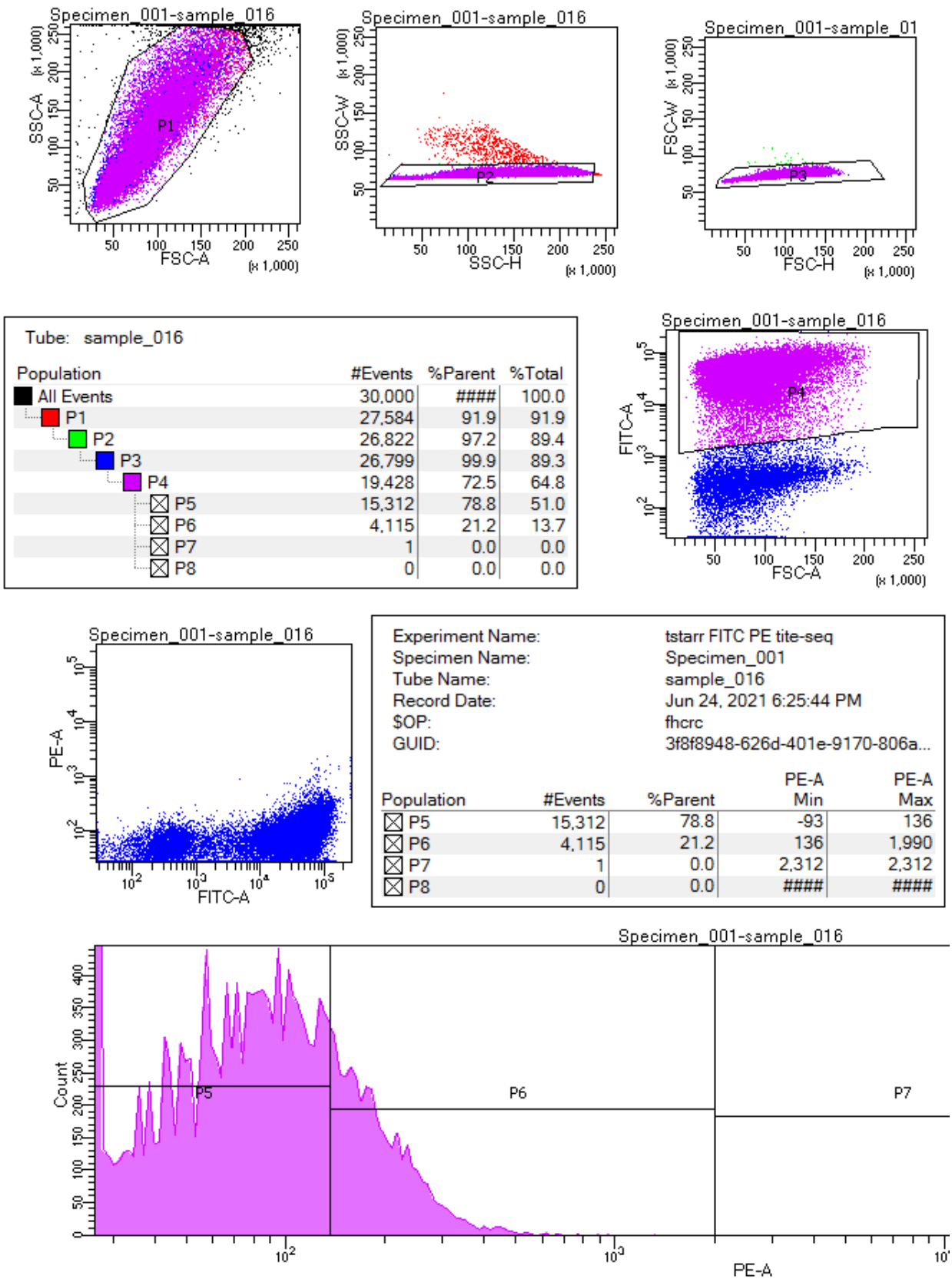
Experiment Name:	tstarr FITC PE tite-seq
Specimen Name:	Specimen_001
Tube Name:	sample_015
Record Date:	Jun 24, 2021 6:07:48 PM
SOP:	fhrc
GUID:	053963fa-9144-4638-9d81-2e2...

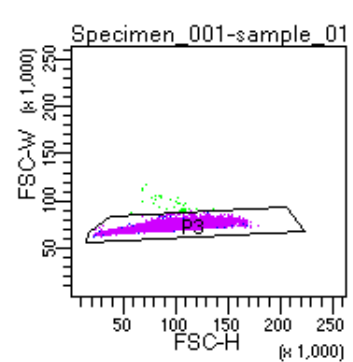
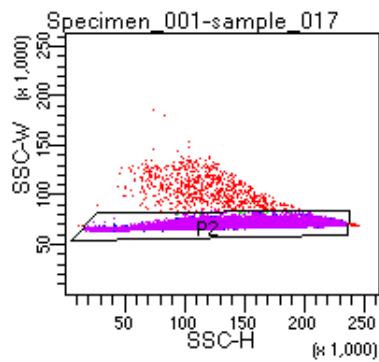
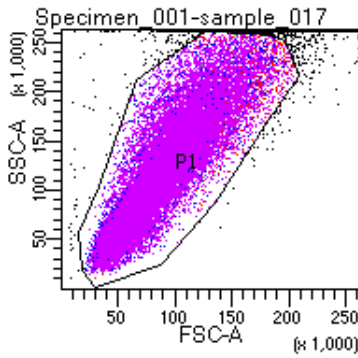
Population	#Events	%Parent	PE-A Min	PE-A Max
P5	4,778	24.4	-94	136
P6	14,339	73.2	136	2,000
P7	461	2.4	2,003	26,385
P8	0	0.0	####	####



# BD FACSDiva 8.0.2

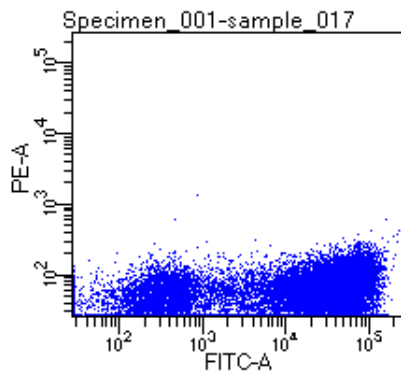
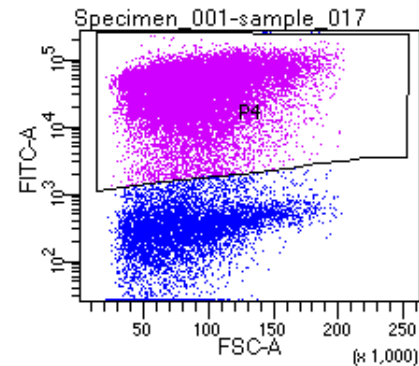


# BD FACSDiva 8.0.2



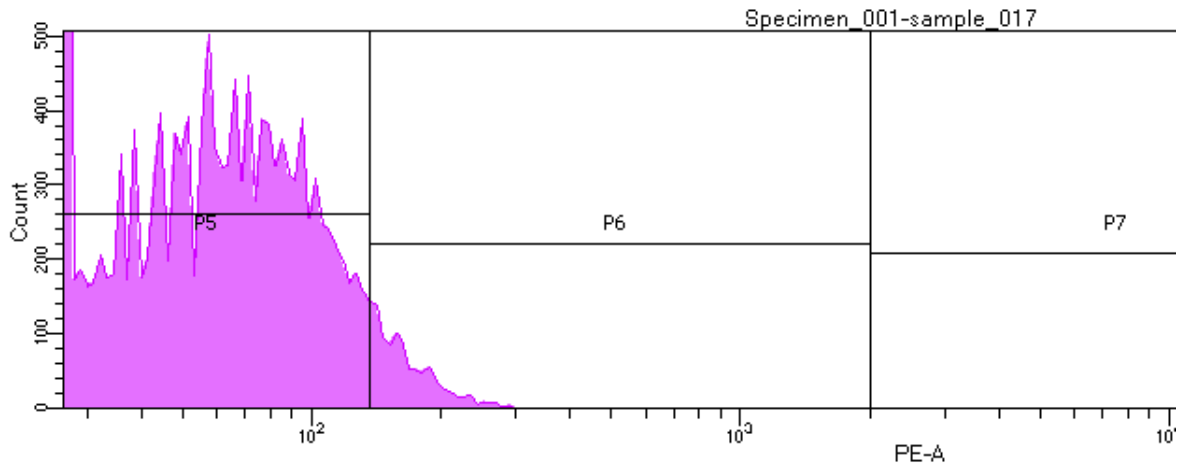
Tube: sample\_017

Population	#Events	%Parent	%Total
All Events	30,000	####	100.0
P1	27,707	92.4	92.4
P2	26,898	97.1	89.7
P3	26,861	99.9	89.5
P4	19,831	73.8	66.1
P5	18,796	94.8	62.7
P6	1,035	5.2	3.4
P7	0	0.0	0.0
P8	0	0.0	0.0



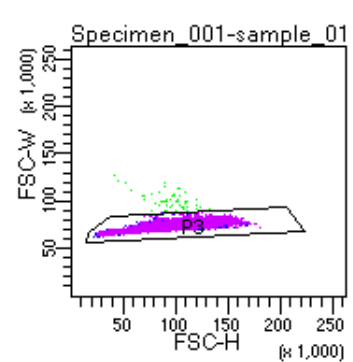
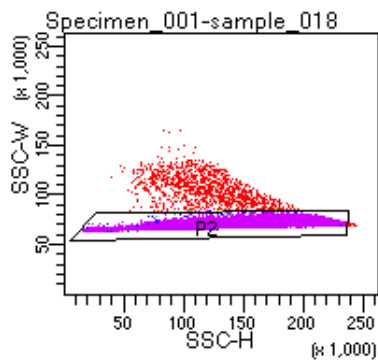
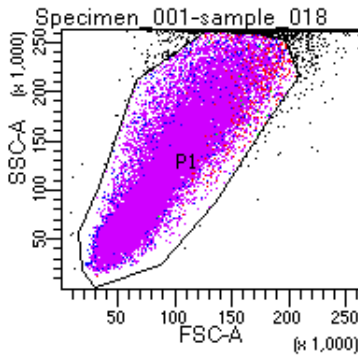
Experiment Name: tstarr FITC PE tite-seq  
 Specimen Name: Specimen\_001  
 Tube Name: sample\_017  
 Record Date: Jun 24, 2021 6:44:11 PM  
 SOP: fhrc  
 GUID: b0743c8c-4295-4617-a19c-5a7...

Population	#Events	%Parent	PE-A Min	PE-A Max
P5	18,796	94.8	-121	136
P6	1,035	5.2	136	616
P7	0	0.0	####	####
P8	0	0.0	####	####



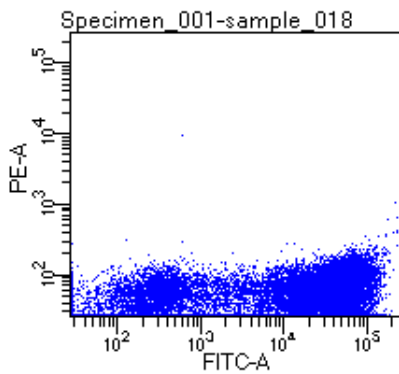
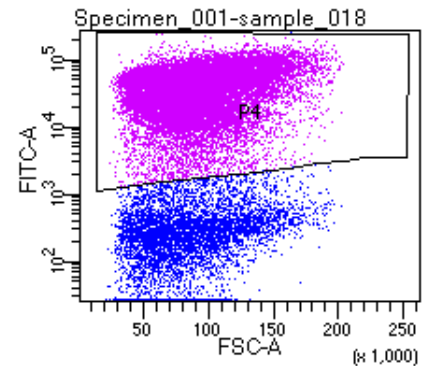


# BD FACSDiva 8.0.2



Tube: sample\_018

Population	#Events	%Parent	%Total
All Events	30,000	####	100.0
P1	26,600	88.7	88.7
P2	25,368	95.4	84.6
P3	25,314	99.8	84.4
P4	18,873	74.6	62.9
P5	18,282	96.9	60.9
P6	591	3.1	2.0
P7	0	0.0	0.0
P8	0	0.0	0.0



Experiment Name: tstarr FITC PE tite-seq  
 Specimen Name: Specimen\_001  
 Tube Name: sample\_018  
 Record Date: Jun 24, 2021 6:59:13 PM  
 SOP: fhrc  
 GUID: d34de341-d6b5-4428-a43a-06...

Population	#Events	%Parent	PE-A Min	PE-A Max
P5	18,282	96.9	-118	136
P6	591	3.1	136	1,075
P7	0	0.0	####	####
P8	0	0.0	####	####

