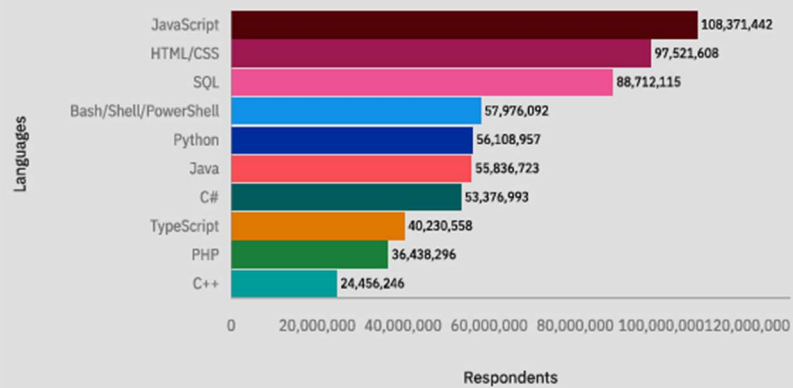
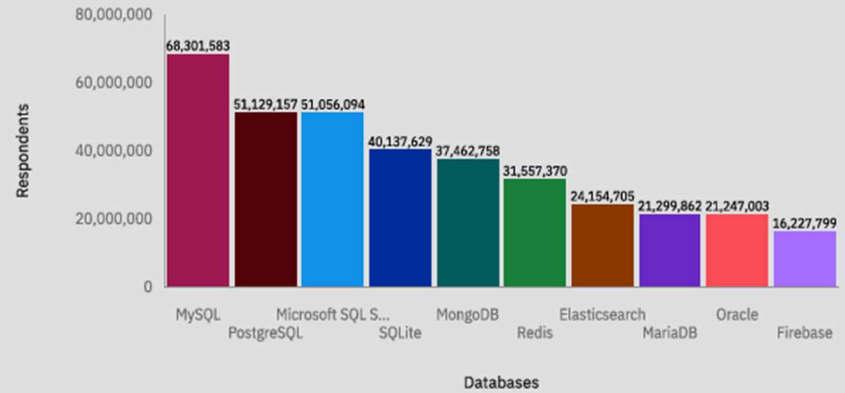


Current Technology Usage

Top 10 Languages Worked With



Top 10 Databases Worked With



Platforms worked with



WebFrames worked with

WebFrameWorkedW...



WebFrameWorkedWith

(no value)

ASP.NET

Angular/Angular.js

Django

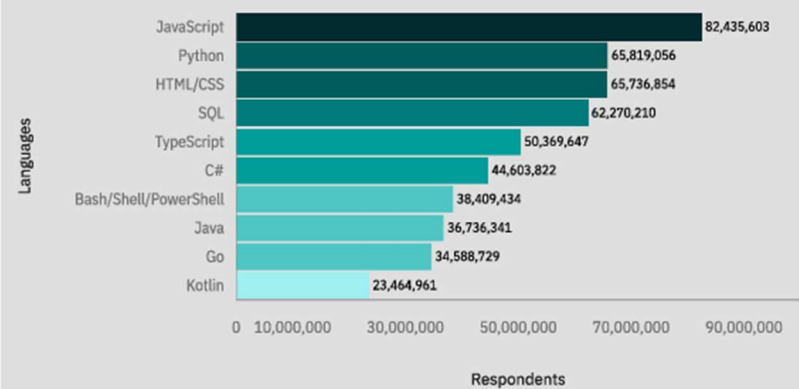
Drupal

Express

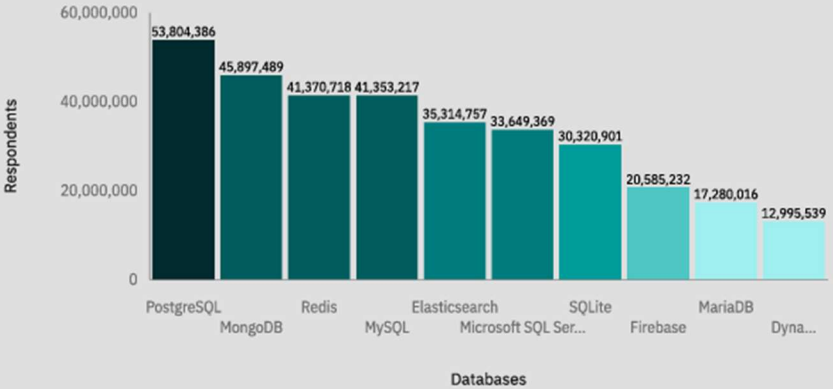


Future Technology Trend

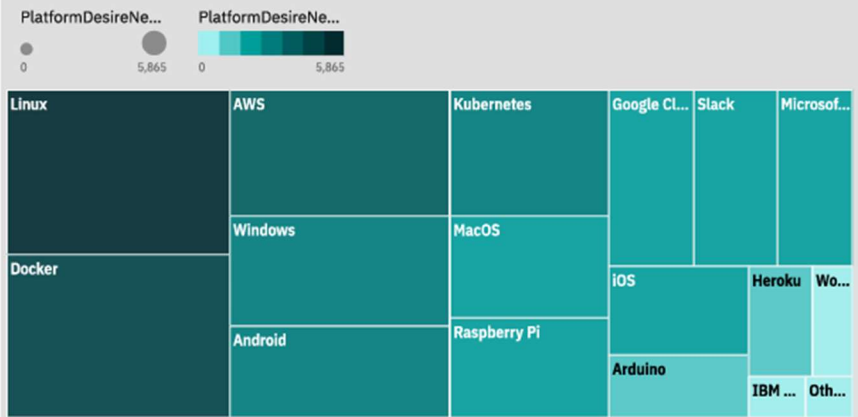
Top 10 Desired Languages for Next Year



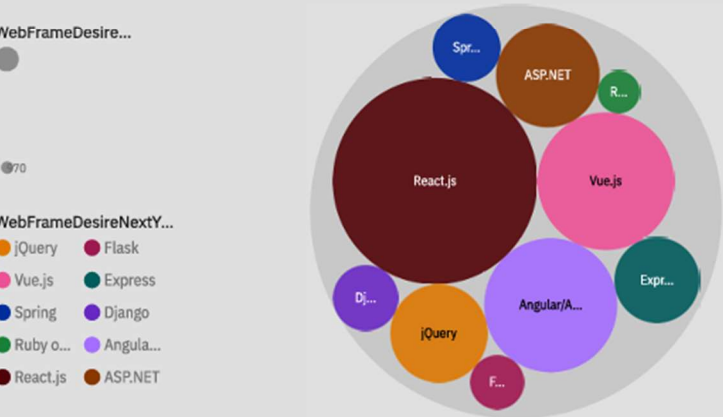
Top 10 Desired Databases for Next Year



Desired Platforms for Next Year



Top 10 Desired Web Frames for Next Year



Respondents classified by gender

Gender

- Woman
- Man

Gender	Percentage
Man	93.5%
Woman	6.5%

Respondent count for countries

Respondent (Cou...)

Country

- Australia
- Israel
- Austria
- Iran
- United Arab Emirates
- Hungary
- Mexico

© Mapbox © OpenStreetMap

Respondent count by Age

Age	Respondents
16	3
17	6
18	29
19	109
20	203
21	406
22	581
23	679
24	738
25	722
26	738
27	787
28	722
29	651
30	531
31	489
32	395
33	483
34	393
35	308
36	232
37	187
38	162
39	136
40	95
41	66
42	64
43	57
44	32
45	13
46	11
47	12
48	10
49	5
50	7
51	2
52	1
53	1
54	1
55	1
56	1
57	1
58	1
59	1
60	1
61	1
62	1
63	1
64	1
65	1
66	1
67	1
68	1
69	1
70	1
71	1
72	1
73	1
74	1
75	1
76	1
77	1
78	1
79	1
80	1
81	1
82	1
83	1
84	1
85	1
86	1
87	1
88	1
89	1
90	1
91	1
92	1
93	1
94	1
95	1
96	1
97	1
98	1
99	1

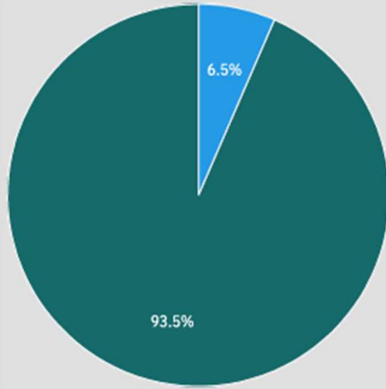
Respondent by Gender and Education Level

Gender

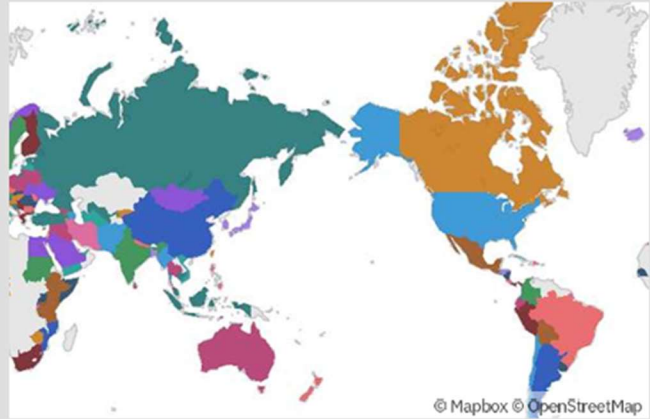
EdLevel

- (no value)
- Associate degree
- Bachelor's degree (BA, BS, B.Eng., ...)
- I never completed any formal edu...
- Master's degree (MA, MS, M.Eng., ...)
- Other doctoral degree (Ph.D, Ed.D., ...)
- Primary/elementary school
- Professional degree (JD, MD, etc.)
- Secondary school (e.g. American ...)

Gender	EdLevel	Count
Man	(no value)	5,341
	Associate degree	2,484
	Bachelor's degree (BA, BS, B.Eng., ...)	482
	I never completed any formal edu...	1,280
	Master's degree (MA, MS, M.Eng., ...)	
	Other doctoral degree (Ph.D, Ed.D., ...)	
	Primary/elementary school	
	Professional degree (JD, MD, etc.)	
Woman	(no value)	
	Associate degree	
	Bachelor's degree (BA, BS, B.Eng., ...)	
	I never completed any formal edu...	
	Master's degree (MA, MS, M.Eng., ...)	
	Other doctoral degree (Ph.D, Ed.D., ...)	
	Primary/elementary school	
	Professional degree (JD, MD, etc.)	



Respondent (Cou...



Age	Respondents
16	3
17	6
18	109
19	29
20	203
21	406
22	581
23	679
24	738
25	722
26	738
27	787
28	722
29	651
30	531
31	489
32	395
33	483
34	393
35	308
36	232
37	187
38	279
39	136
40	162
41	95
42	66
43	64
44	57
45	32
46	13
47	11
48	11
49	11
50	10
51	5
52	7
53	2
54	1
55	1
56	1
57	1
58	1
59	1
60	1
61	1
62	1
63	1
64	1
65	1
66	1
67	1
68	1
69	1
70	1
71	1
72	1
73	1
74	1
75	1
76	1
77	1
78	1
79	1
80	1
81	1
82	1
83	1
84	1
85	1
86	1
87	1
88	1
89	1
90	1
91	1
92	1
93	1
94	1
95	1
96	1
97	1
98	1
99	1

Gender

Gender	(no value)	Associate degree	Bachelor's degree (BA, BS, B.Eng., ...)	I never completed any formal edu...	Master's degree (MA, MS, M.Eng., ...)	Other doctoral degree (Ph.D, Ed.D....)	Primary/elementary school	Professional degree (JD, MD, etc.)	Secondary school (e.g. American ...)
Man	0	~200	5,341	0	2,484	~100	0	482	1,280
Woman	0	~100	~400	0	~100	~100	0	~100	~100

EdLevel

- (no value)
- Associate degree
- Bachelor's degree (BA, BS, B.Eng., ...)
- I never completed any formal edu...
- Master's degree (MA, MS, M.Eng., ...)
- Other doctoral degree (Ph.D, Ed.D....)
- Primary/elementary school
- Professional degree (JD, MD, etc.)
- Secondary school (e.g. American ...)