


## Microbiome Sample



## Metagenomics/Metatranscriptomics



QC and Contamination Removal



Taxonomic Profiling



Functional Profiling and Annotation



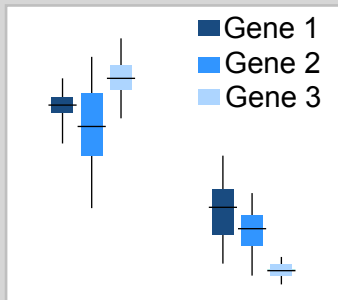
Annotated Gene Abundance Matrix



## WHAM! Exploratory Downstream Analysis

### Comparative Gene Abundance

Relative Expression

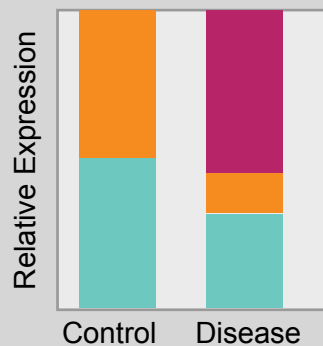


Control

Disease

### Species Contribution to Gene Abundance

Gene 1



Control

Disease

Species X

Species Z

Species Y

### Gene Abundance Pairwise Correlations

