

IPEDS Peer Report 2016-2017

*Office of Decision Support
University of Nevada, Las Vegas*

2018-10-05

Contents

Retention Rate	2
Graduation Rate	3
ACT Composite 25th Percentile	4
ACT Composite 75th Percentile	5
Total Undergraduate FTE	6

Retention Rate

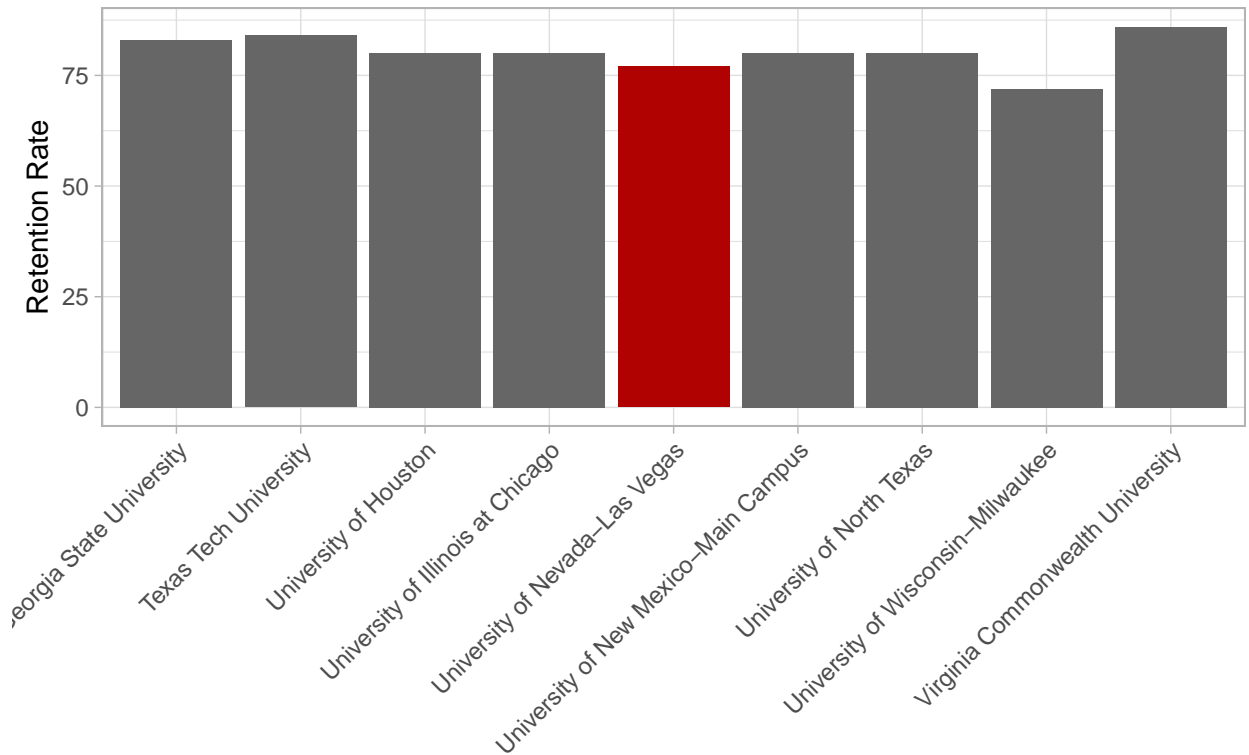


Table 1: Retention Rate

ID	Institution	Metric
182281	University of Nevada-Las Vegas	77
225511	University of Houston	80
145600	University of Illinois at Chicago	80
229115	Texas Tech University	84
234030	Virginia Commonwealth University	86
227216	University of North Texas	80
139940	Georgia State University	83
187985	University of New Mexico-Main Campus	80
240453	University of Wisconsin-Milwaukee	72

Graduation Rate

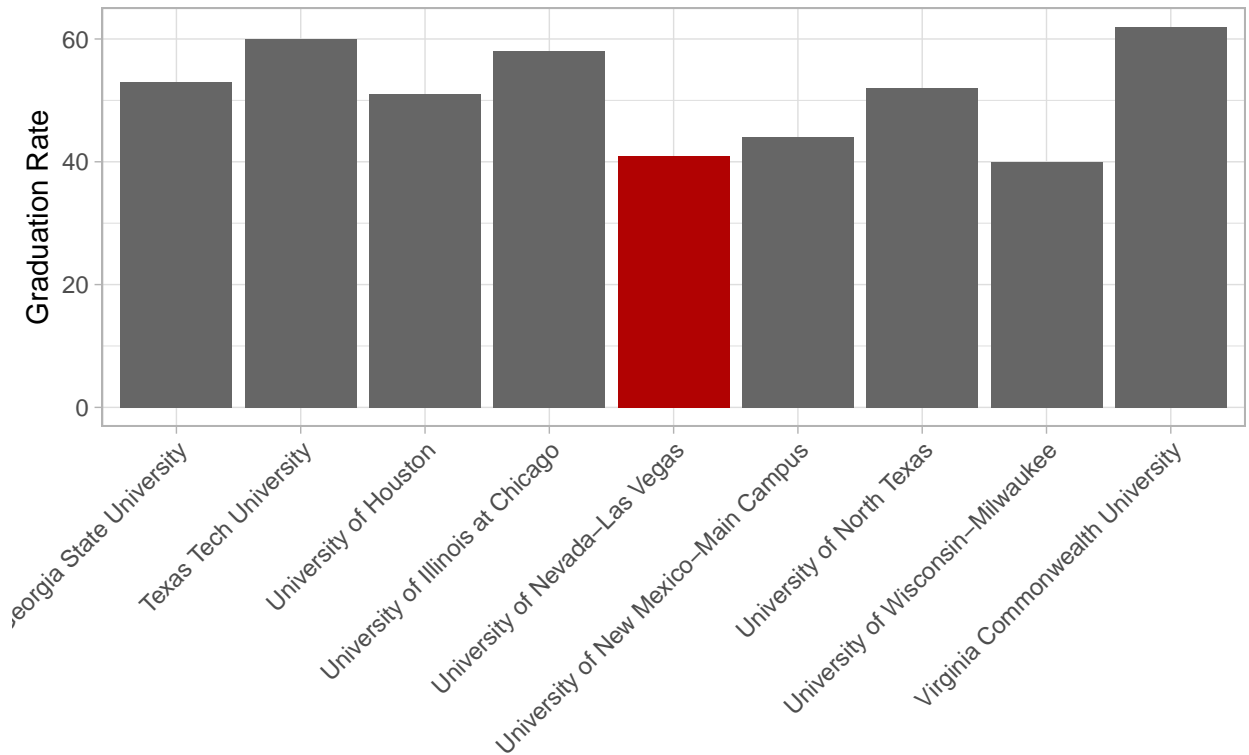


Table 2: Graduation Rate

ID	Institution	Metric
182281	University of Nevada-Las Vegas	41
225511	University of Houston	51
145600	University of Illinois at Chicago	58
229115	Texas Tech University	60
234030	Virginia Commonwealth University	62
227216	University of North Texas	52
139940	Georgia State University	53
187985	University of New Mexico-Main Campus	44
240453	University of Wisconsin-Milwaukee	40

ACT Composite 25th Percentile

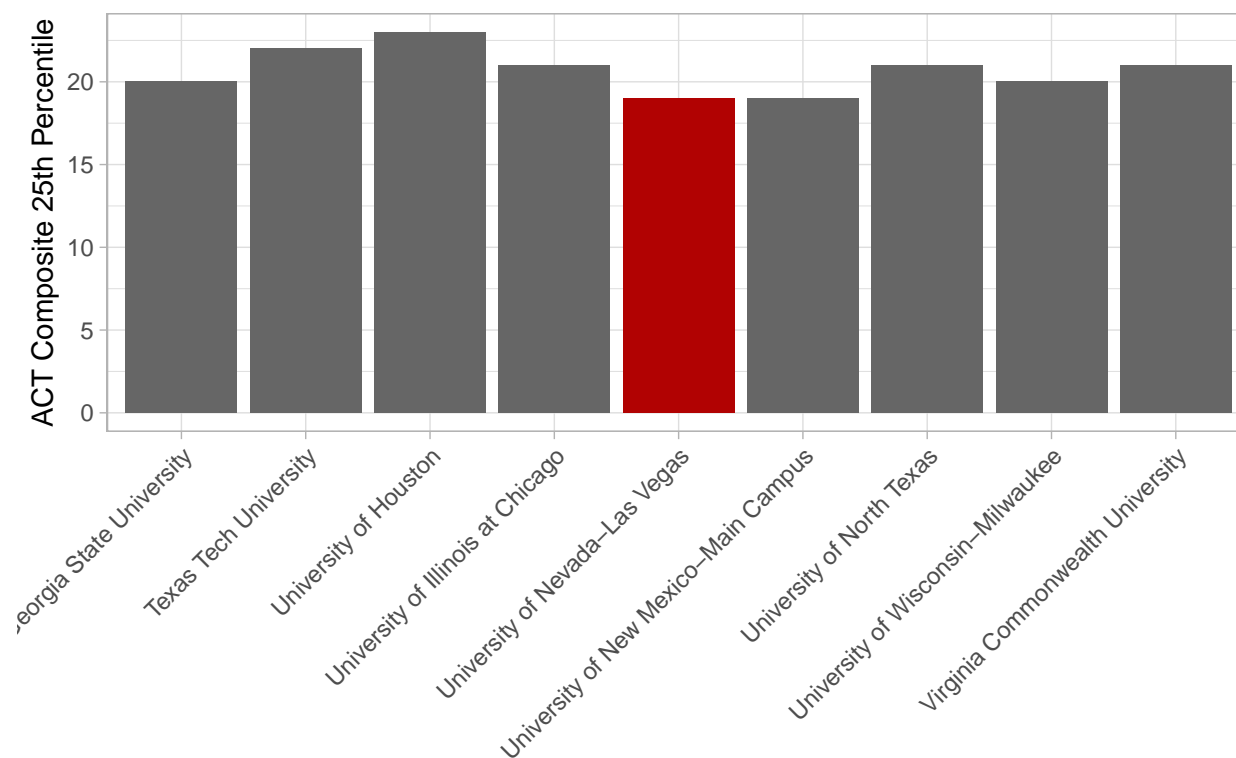


Table 3: ACT Composite 25th Percentile

ID	Institution	Metric
182281	University of Nevada-Las Vegas	19
225511	University of Houston	23
145600	University of Illinois at Chicago	21
229115	Texas Tech University	22
234030	Virginia Commonwealth University	21
227216	University of North Texas	21
139940	Georgia State University	20
187985	University of New Mexico-Main Campus	19
240453	University of Wisconsin-Milwaukee	20

ACT Composite 75th Percentile

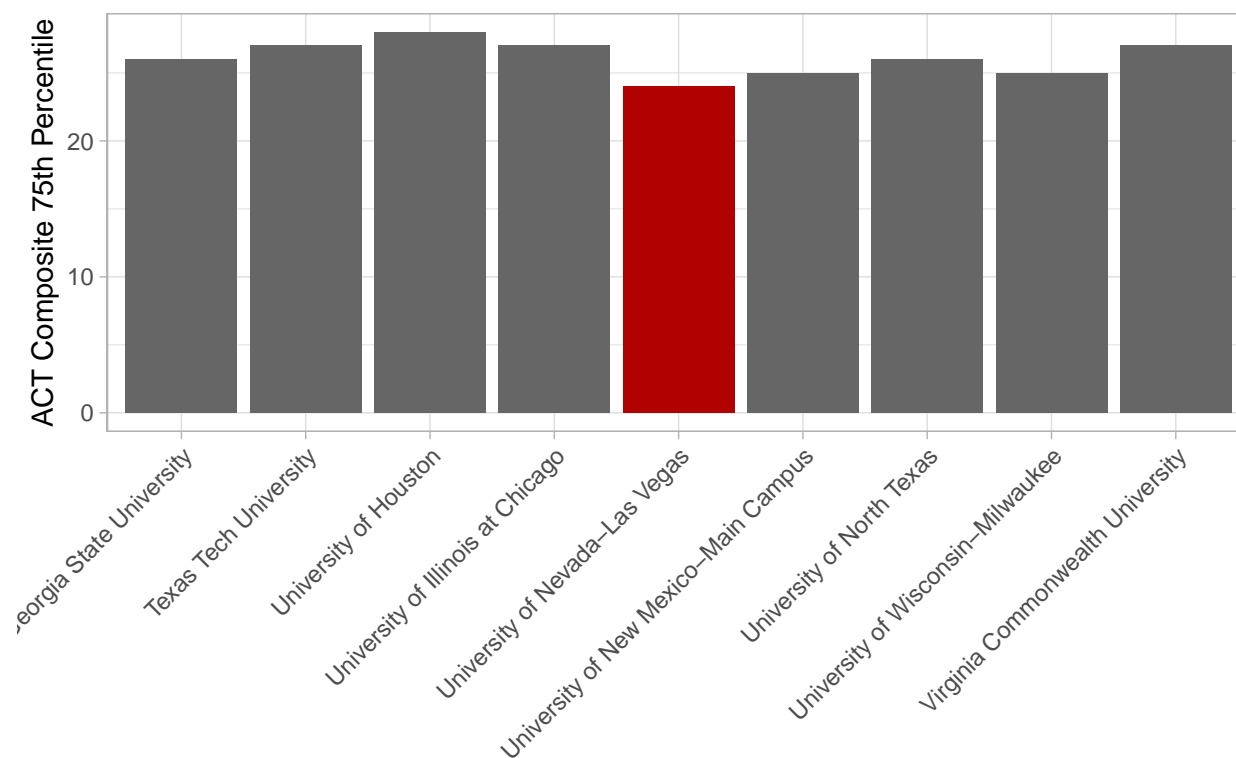


Table 4: ACT Composite 75th Percentile

ID	Institution	Metric
182281	University of Nevada-Las Vegas	24
225511	University of Houston	28
145600	University of Illinois at Chicago	27
229115	Texas Tech University	27
234030	Virginia Commonwealth University	27
227216	University of North Texas	26
139940	Georgia State University	26
187985	University of New Mexico-Main Campus	25
240453	University of Wisconsin-Milwaukee	25

Total Undergraduate FTE

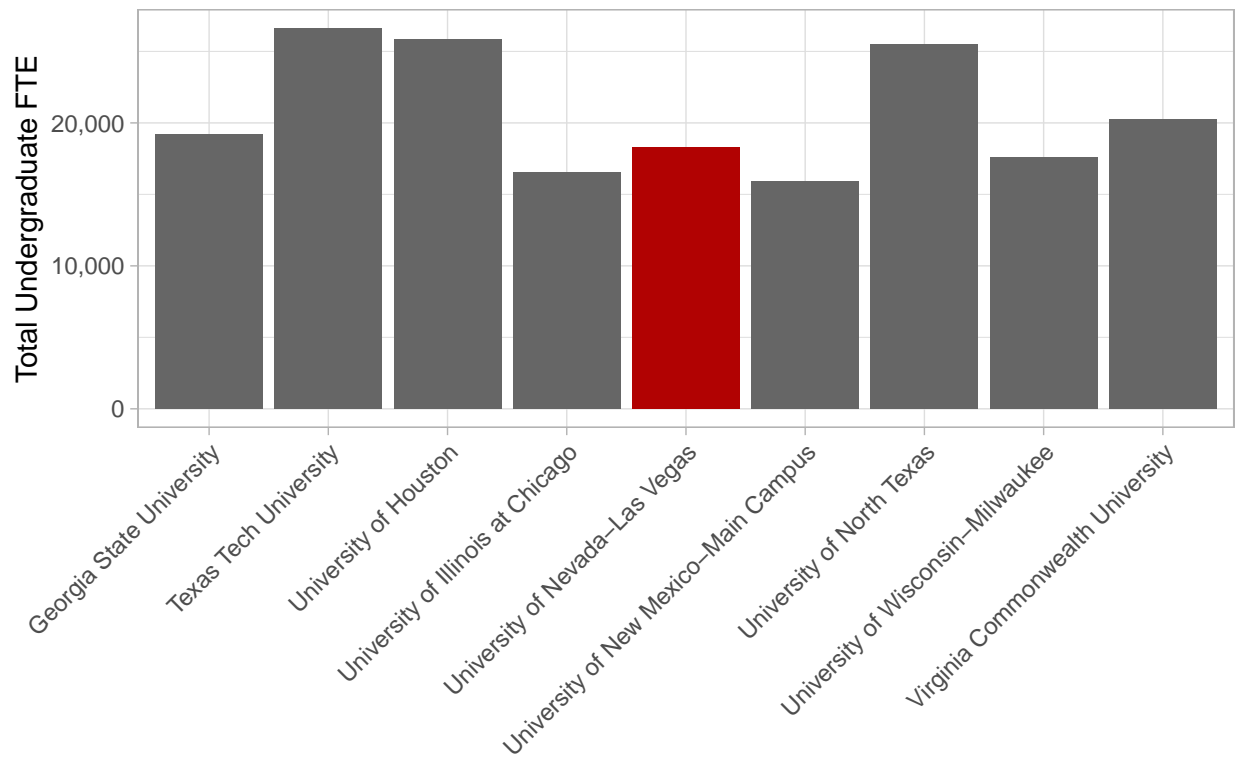


Table 5: Total Undergraduate FTE

ID	Institution	Metric
182281	University of Nevada-Las Vegas	18,322
225511	University of Houston	25,818
145600	University of Illinois at Chicago	16,517
229115	Texas Tech University	26,627
234030	Virginia Commonwealth University	20,264
227216	University of North Texas	25,486
139940	Georgia State University	19,208
187985	University of New Mexico-Main Campus	15,926
240453	University of Wisconsin-Milwaukee	17,598