

StockFlow



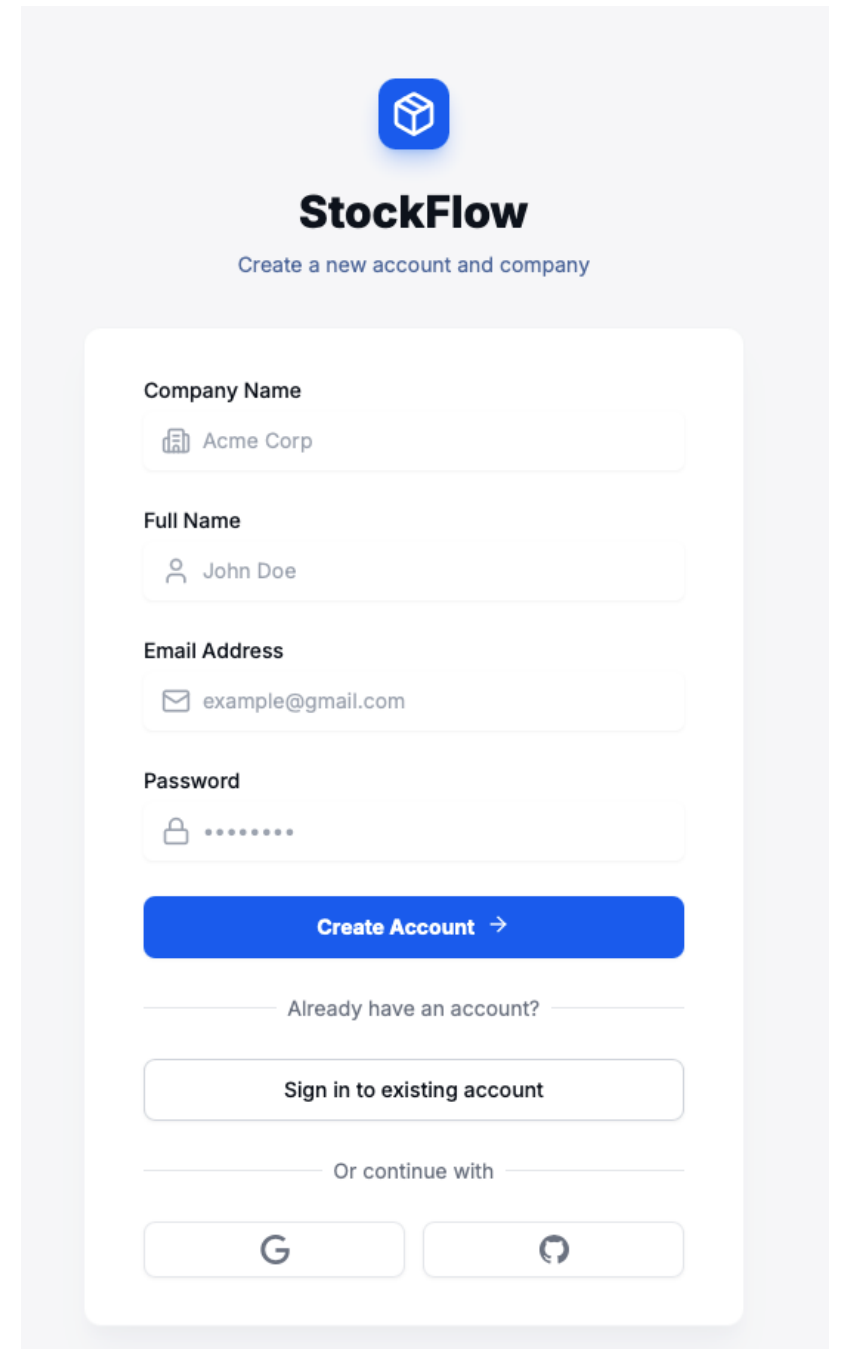
# StockFlow

- Es una Aplicación Web diseñada para el control de inventario de empresas pequeñas
- Permite añadir y eliminar productos del inventario
- Permite gestionar las facturas de los proveedores
- Tiene el apartado Historial en el que queda registrado toda la actividad
- En el apartado Settings podemos modificar todos los ajustes como una app web tradicional





# Inicio


- AL iniciar la app nos pedirá crear una cuenta de empresa en caso de que no tengamos una creada.





The image shows the login screen of the StockFlow app. At the top, there is a blue cube icon with a white 'S' inside, followed by the text 'StockFlow' in bold. Below this, a link says 'Create a new account and company'. The main form has four input fields: 'Company Name' with a building icon and 'Acme Corp' text, 'Full Name' with a person icon and 'John Doe' text, 'Email Address' with an envelope icon and 'example@gmail.com' text, and 'Password' with a lock icon and seven dots. A blue button labeled 'Create Account →' is below the password field. Below the button is a link 'Already have an account?'. A white button labeled 'Sign in to existing account' is below the link. At the bottom, there is a link 'Or continue with' followed by two buttons: one with a Google 'G' logo and another with a GitHub octocat logo.

  
**StockFlow**  
Create a new account and company

Company Name  
 Acme Corp

Full Name  
 John Doe

Email Address  
 example@gmail.com



Password  
 .....

Create Account →

Already have an account?

Sign in to existing account

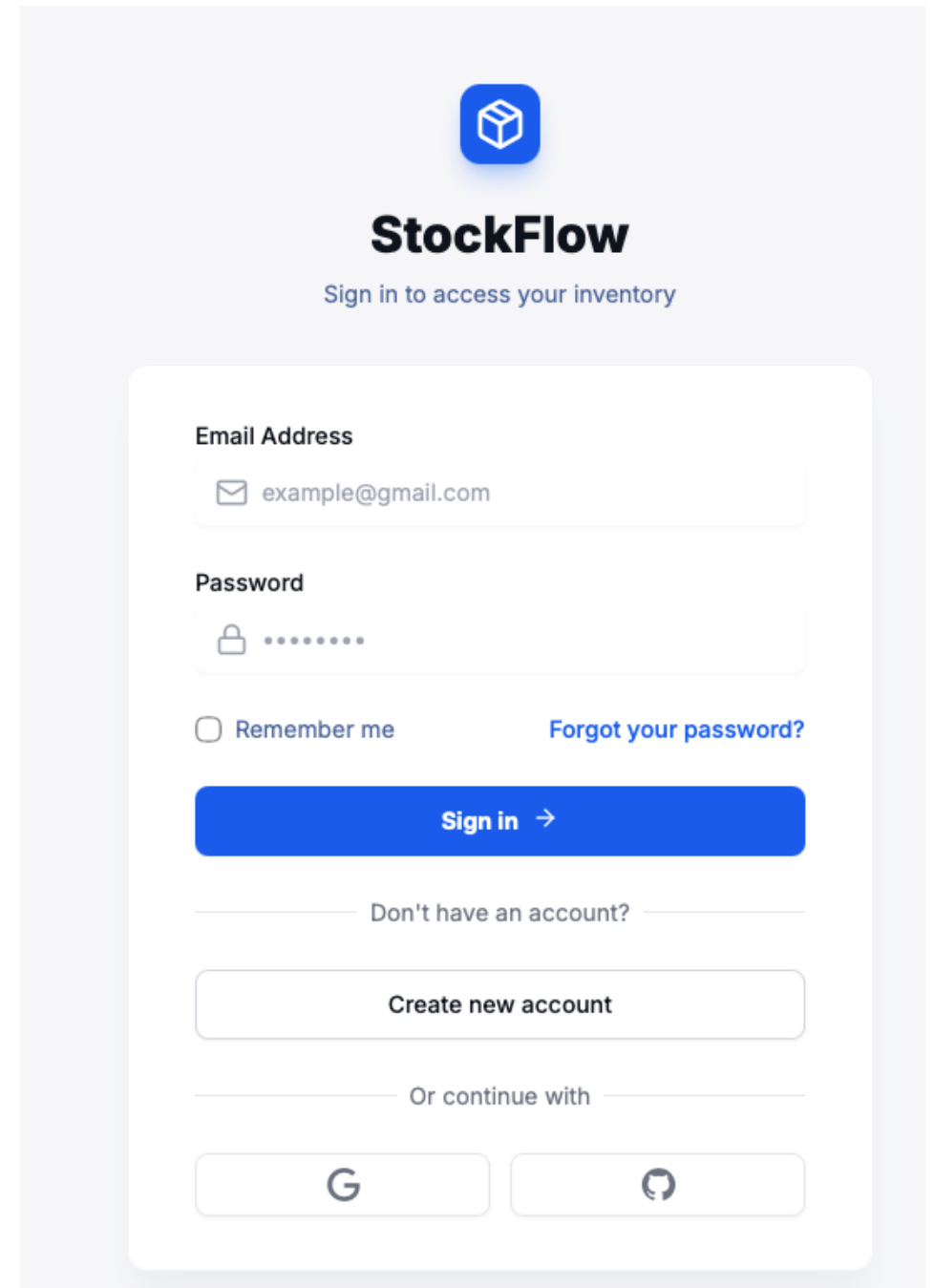
Or continue with



# Inicio

- En caso de tener la cuenta creada le daremos al botón “Sign in to existing account” y nos redireccionará a otra página para acceder con nuestras credenciales



The image shows a login interface for 'StockFlow'. At the top, there is a blue square icon with a white cube inside. Below the icon, the text 'StockFlow' is displayed in a bold, black font. Underneath the company name, the text 'Sign in to access your inventory' is shown in a smaller, blue font. The main login area is a white card with rounded corners. It contains two input fields: 'Email Address' with a placeholder 'example@gmail.com' and a password field with a lock icon and a series of dots. Below the password field, there is a checkbox labeled 'Remember me' and a link 'Forgot your password?'. A prominent blue button with the text 'Sign in →' is located below these options. Underneath the button, there is a link 'Don't have an account?'. Below this link is a button labeled 'Create new account'. At the bottom of the card, there is a section titled 'Or continue with' followed by two buttons: one with a Google 'G' logo and another with a GitHub octocat logo.

**StockFlow**  
Sign in to access your inventory

Email Address  
example@gmail.com

Password  
.....



☐ Remember me [Forgot your password?](#)

**Sign in →**

[Don't have an account?](#)

Create new account

Or continue with



# Página de inicio – Dashboard

- En la página de inicio tenemos un gráfico dinámico que nos muestra los tipos de productos que tenemos y su respectiva cantidad
- Tenemos el activity feed que es un resumen del historial
- También se encuentran unas tarjetas informativas que resumen los productos que están con stock bajo, el valor del inventario y los productos de diferentes tipos que tenemos.
- Nos permite añadir y eliminar productos
- Se muestran los productos que están fuera de stock

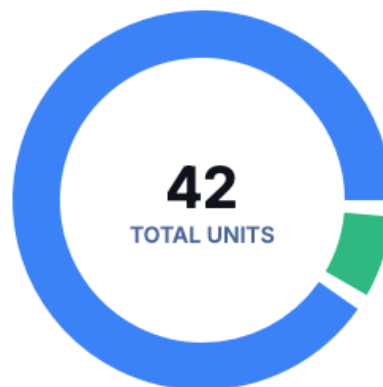


[Dashboard](#)[Inventory](#)[Invoices](#)[History](#)[Settings](#)[Support](#)

## Dashboard Overview

Welcome back, here's what's happening today.

### INVENTORY BY CATEGORY DISTRIBUTION



● Accessories (7%) ● Electronics (93%)



TOTAL PRODUCTS

2



INVENTORY VALUE

€435.00



Action Needed

LOW STOCK ITEMS

2

### ACTIVITY FEED



updated product [Example Product 2](#)

4 mins ago



updated product [Example Product 2](#)

5 mins ago



updated product [eee](#)

3 days ago



updated product [eee](#)

3 days ago



created product [eee](#)

3 days ago



processed sale [1 items](#)

10 days ago



updated product [Example product](#)

10 days ago

[VIEW FULL HISTORY](#)



Andrés  
Admin





Dashboard

Inventory

Invoices

History

Settings

Support

● Accessories (7%) ● Electronics (93%)



TOTAL PRODUCTS

2



INVENTORY VALUE

€435.00



Action Needed

LOW STOCK ITEMS

2

QUICK ACTIONS

Add Product

Create a new SKU listing



Register Sale

Process sales & update stock



Out of Stock Items

View All →

PRODUCT NAME

SKU

QTY

STATUS



All items are in stock!



Created product [eee](#)

3 days ago



processed sale [1 items](#)

10 days ago



updated product [Example product](#)

10 days ago

VIEW FULL HISTORY



Andrés  
Admin





# Inventory

- En este apartado tenemos todo el inventario de nuestra empresa
- Podemos añadir fotos a los productos, categorías, precios, unidades, fecha de entrada en el almacén y status.
- Cada producto tiene un SKU único que si no lo inserta el usuario se asigna aleatoriamente siempre (no puede ser idéntico a uno existente)
- Podemos filtrar los productos o buscarlos por nombre o SKU
- Podemos exportar la lista de productos en formato Excel o PDF
- Cada producto tiene un QR propio



Dashboard

Inventory

Invoices

History

Settings

Support

# Inventory List

Manage your products, prices, and stock in real-time.



[+ Add Product](#)

Category ▾

Status ▾

Sort by: Date ▾

Export

PRODUCT	CATEGORY	PRICE	UNITS	DATE ADDED	STATUS	ACTIONS
 <b>Example Product 2</b> SKU: SKU-6536	Accessories	€2.00	3	08-02-2026	Low Stock	
 <b>Example product</b> SKU: SKU-3849	Electronics	€11.00	39	01-02-2026	In Stock	

Showing 1 to 2 of 2 results

1



[Dashboard](#)[Inventory](#)[Invoices](#)[History](#)[Settings](#)[Support](#)[← Back to Inventory](#)

## Edit Product

Update the product details below.

**Product Name**

Example Product 2

**Date Added**

08/02/2026

**SKU Code**

Auto-generated if empty

SKU-6536

**Category**

Accessories

**Price per Unit**

€ 2.00

**Stock Quantity**

3

**Product Image**☒ **Product Preview**

Supported formats: JPG, PNG.

[Upload Image](#)**Product QR Code** **Scan to View**

Unique Identifier: SKU-6536

[Download PNG](#)**Description**

Optional

Add product details, size, material, etc.

[Cancel](#)[Save Changes](#)



# Edit Product

Update the product details below.

Product Name

Example Product 2

Date Added

08/02/2026



SKU Code

Auto-generated if empty

SKU-6536

Category

Accessories



Price per Unit

€ 2.00

Stock Quantity



3



Product Image

**Product Preview**

Supported formats: JPG, PNG.

[Upload Image](#)



Product QR Code

**Scan to View**

Unique Identifier: SKU-6536

[Download PNG](#)



Description

Optional

Add product details, size, material, etc.

Cancel

**Save Changes**



# Invoices

- Podemos crear y eliminar facturas
- Podemos verlas en la web en caso de que tengan un pdf o imagen adjunto.
- Se pueden descargar y editar una vez creadas
- Se pueden filtrar
- Al igual que los productos tienen un SKU único
- Se pueden buscar por nombre o SKU
- Se puede exportar una lista con todas las facturas en formato Excel o PDF





Dashboard

Inventory

Invoices

History

Settings

Support

## Invoices

Manage and track your expenses

Export

[+ Upload Invoice](#)

Sort by: Date

Filter

**P** **Prueba2** PAID  
2026-02-08 • #INV-AHBSRI

TOTAL AMOUNT  
**€12.00**



**P1** **Prueba 1** PENDING  
2026-02-08 • #INV-VOYBDE

TOTAL AMOUNT  
**€200.00**



**P3** **Prueba 3** PENDING  
2026-02-01 • #INV-T84NTE

TOTAL AMOUNT  
**€1111.00**



**F** **Factura** PENDING  
2026-02-01 • #112

TOTAL AMOUNT  
**€30.00**





## Upload New Invoice



**Click to upload file**

PDF, JPG, PNG up to 1MB

**PROVIDER NAME**

e.g. Amazon AWS

**STATUS**

Pending

**TOTAL AMOUNT**

€ 0.00

**INVOICE DATE**

12/02/2026

**REFERENCE ID**

INV-001

Cancel

Save Invoice



# History

- En esta página tenemos un el historial de todo lo que ocurre en la aplicación web
- Está el registro de ventas, los productos añadidos al stock, las facturas subidas recientemente y el activity feed completo
- Es una manera de poder monitorizar toda la actividad de la cuenta



## 🕒 History & Logs

Detailed records of sales, inventory changes, and system activities.



### Sales Register

DATE	PROCESSED BY	ORDER DETAILS
01 Feb at 17:05		1 items
01 Feb at 16:26		1 items



### Stock Additions

DATE	USER	ACTION	PRODUCT
08 Feb at 16:17		created product	eee
01 Feb at 16:26		created product	Example product
01 Feb at 16:19		created product	fff
01 Feb at 16:19		created product	Example product



### Invoices Log

DATE UPLOADED	USER	INVOICE REFERENCE
No invoices uploaded recently.		



### Full Activity Feed

14 Records

TYPE	TIMESTAMP	USER	DESCRIPTION
Edit	12 Feb at 13:33		updated product Example Product 2
Edit	12 Feb at 13:33		updated product Example Producto 2
Edit	08 Feb at 16:43		updated product eee
Edit	08 Feb at 16:24		updated product eee



Andrés  
Admin





Dashboard

Inventory

Invoices

History

Settings

Support

No invoices uploaded recently.



### Full Activity Feed

14 Records

TYPE	TIMESTAMP	USER	DESCRIPTION
Edit	12 Feb at 13:33		updated product Example Product 2
Edit	12 Feb at 13:33		updated product Example Producto 2
Edit	08 Feb at 16:43		updated product eee
Edit	08 Feb at 16:24		updated product eee
Add	08 Feb at 16:17		created product eee
Sale	01 Feb at 17:05		processed sale 1 items
Edit	01 Feb at 16:54		updated product Example product
Edit	01 Feb at 16:27		updated product Example product
Edit	01 Feb at 16:27		updated product Example product
Edit	01 Feb at 16:26		updated product Example product
Sale	01 Feb at 16:26		processed sale 1 items
Add	01 Feb at 16:26		created product Example product
Add	01 Feb at 16:19		created product fff
Add	01 Feb at 16:19		created product Example product





# Settings

- Desde esta página se pueden modificar todos los ajustes de la cuenta
- Se puede cambiar el nombre de la empresa y del usuario. Se puede reestablecer la contraseña
- Se puede cambiar de modo claro a modo oscuro
- Se puede cambiar el tipo de moneda que usamos



Dashboard

Inventory

Invoices

History

Settings

Support

## Company &amp; Team Settings

Save

## Company Name

Empresa Big School

## Company Logo



Upload Logo

Remove

Recommended size: 200×200px. Used in header and invoices.

## Invite Team Members


Share this unique link to invite users. It includes your company ID and name.

<https://stockflow.app/invite/3394a2ab-348d-4dcb-8642-f22a1a046f5f?compan...>

Copy

## Public Profile

Save



Allowed \*.jpeg, \*.jpg, \*.png

## Display Name

Andrés

## Account Type

Administrator

## Bio

qqq

## Account &amp; Security

Save

Email Address

Andrés  
Admin



Dashboard

Inventory

Invoices

History

Settings

Support

## Account &amp; Security

Save

## Email Address

jdoncelv@gmail.com

## CHANGE PASSWORD

Ultimo cambio de contraseña: 12/2/2026, 13:35:30

Nota: Después de cambiar la contraseña, pulse Save. Después recargue la página manualmente para que el cambio sea exitoso.

## New Password

Min 6 characters

## Confirm Password

Repeat new password

## Appearance



## Light Mode

Default bright appearance



## Dark Mode

Easy on the eyes

## Preferences



## Email Notifications

Receive daily summaries and alerts

Andrés  
Admin



Dashboard

Inventory

Invoices

History

Settings

Support

## CHANGE PASSWORD

Último cambio de contraseña: 12/2/2026, 13:35:30

Nota: Después de cambiar la contraseña, pulse Save. Después recargue la página manualmente para que el cambio sea exitoso.

New Password

Min 6 characters

Confirm Password

Repeat new password

## Appearance



Light Mode

Default bright appearance



Dark Mode

Easy on the eyes

## Preferences



Email Notifications

Receive daily summaries and alerts



Push Notifications

Receive real-time alerts on your device



Language

English (US)



Currency

Euro (€)


Andrés  
Admin



# Support

- Es la página donde se contacta con el soporte técnico de la aplicación
- Principalmente se contacta mediante mail, aunque se puede añadir información complementaria como número de teléfono y dirección
- Contiene una tarjeta de FAQ que nos lleva a la página de preguntas más frecuentes



 Dashboard Inventory Invoices History Settings Support

## Technical Support

Having trouble with StockFlow? Fill out the form below and our technical team will assist you.

### Contact Information



Email us  
[support@stockflow.com](mailto:support@stockflow.com)



Call us  
**+1 (555) 123-4567**  
Mon-Fri from 8am to 5pm



Office  
123 Tech Street, Silicon Valley, CA



### Read our FAQ

Many common issues are resolved in our documentation.

[Visit Help Center →](#)

Your Name

John Doe

Email Address

john@company.com

Subject

Brief summary of the issue

Issue Type

Technical Issue

Description

Please describe your issue in detail...

 Send Message



Andrés  
Admin





 Dashboard Inventory Invoices History Settings Support[← Back to Support](#)

## Frequently Asked Questions

Quick answers to common questions about managing your inventory, invoices, and account settings.



### Can I add products using QR codes?



Yes. When editing a product, a QR code is automatically generated based on the SKU. You can download this QR to label your physical items. Scanning functionality to add items is coming in the next update.



### How do I export my inventory?



### How do I change the currency?



### Is my data secure?



### What does 'Low Stock' mean?





Dashboard

Inventory

Invoices

History

Settings

Support



## Frequently Asked Questions

Quick answers to common questions about managing your inventory, invoices, and account settings.



Can I add products using QR codes?



How do I export my inventory?



How do I change the currency?



Is my data secure?



What does 'Low Stock' mean?



The system automatically flags any item with less than 40 units as 'Low Stock'. This helps you prioritize reordering before running out completely.

### Still have questions?

Can't find the answer you're looking for? Please chat to our friendly team.

Contact Support



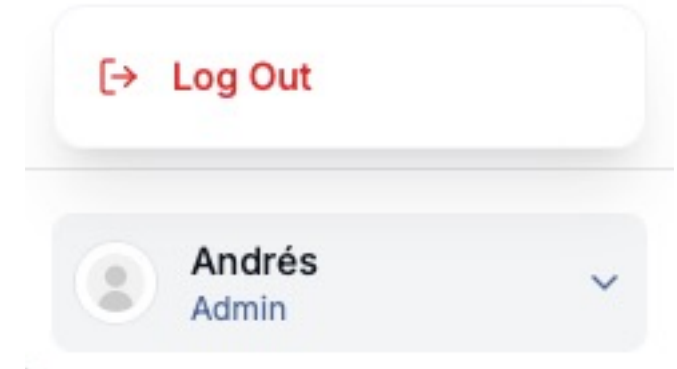
Andrés  
Admin





# Logout

- El Log Out se hace clicando en el usuario en la parte inferior izquierda de cualquier página





# Modo Oscuro

Se incluyen algunas imágenes para mostrar cómo se ve el Modo Oscuro



Dashboard

Inventory

Invoices

History

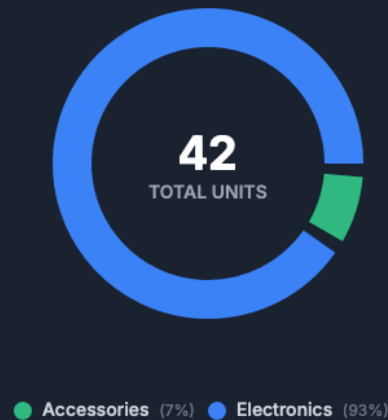
Settings

Support

## Dashboard Overview

Welcome back, here's what's happening today.

### INVENTORY BY CATEGORY DISTRIBUTION



TOTAL PRODUCTS

2



INVENTORY VALUE

€435.00



Action Needed

LOW STOCK ITEMS

2

### QUICK ACTIONS

Add Product

Create a new SKU listing



Register Sale

Process sales & update stock



Andrés  
Admin

### ACTIVITY FEED



updated product [Example Product 2](#)  
24 mins ago



updated product [Example Product 2](#)  
24 mins ago



updated product [eee](#)  
3 days ago



updated product [eee](#)  
3 days ago



created product [eee](#)  
3 days ago



processed sale [1 items](#)  
10 days ago



updated product [Example product](#)  
10 days ago

[VIEW FULL HISTORY](#)






# Inventory List

Manage your products, prices, and stock in real-time.




Add Product












Category



Status



Sort by: Date



Export

PRODUCT	CATEGORY	PRICE	UNITS	DATE ADDED	STATUS	ACTIONS
 <div> <div>Example Product 2</div> <div>SKU: SKU-6536</div> </div>	Accessories	€2.00	3	08-02-2026	Low Stock	 
 <div> <div>Example product</div> <div>SKU: SKU-3849</div> </div>	Electronics	€11.00	39	01-02-2026	In Stock	 
Showing 1 to 2 of 2 results						 <div>1</div> 







Dashboard

Inventory

Invoices

History

Settings

Support

Log Out

 Andrés  
Admin

## Invoices

Manage and track your expenses

Export

Upload Invoice

Search by provider, ref ID...

Sort by: Date

Filter



Prueba2

PAID

2026-02-08 • #INV-AHBSRI

TOTAL AMOUNT

€12.00



Prueba 1

PENDING

2026-02-08 • #INV-VOYBDE

TOTAL AMOUNT

€200.00



Prueba 3

PENDING

2026-02-01 • #INV-T84NTE

TOTAL AMOUNT

€1111.00



Factura

PENDING

2026-02-01 • #112

TOTAL AMOUNT

€30.00







Dashboard

Inventory

Invoices

History

Settings

Support

Log Out

Andrés  
Admin

## History &amp; Logs

Detailed records of sales, inventory changes, and system activities.



## Sales Register

DATE	PROCESSED BY	ORDER DETAILS
01 Feb at 17:05		<a href="#">1 items</a>
01 Feb at 16:26		<a href="#">1 items</a>



## Stock Additions

DATE	USER	ACTION	PRODUCT
08 Feb at 16:17		created product	eee
01 Feb at 16:26		created product	Example product
01 Feb at 16:19		created product	fff
01 Feb at 16:19		created product	Example product



## Invoices Log

DATE UPLOADED	USER	INVOICE REFERENCE
---------------	------	-------------------

No invoices uploaded recently.



## Full Activity Feed

14 Records

TYPE	TIMESTAMP	USER	DESCRIPTION
<a href="#">Edit</a>	12 Feb at 13:33		updated product <b>Example Product 2</b>
<a href="#">Edit</a>	12 Feb at 13:33		updated product <b>Example Producto 2</b>
<a href="#">Edit</a>	08 Feb at 16:43		updated product <b>eee</b>
<a href="#">Edit</a>	08 Feb at 16:24		updated product <b>eee</b>





Dashboard

Inventory

Invoices

History

Settings

Support

Log Out

 Andrés  
Admin

## Settings

Manage your account settings and preferences.

[Admin Account](#)

### Company & Team Settings

[Save](#)

#### Company Name

Empresa Big School

#### Company Logo

[Upload Logo](#)[X Remove](#)

Recommended size: 200×200px. Used in header and invoices.

#### Invite Team Members

Share this unique link to invite users. It includes your company ID and name.

<https://stockflow.app/invite/3394a2ab-348d-4dcb-8642-f22a1a046f5f?compan...>[Copy](#)

### Public Profile

[Save](#)

Allowed \*.jpeg, \*.jpg, \*.png

#### Display Name

Andrés

#### Account Type

Administrator

#### Bio

qqq





# Supabase

- Toda la información modificada en la aplicación web queda registrada mediante el uso de Supabase
- La autenticación también está gestionada por Supabase



Dashboard

Inventory

Invoices

History

Settings

Support

## Technical Support

Having trouble with StockFlow? Fill out the form below and our technical team will assist you.

### Contact Information

Email us  
support@stockflow.com

Call us  
+1 (555) 123-4567  
Mon-Fri from 8am to 5pm

Office  
123 Tech Street, Silicon Valley, CA



### Read our FAQ

Many common issues are resolved in our documentation.

[Visit Help Center →](#)

Your Name

John Doe

Email Address

john@company.com

Subject

Brief summary of the issue

Issue Type

Technical Issue

Description

Please describe your issue in detail...

Send Message

Log Out

Andrés  
Admin

