

Summary

Archive_Date

1/31/2018

3/31/2021

Case_Type

All

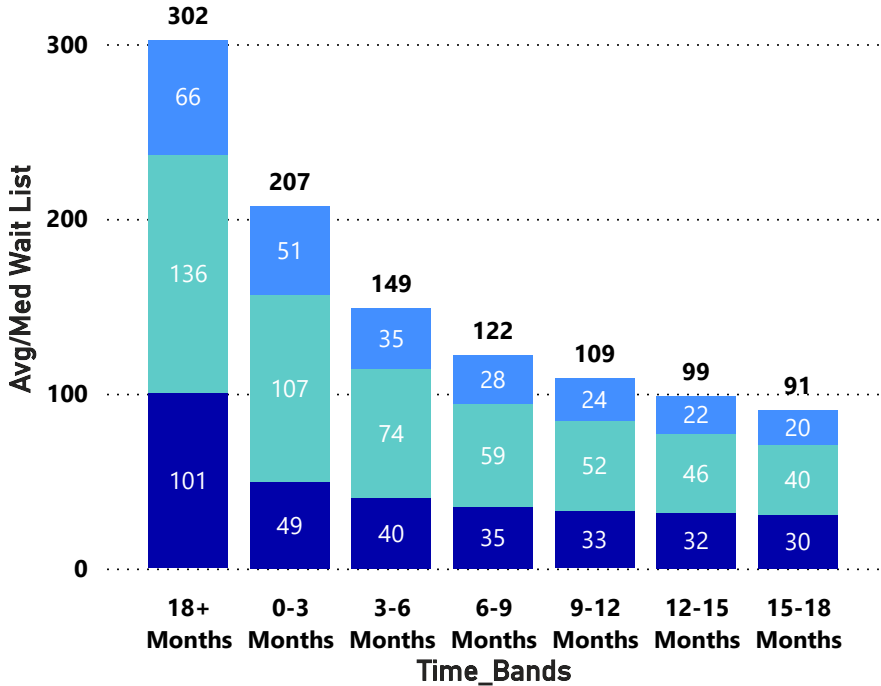
Speciality_Name

All

Average	Median
---------	--------

Avg/Med Wait List by Time_Bands and Age_Profile

Age_Profile ● 0-15 ● 16-64 ● 65+



Otolaryngology (ENT)

159

Paed Orthopaedic

264

Paediatric Dermatology

233

Paediatric ENT

272

Paediatric Surgery

163

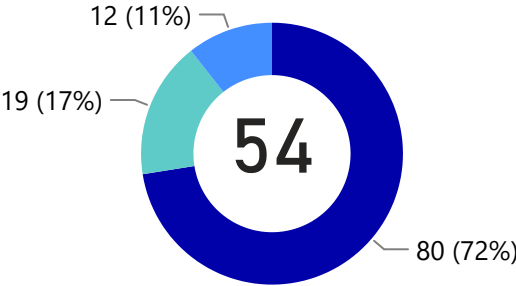
709K

Latest Month Wait List

640K

PY Latest Month Wait List

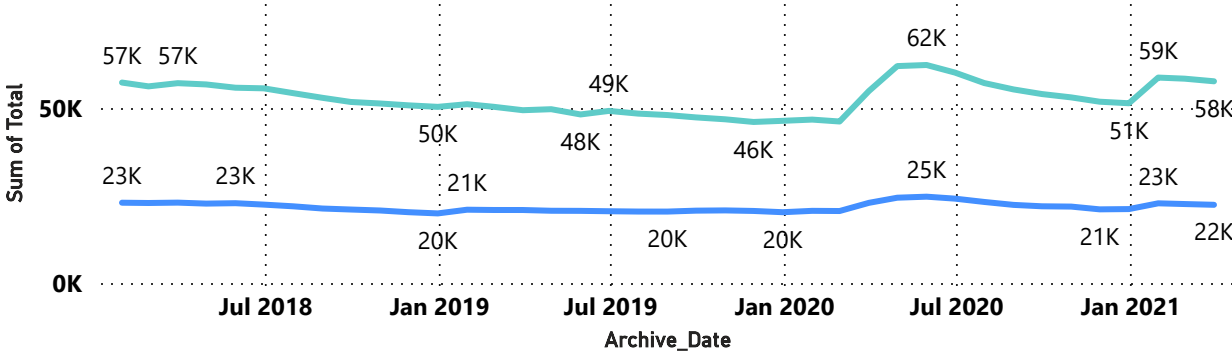
Avg/Med Wait List by Case_Type



Case_Type ● OutPatient ● Day Case ● Inpatient

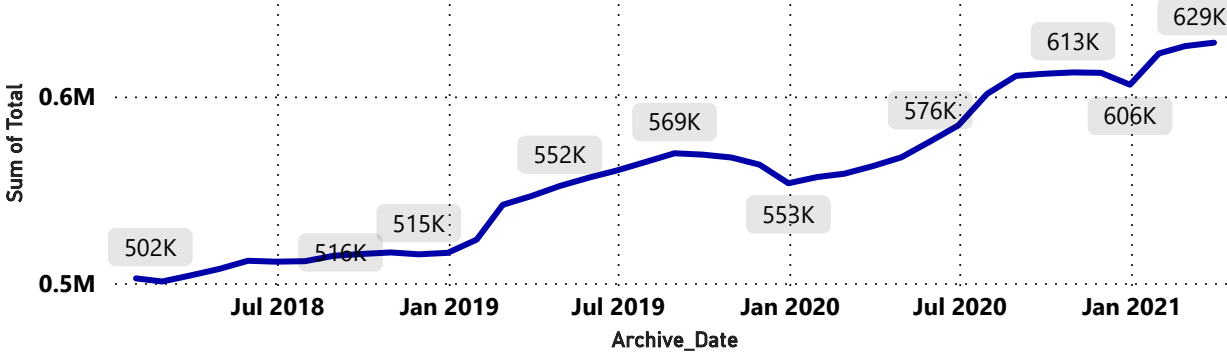
Sum of Total by Archive_Date and Case_Type

Case_Type ● Day Case ● Inpatient



Sum of Total by Archive_Date and Case_Type

Case_Type ● OutPatient



Detail View

Archive_Date ▼

1/31/2018

3/31/2021



Case_Type ▼

All

Speciality_Name ▼

All

Age_Profile ▼

All

Time_Bands ▼

All

Archive_Date	Day Case	Inpatient	OutPatient	Total
Wednesday, March 31, 2021	57631	22342	628756	708729
16-64	33980	12320	396525	442825
Other			396525	396525
18+ Months			110237	110237
0-3 Months			83550	83550
3-6 Months			67944	67944
6-9 Months			45696	45696
12-15 Months			36092	36092
15-18 Months			29784	29784
9-12 Months			23222	23222
General Surgery	7410	2677		10087
3-6 Months	2254	579		2833
0-3 Months	2161	652		2813
18+ Months	704	604		1308
6-9 Months	951	318		1269
12-15 Months	621	217		838
15-18 Months	350	179		529
9-12 Months	369	128		497
Orthopaedics	3501	2478		5979
3-6 Months	941	642		1583
0-3 Months	888	588		1476
18+ Months	544	429		973
6-9 Months	380	324		704
12-15 Months	350	234		584
15-18 Months	259	178		437
9-12 Months	139	83		222
Urology	4165	948		5113
0-3 Months	1266	313		1579
3-6 Months	995	210		1205
18+ Months	472	162		634
6-9 Months	485	84		569
12-15 Months	415	76		491
9-12 Months	279	41		320
15-18 Months	253	62		315
Gynaecology	3130	1511		4641
Total	2059882	845348	21735739	24640969

24.64M

Sum of Total

Sum of Total by Specialty

