

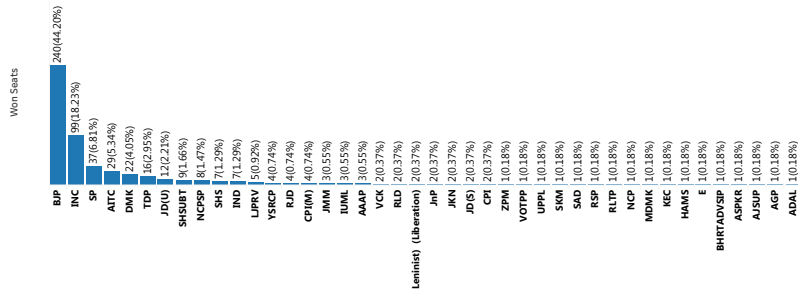


2024 Election Insights Dashboard

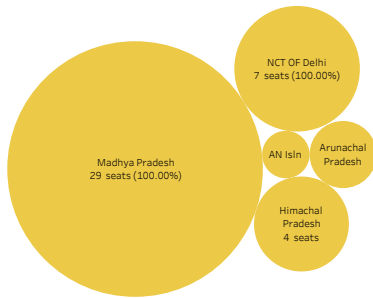
Total Seats :543

Uttar Pradesh 80 (14.73%) Maharashtra 48 (8.84%) West Bengal 42 (7.73%) Bihar 40 (7.37%) Tamil Nadu 39 (7.18%) Others 294 (54.14%)

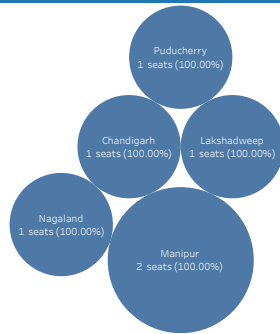
Seats won by Parties



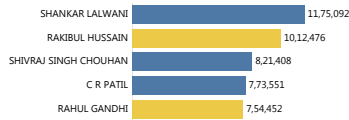
Top 5 BJP winning states



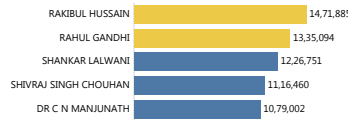
Top 5 Congress Winning states



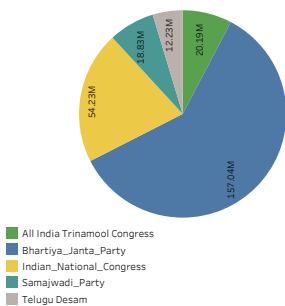
Top 5 Winning Candidates by Margin



Top 5 Winning Candidates by Total Votes



Top 5 Parties based on votes



Independent candidates

Winning Candidate	Parliament Constituency	Total Votes
VISHAL (DADA) PRAKASHBAPU PATIL	Sangli(44)	5,71,666
RAJESH RANJAN ALIAS PAPPU YADAV	Purnia(12)	5,67,556
ABDUL RASHID SHEIKH	BARAMULLA(1)	4,72,481
AMRITPAL SINGH	Khadoor Sahib(3)	4,04,430
SARABJEET SINGH KHALSA	Faridkot(9)	2,98,062
MOHMAD HANEEFA	Ladakh(1)	65,259
PATEL UMESHBHAI BABUBHAI	Daman & Diu (1)	42,523

State wise Winning Party

State	Party short form	Winning Margin
AN Isin	BJP	100.00%
Andhra Pradesh	TDP	64.00%
Arunachal Pradesh	BJP	100.00%
Assam	BJP	64.29%
Bihar	BJP	30.00%
Chandigarh	INC	100.00%
Chhattisgarh	BJP	90.91%
Dadra & Nagar Haveli and Daman & Diu	BJP	50.00%
Goa	BJP	50.00%
Gujarat	BJP	96.15%
Haryana	BJP	50.00%
Himachal Pradesh	BJP	100.00%
Jammu and Kashmir	BJP	40.00%
Jharkhand	BJP	57.14%
Karnataka	BJP	60.71%
Kerala	INC	70.00%
Ladakh	IND	100.00%
Lakshadweep	INC	100.00%
Madhya Pradesh	BJP	100.00%
Maharashtra	INC	27.08%
Manipur	INC	100.00%
Meghalaya	INC	50.00%
Mizoram	ZPM	100.00%
Nagaland	INC	100.00%
NCT OF Delhi	BJP	100.00%
Odisha	BJP	95.24%
Puducherry	INC	100.00%
Punjab	INC	53.85%
Rajasthan	BJP	56.00%
Sikkim	SKM	100.00%
Tamil Nadu	DMK	56.41%
Telangana	BJP	47.06%
Tripura	BJP	100.00%
Uttar Pradesh	SP	46.25%
Uttarakhand	BJP	100.00%
West Bengal	AITC	69.05%