

Ideation Phase

Brainstorm & Idea Prioritization Template


Date	01 November2023
Team ID	NM2023TMID11619
Project Name	Blockchain Technology For vaccine tracking transparent
Maximum Marks	4 Marks

Brainstorm & Idea Prioritization Template:

Brainstorming provides a free and open environment that encourages everyone within a team to participate in the creative thinking process that leads to problem solving. Prioritizing over value, out-of-the-box ideas are welcome and built upon, and all participants are encouraged to collaborate, helping each other develop a rich amount of creative solutions.

Use this template in your own brainstorming sessions so your team can unleash their imagination and start shaping concepts even if you're not sitting in the same room.

Step-1: Team Gathering, Collaboration and Select the Problem Statement



Brainstorm & idea prioritization

Use this template in your own brainstorming sessions so your team can unleash their imagination and start shaping concepts even if you're not sitting in the same room.

- 45 minutes to complete
- 1 hour to collaborate
- 20 people maximum to hold

Before you collaborate

As a facilitator, prepare and guide a strong story with the session. Monthly what your need to do to go going.

- 1. Review the idea
- 2. Review the idea
- 3. Review the idea

Define your problem statement

What problem are you trying to solve? Please your problem as a 1 line right you state more. This will be the main of your presentation.


Problem

How might we "solve" the problem statement?

Many routes of brainstorming

Brainstorming is a creative process.

- 1. Brainstorming
- 2. Brainstorming
- 3. Brainstorming
- 4. Brainstorming
- 5. Brainstorming
- 6. Brainstorming
- 7. Brainstorming
- 8. Brainstorming
- 9. Brainstorming
- 10. Brainstorming



Timer icon

Timer icon

Timer icon

Step-2: Brainstorm, Idea Listing and Grouping

2

Brainstorm

Write down any ideas that come to mind that address your problem statement.

10 minutes

TIP

You can select a sticky note and hit the pencil [switch to sketch] icon to start drawing!

NITHISH

Physician
access to
patient
information

Computerized
provider order
entry

Secure
electronic
communication
between providers
and

ARSHIYA

computerized
administration
processes

Standards-
based
electronic
data
storage

reporting
for
patient
safety

MADUMITHA

uninterrupted
power supply

high
security
data
encryption

cloud access
to patient
and to
doctors only

SOUNDARYA

provide
privacy
and policy

continuous
upgrades

login ID
and
password



Step-3: Idea Prioritization

3

Group ideas

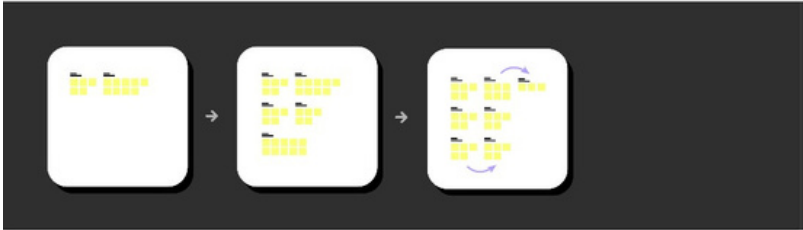
Take turns sharing your ideas while clustering similar or related notes as you go. Once all sticky notes have been grouped, give each cluster a sentence-like label. If a cluster is bigger than six sticky notes, try and see if you can break it up into smaller sub-groups.

20 minutes

TIP
Add color-coded tags to sticky notes to make it easier to find, browse, organize, and categorize important ideas as prompts well as you proceed.

Computerized
provider
order entry.

Physician access to
patient information,
such as diagnoses,
allergies, lab
results, and
medications.



4

Prioritize

Your team should all be on the same page about what's important moving forward. Place your ideas on this grid to determine which ideas are important and which are feasible.

⌚ 20 minutes

TIP

Participants can use their cursors to point at where sticky notes should go on the grid. The facilitator can confirm the spot by using the laser pointer holding the **H** key on the keyboard.

