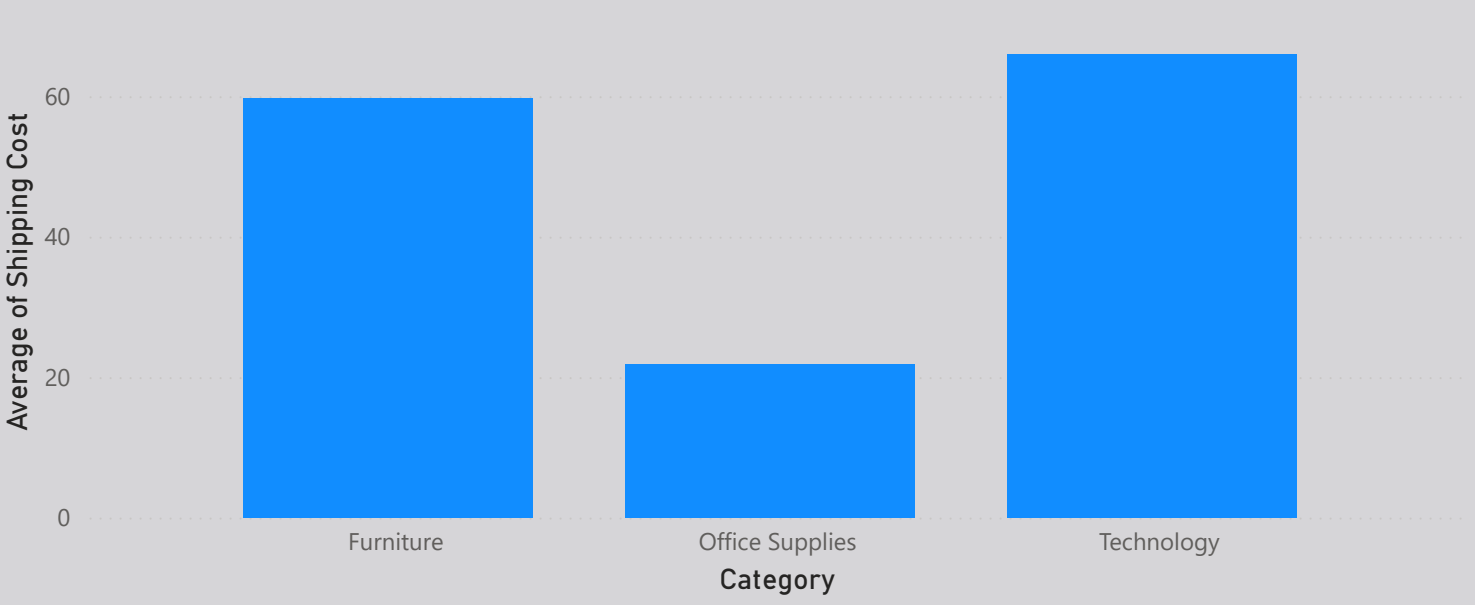


# Shipping Cost Analysis

Category Wise Average Shipping Cost



Region, Country, Market

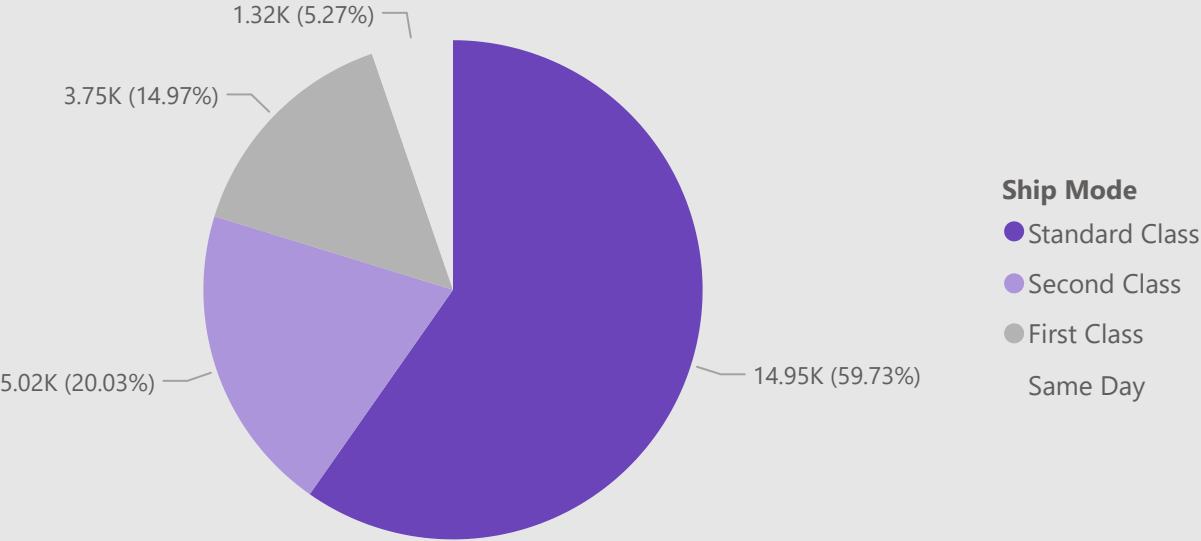
- ✓ ☐ Africa
- ✓ ☐ Canada
- ✓ ☐ Caribbean
- ✓ ☐ Central
- ✓ ☐ Central Asia
- ✓ ☐ East
- ✓ ☐ EMEA
- ✓ ☐ North
- ✓ ☐ North Asia
- ✓ ☐ Oceania

Country	Market	Region	Average of Shipping Cost	Min of Shipping Cost	Max of Shipping Cost
Afghanistan	APAC	Central Asia	73.59	4.37	
Albania	EMEA	EMEA	66.82	0.91	
Algeria	Africa	Africa	31.00	0.31	
Angola	Africa	Africa	32.69	0.37	
Argentina	LATAM	South	27.00	0.19	
Armenia	EMEA	EMEA	4.40	2.08	
Australia	APAC	Oceania	56.02	0.01	
Total			42.20	0.00	

Next Page

# Analysis of Ship Mode

Count of Ship Mode by Ship Mode



Year	First Class	Same Day	Second Class	Standard Class	Total
2011	2450	852	3297	10061	16660
2012	3046	1116	3901	12339	20402
2013	3645	1428	5191	15286	25550
2014	4824	1630	6785	19003	32242
2015	89		89	375	553
Total	14054	5026	19263	57064	95407

Year

☐ 2011

☐ 2012

☐ 2013

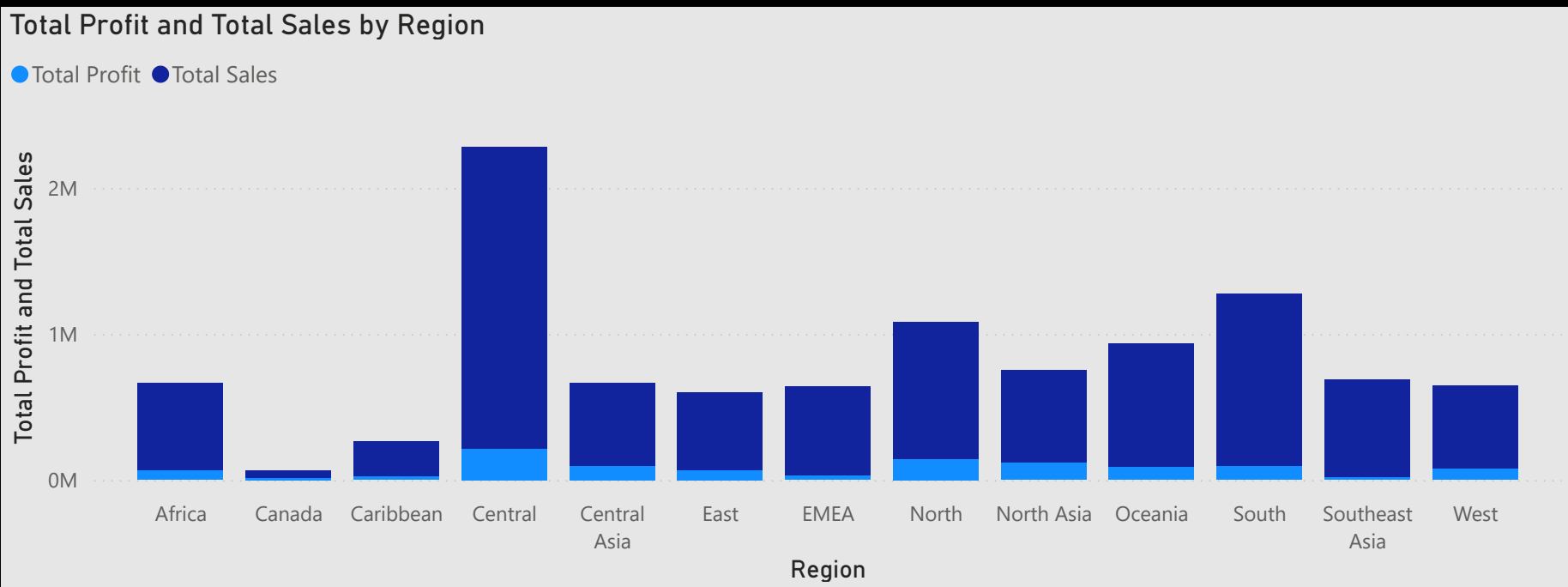
☐ 2014

☐ 2015

Previous Page

Next Page

# Region Wise Sales and Profit Analysis



Region	Country	State	City	Sum of Sales	Sum of Profit
Central	Netherlands	Overijssel	Zwolle	150.59	-55.00
Central	Germany	Saxony	Zwickau	60.75	10.00
Africa	Liberia	Grand Gedeh	Zwedru	49.41	11.00
Central	Switzerland	Zürich	Zurich	7,816.53	2,273.00
North Asia	China	Guizhou	Zunyi	1,019.94	362.00
EMEA	Russia	Chelyabinsk	Zlatoust	1,346.52	283.00
Africa	Niger	Zinder	Zinder	306.00	105.00
EMEA	Slovakia	Žilina	Zilina	28.98	0.00
Total				94,76,279.20	10,89,913.00