

CS224n: Natural Language Processing with Deep Learning¹

Lecture Notes: Part II²

Winter 2017

¹ Course Instructors: Christopher Manning, Richard Socher

² Author: Rohit Mundra, Emma Peng, Richard Socher, Ajay Sohmshtetty

Keyphrases: Global Vectors for Word Representation (GloVe). Intrinsic and extrinsic evaluations. Effect of hyperparameters on analogy evaluation tasks. Correlation of human judgment with word vector distances. Dealing with ambiguity in word using contexts. Window classification.

This set of notes first introduces the GloVe model for training word vectors. Then it extends our discussion of word vectors (interchangeably called word embeddings) by seeing how they can be evaluated intrinsically and extrinsically. As we proceed, we discuss the example of word analogies as an intrinsic evaluation technique and how it can be used to tune word embedding techniques. We then discuss training model weights/parameters and word vectors for extrinsic tasks. Lastly we motivate artificial neural networks as a class of models for natural language processing tasks.

1 Global Vectors for Word Representation (GloVe)³

1.1 Comparison with Previous Methods

So far, we have looked at two main classes of methods to find word embeddings. The first set are count-based and rely on matrix factorization (e.g. LSA, HAL). While these methods effectively leverage global statistical information, they are primarily used to capture word similarities and do poorly on tasks such as word analogy, indicating a sub-optimal vector space structure. The other set of methods are shallow window-based (e.g. the skip-gram and the CBOW models), which learn word embeddings by making predictions in local context windows. These models demonstrate the capacity to capture complex linguistic patterns beyond word similarity, but fail to make use of the global co-occurrence statistics.

In comparison, GloVe consists of a weighted least squares model that trains on global word-word co-occurrence counts and thus makes efficient use of statistics. The model produces a word vector space with meaningful sub-structure. It shows state-of-the-art performance on the word analogy task, and outperforms other current methods on several word similarity tasks.

³ This section is based on the GloVe paper by Pennington et al.:

Jeffrey Pennington, Richard Socher, and Christopher D. Manning. 2014. GloVe: Global Vectors for Word Representation

GloVe:

- Using global statistics to predict the probability of word j appearing in the context of word i with a least squares objective

1.2 Co-occurrence Matrix

Let X denote the word-word co-occurrence matrix, where X_{ij} indicates the number of times word j occur in the context of word i . Let $X_i = \sum_k X_{ik}$ be the number of times any word k appears in the context of word i . Finally, let $P_{ij} = P(w_j|w_i) = \frac{X_{ij}}{X_i}$ be the probability of j appearing in the context of word i .

Populating this matrix requires a single pass through the entire corpus to collect the statistics. For large corpora, this pass can be computationally expensive, but it is a one-time up-front cost.

Co-occurrence Matrix:

- X : word-word co-occurrence matrix
- X_{ij} : number of times word j occur in the context of word i
- $X_i = \sum_k X_{ik}$: the number of times any word k appears in the context of word i
- $P_{ij} = P(w_j|w_i) = \frac{X_{ij}}{X_i}$: the probability of j appearing in the context of word i

1.3 Least Squares Objective

Recall that for the skip-gram model, we use softmax to compute the probability of word j appears in the context of word i :

$$Q_{ij} = \frac{\exp(\vec{u}_j^T \vec{v}_i)}{\sum_{w=1}^W \exp(\vec{u}_w^T \vec{v}_i)}$$

Training proceeds in an on-line, stochastic fashion, but the implied global cross-entropy loss can be calculated as:

$$J = - \sum_{i \in \text{corpus}} \sum_{j \in \text{context}(i)} \log Q_{ij}$$

As the same words i and j can appear multiple times in the corpus, it is more efficient to first group together the same values for i and j :

$$J = - \sum_{i=1}^W \sum_{j=1}^W X_{ij} \log Q_{ij}$$

where the value of co-occurring frequency is given by the co-occurrence matrix X . One significant drawback of the cross-entropy loss is that it requires the distribution Q to be properly normalized, which involves the **expensive summation over the entire vocabulary**. Instead, we use a least square objective in which the normalization factors in P and Q are discarded:

$$\hat{J} = \sum_{i=1}^W \sum_{j=1}^W X_i (\hat{P}_{ij} - \hat{Q}_{ij})^2$$

where $\hat{P}_{ij} = X_{ij}$ and $\hat{Q}_{ij} = \exp(\vec{u}_j^T \vec{v}_i)$ are the unnormalized distributions. This formulation introduces a new problem – X_{ij} often takes on very large values and makes the optimization difficult. An effective change is to minimize the squared error of the logarithms of \hat{P} and \hat{Q} :

$$\begin{aligned}\hat{J} &= \sum_{i=1}^W \sum_{j=1}^W X_i (\log(\hat{P})_{ij} - \log(\hat{Q}_{ij}))^2 \\ &= \sum_{i=1}^W \sum_{j=1}^W X_i (\vec{u}_j^T \vec{v}_i - \log X_{ij})^2\end{aligned}$$

Another observation is that the weighting factor X_i is not guaranteed to be optimal. Instead, we introduce a more general weighting function, which we are free to take to depend on the context word as well:

$$\hat{J} = \sum_{i=1}^W \sum_{j=1}^W f(X_{ij}) (\vec{u}_j^T \vec{v}_i - \log X_{ij})^2$$

1.4 Conclusion

In conclusion, the GloVe model efficiently leverages global statistical information by training only on the nonzero elements in a word-word co-occurrence matrix, and produces a vector space with meaningful sub-structure. It consistently outperforms *word2vec* on the word analogy task, given the same corpus, vocabulary, window size, and training time. It achieves better results faster, and also obtains the best results irrespective of speed.

2 Evaluation of Word Vectors

So far, we have discussed methods such as the *Word2Vec* and *GloVe* methods to train and discover latent vector representations of natural language words in a semantic space. In this section, we discuss how we can quantitatively evaluate the quality of word vectors produced by such techniques.

2.1 Intrinsic Evaluation

Intrinsic evaluation of word vectors is the evaluation of a set of word vectors generated by an embedding technique (such as *Word2Vec* or *GloVe*) on specific intermediate subtasks (such as analogy completion). These subtasks are typically simple and fast to compute and thereby allow us to help understand the system used to generate the word vectors. An intrinsic evaluation should typically return to us a number that indicates the performance of those word vectors on the evaluation subtask.

Motivation: Let us consider an example where our final goal is to create a question answering system which uses word vectors

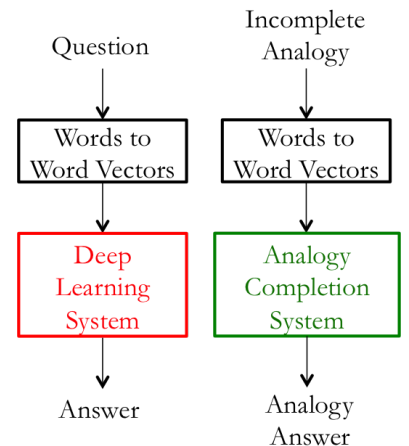


Figure 1: The left subsystem (red) being expensive to train is modified by substituting with a simpler subsystem (green) for intrinsic evaluation.

as inputs. One approach of doing so would be to train a machine learning system that:

1. Takes words as inputs
2. Converts them to word vectors
3. Uses word vectors as inputs for an elaborate machine learning system
4. Maps the output word vectors by this system back to natural language words
5. Produces words as answers

Of course, in the process of making such a state-of-the-art question-answering system, we will need to create optimal word-vector representations since they are used in downstream subsystems (such as deep neural networks). To do this in practice, we will need to tune many hyperparameters in the Word2Vec subsystem (such as the dimension of the word vector representation). While the idealistic approach is to retrain the entire system after any parametric changes in the Word2Vec subsystem, this is impractical from an engineering standpoint because the machine learning system (in step 3) is typically a deep neural network with millions of parameters that takes very long to train. In such a situation, we would want to come up with a simple intrinsic evaluation technique which can provide a measure of "goodness" of the word to word vector subsystem. Obviously, a requirement is that the intrinsic evaluation has a positive correlation with the final task performance.

Intrinsic evaluation:

- Evaluation on a specific, intermediate task
- Fast to compute performance
- Helps understand subsystem
- Needs positive correlation with real task to determine usefulness

2.2 *Extrinsic Evaluation*

Extrinsic evaluation of word vectors is the evaluation of a set of word vectors generated by an embedding technique on the real task at hand. These tasks are typically elaborate and slow to compute. Using our example from above, the system which allows for the evaluation of answers from questions is the extrinsic evaluation system. Typically, optimizing over an underperforming extrinsic evaluation system does not allow us to determine which specific subsystem is at fault and this motivates the need for intrinsic evaluation.

Extrinsic evaluation:

- Is the evaluation on a real task
- Can be slow to compute performance
- Unclear if subsystem is the problem, other subsystems, or internal interactions
- If replacing subsystem improves performance, the change is likely good

2.3 *Intrinsic Evaluation Example: Word Vector Analogies*

A popular choice for intrinsic evaluation of word vectors is its performance in completing word vector analogies. In a word vector analogy, we are given an incomplete analogy of the form:

a : b :: c : ?

The intrinsic evaluation system then identifies the word vector which maximizes the cosine similarity:

$$d = \operatorname{argmax}_i \frac{(x_b - x_a + x_c)^T x_i}{\|x_b - x_a + x_c\|}$$

This metric has an intuitive interpretation. Ideally, we want $x_b - x_a = x_d - x_c$ (For instance, queen – king = actress – actor). This implies that we want $x_b - x_a + x_c = x_d$. Thus we identify the vector x_d which maximizes the normalized dot-product between the two word vectors (i.e. cosine similarity).

Using intrinsic evaluation techniques such as word-vector analogies should be handled with care (keeping in mind various aspects of the corpus used for pre-training). For instance, consider analogies of the form:

City 1 : State containing City 1 :: City 2 : State containing City 2

Input	Result Produced
Chicago : Illinois :: Houston	Texas
Chicago : Illinois :: Philadelphia	Pennsylvania
Chicago : Illinois :: Phoenix	Arizona
Chicago : Illinois :: Dallas	Texas
Chicago : Illinois :: Jacksonville	Florida
Chicago : Illinois :: Indianapolis	Indiana
Chicago : Illinois :: Austin	Texas
Chicago : Illinois :: Detroit	Michigan
Chicago : Illinois :: Memphis	Tennessee
Chicago : Illinois :: Boston	Massachusetts

Table 1: Here are **semantic** word vector analogies (intrinsic evaluation) that may suffer from different cities having the same name

In many cases above, there are multiple cities/towns/villages with the same name across the US. Thus, many states would qualify as the right answer. For instance, there are at least 10 places in the US called Phoenix and thus, Arizona need not be the only correct response. Let us now consider analogies of the form:

Capital City 1 : Country 1 :: Capital City 2 : Country 2

In many of the cases above, the resulting city produced by this task has only been the capital in the recent past. For instance, prior to 1997 the capital of Kazakhstan was Almaty. Thus, we can anticipate other issues if our corpus is dated.

The previous two examples demonstrated semantic testing using word vectors. We can also test syntax using word vector analogies. The following intrinsic evaluation tests the word vectors' ability to capture the notion of superlative adjectives:

Similarly, the intrinsic evaluation shown below tests the word vectors' ability to capture the notion of past tense:

Input	Result Produced
Abuja : Nigeria : : Accra	Ghana
Abuja : Nigeria : : Algiers	Algeria
Abuja : Nigeria : : Amman	Jordan
Abuja : Nigeria : : Ankara	Turkey
Abuja : Nigeria : : Antananarivo	Madagascar
Abuja : Nigeria : : Apia	Samoa
Abuja : Nigeria : : Ashgabat	Turkmenistan
Abuja : Nigeria : : Asmara	Eritrea
Abuja : Nigeria : : Astana	Kazakhstan

Table 2: Here are **semantic** word vector analogies (intrinsic evaluation) that may suffer from countries having different capitals at different points in time

Input	Result Produced
bad : worst : : big	biggest
bad : worst : : bright	brightest
bad : worst : : cold	coldest
bad : worst : : cool	coolest
bad : worst : : dark	darkest
bad : worst : : easy	easiest
bad : worst : : fast	fastest
bad : worst : : good	best
bad : worst : : great	greatest

Table 3: Here are **syntactic** word vector analogies (intrinsic evaluation) that test the notion of superlative adjectives

2.4 Intrinsic Evaluation Tuning Example: Analogy Evaluations

We now explore some of the hyperparameters in word vector embedding techniques (such as Word2Vec and GloVe) that can be tuned using an intrinsic evaluation system (such as an analogy completion system). Let us first see how different methods for creating word-vector embeddings have performed (in recent research work) under the same hyperparameters on an analogy evaluation task:

Some parameters we might consider tuning for a word embedding technique on intrinsic evaluation tasks are:

- Dimension of word vectors
- Corpus size
- Corpus source/type
- Context window size
- Context symmetry

Can you think of other hyperparameters tunable at this stage?

Input	Result Produced
dancing : danced : : decreasing	decreased
dancing : danced : : describing	described
dancing : danced : : enhancing	enhanced
dancing : danced : : falling	fell
dancing : danced : : feeding	fed
dancing : danced : : flying	flew
dancing : danced : : generating	generated
dancing : danced : : going	went
dancing : danced : : hiding	hid
dancing : danced : : hitting	hit

Table 4: Here are **syntactic** word vector analogies (intrinsic evaluation) that test the notion of past tense

Model	Dimension	Size	Semantics	Syntax	Total
ivLBL	100	1.5B	55.9	50.1	53.2
HPCA	100	1.6B	4.2	16.4	10.8
GloVe	100	1.6B	67.5	54.3	60.3
SG	300	1B	61	61	61
CBOW	300	1.6B	16.1	52.6	36.1
vLBL	300	1.5B	54.2	64.8	60.0
ivLBL	300	1.5B	65.2	63.0	64.0
GloVe	300	1.6B	80.8	61.5	70.3
SVD	300	6B	6.3	8.1	7.3
SVD-S	300	6B	36.7	46.6	42.1
SVD-L	300	6B	56.6	63.0	60.1
CBOW	300	6B	63.6	67.4	65.7
SG	300	6B	73.0	66.0	69.1
GloVe	300	6B	77.4	67.0	71.7
CBOW	1000	6B	57.3	68.9	63.7
SG	1000	6B	66.1	65.1	65.6
SVD-L	300	42B	38.4	58.2	49.2
GloVe	300	42B	81.9	69.3	75.0

Table 5: Here we compare the performance of different models under the use of different hyperparameters and datasets

Inspecting the above table, we can make 3 primary observations:

- **Performance is heavily dependent on the model used for word embedding:**

This is an expected result since different methods try embedding words to vectors using fundamentally different properties (such as co-occurrence count, singular vectors, etc.)

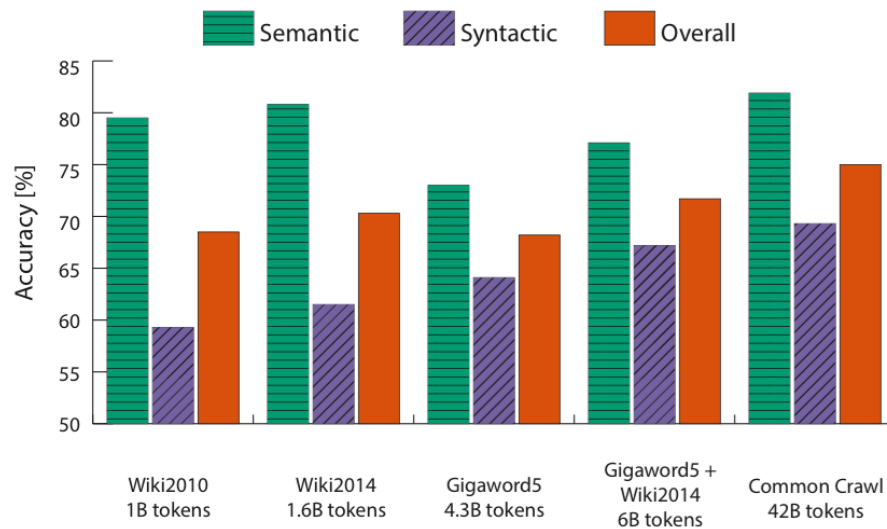
- **Performance increases with larger corpus sizes:**

This happens because of the experience an embedding technique gains with more examples it sees. For instance, an analogy completion example will produce incorrect results if it has not encountered the test words previously.

- **Performance is lower for extremely low as well as for extremely high dimensional word vectors:**

Lower dimensional word vectors are not able to capture the different meanings of the different words in the corpus. This can be viewed as a high bias problem where our model complexity is too low. For instance, let us consider the words "king", "queen", "man", "woman". Intuitively, we would need to use two dimensions such as "gender" and "leadership" to encode these into 2-bit word vectors. Any lower would fail to capture semantic differences between the four words and any more may capture noise in the corpus that doesn't help in generalization – this is also known as the high variance problem.

Figure 3 demonstrates how accuracy has been shown to improve with larger corpus.



Implementation Tip: A window size of 8 around each center word typically works well for GloVe embeddings

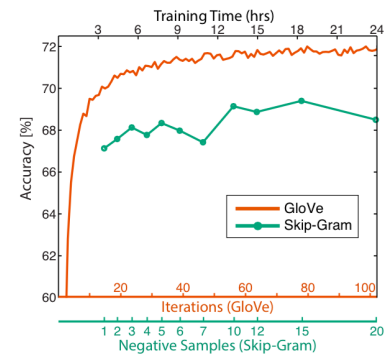


Figure 2: Here we see how training time improves training performance and helps squeeze the last few performance.

Figure 3: Here we see how performance improves with data size.

Figure 4 demonstrates how other hyperparameters have been shown to affect the accuracies using GloVe.

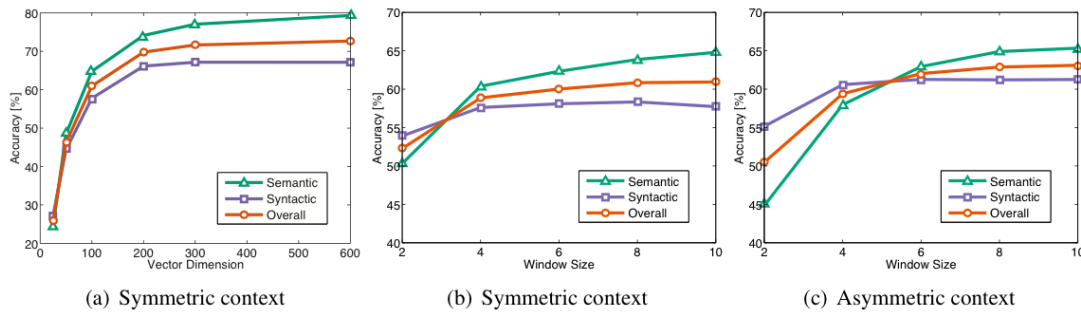


Figure 4: We see how accuracies vary with vector dimension and context window size for GloVe

2.5 Intrinsic Evaluation Example: Correlation Evaluation

Another simple way to evaluate the quality of word vectors is by asking humans to assess the similarity between two words on a fixed scale (say 0-10) and then comparing this with the cosine similarity between the corresponding word vectors. This has been done on various datasets that contain human judgement survey data.

Model	Size	WS353	MC	RG	SCWS	RW
SVD	6B	35.3	35.1	42.5	38.3	25.6
SVD-S	6B	56.5	71.5	71.0	53.6	34.7
SVD-L	6B	65.7	72.7	75.1	56.5	37.0
CBOW	6B	57.2	65.6	68.2	57.0	32.5
SG	6B	62.8	65.2	69.7	58.1	37.2
GloVe	6B	65.8	72.7	77.8	53.9	38.1
SVD-L	42B	74.0	76.4	74.1	58.3	39.9
GloVe	42B	75.9	83.6	82.9	59.6	47.8
CBOW	100B	68.4	79.6	75.4	59.4	45.5

Table 6: Here we see the correlations between of word vector similarities using different embedding techniques with different human judgment datasets

2.6 Further Reading: Dealing With Ambiguity

One might wonder how we handle the situation where we want to capture the same word with different vectors for its different uses in natural language. For instance, "run" is both a noun and a verb and is used and interpreted differently based on the context. IMPROVING WORD REPRESENTATIONS VIA GLOBAL CONTEXT AND MULTIPLE WORD PROTOTYPES (HUANG ET AL, 2012) describes how such cases can also be handled in NLP. The essence of the method is the following:

1. Gather fixed size context windows of all occurrences of the word (for instance, 5 before and 5 after)
2. Each context is represented by a weighted average of the context words' vectors (using idf-weighting)
3. Apply spherical k-means to cluster these context representations.
4. Finally, each word occurrence is re-labeled to its associated cluster and is used to train the word representation for that cluster.

For a more rigorous treatment on this topic, one should refer to the original paper.

3 Training for Extrinsic Tasks

We have so far focused on intrinsic tasks and emphasized their importance in developing a good word embedding technique. Of course, the end goal of most real-world problems is to use the resulting word vectors for some other extrinsic task. Here we discuss the general approach for handling extrinsic tasks.

3.1 Problem Formulation

Most NLP extrinsic tasks can be formulated as classification tasks. For instance, given a sentence, we can classify the sentence to have positive, negative or neutral sentiment. Similarly, in named-entity recognition (NER), given a context and a central word, we want to classify the central word to be one of many classes. For the input, "Jim bought 300 shares of Acme Corp. in 2006", we would like a classified output "[Jim]_{Person} bought 300 shares of [Acme Corp.]_{Organization} in [2006]_{Time}."

For such problems, we typically begin with a training set of the form:

$$\{x^{(i)}, y^{(i)}\}_1^N$$

where $x^{(i)}$ is a d -dimensional word vector generated by some word embedding technique and $y^{(i)}$ is a C -dimensional one-hot vector which indicates the labels we wish to eventually predict (sentiments, other words, named entities, buy/sell decisions, etc.).

In typical machine learning tasks, we usually hold input data and target labels fixed and train weights using optimization techniques (such as gradient descent, L-BFGS, Newton's method, etc.). In NLP applications however, we introduce the idea of retraining the input word vectors when we train for extrinsic tasks. Let us discuss when and why we should consider doing this.

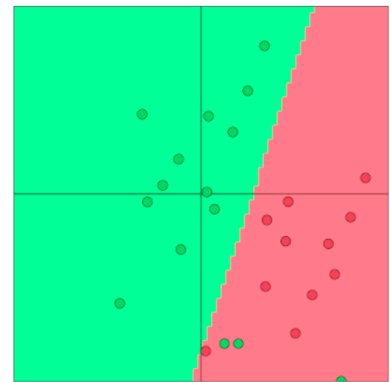


Figure 5: We can classify word vectors using simple linear decision boundaries such as the one shown here (2-D word vectors) using techniques such as logistic regression and SVMs

Implementation Tip: Word vector retraining should be considered for large training datasets. For small datasets, retraining word vectors will likely worsen performance.

3.2 Retraining Word Vectors

As we have discussed so far, the word vectors we use for extrinsic tasks are initialized by optimizing them over a simpler intrinsic task. In many cases, these pretrained word vectors are a good proxy for optimal word vectors for the extrinsic task and they perform well at the extrinsic task. However, it is also possible that the pretrained word vectors could be trained further (i.e. retrained) using the extrinsic task this time to perform better. However, retraining word vectors can be risky.

If we retrain word vectors using the extrinsic task, we need to ensure that the training set is large enough to cover most words from the vocabulary. This is because Word2Vec or GloVe produce semantically related words to be located in the same part of the word space. When we retrain these words over a small set of the vocabulary, these words are shifted in the word space and as a result, the performance over the final task could actually reduce. Let us explore this idea further using an example. Consider the pretrained vectors to be in a two dimensional space as shown in Figure 6. Here, we see that the word vectors are classified correctly on some extrinsic classification task. Now, if we retrain only two of those vectors because of a limited training set size, then we see in Figure 7 that one of the words gets misclassified because the boundary shifts as a result of word vector updates.

Thus, word vectors should not be retrained if the training data set is small. If the training set is large, retraining may improve performance.

3.3 Softmax Classification and Regularization

Let us consider using the Softmax classification function which has the form:

$$p(y_j = 1|x) = \frac{\exp(W_j \cdot x)}{\sum_{c=1}^C \exp(W_c \cdot x)}$$

Here, we calculate the probability of word vector x being in class j . Using the Cross-entropy loss function, we calculate the loss of such a training example as:

$$-\sum_{j=1}^C y_j \log(p(y_j = 1|x)) = -\sum_{j=1}^C y_j \log\left(\frac{\exp(W_j \cdot x)}{\sum_{c=1}^C \exp(W_c \cdot x)}\right)$$

Of course, the above summation will be a sum over $(C - 1)$ zero values since y_j is 1 only at a single index (at least for now) implying that x belongs to only 1 correct class. Thus, let us define k to be the

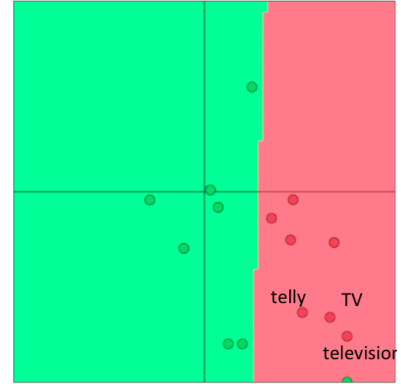


Figure 6: Here, we see that the words "Telly", "TV", and "Television" are classified correctly before retraining. "Telly" and "TV" are present in the extrinsic task training set while "Television" is only present in the test set.

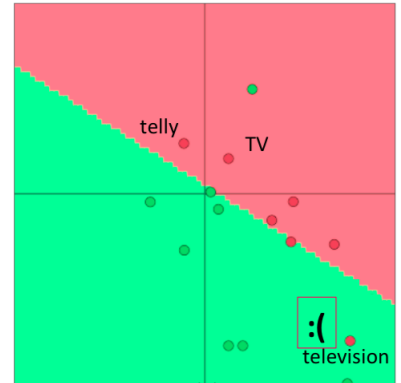


Figure 7: Here, we see that the words "Telly" and "TV" are classified correctly after training, but "Television" is not since it was not present in the training set.

index of the correct class. Thus, we can now simplify our loss to be:

$$-\log \left(\frac{\exp(W_{k \cdot} x)}{\sum_{c=1}^C \exp(W_{c \cdot} x)} \right)$$

We can then extend the above loss to a dataset of N points:

$$-\sum_{i=1}^N \log \left(\frac{\exp(W_{k(i) \cdot} x^{(i)})}{\sum_{c=1}^C \exp(W_{c \cdot} x^{(i)})} \right)$$

The only difference above is that $k(i)$ is now a function that returns the correct class index for example $x^{(i)}$.

Let us now try to estimate the number of parameters that would be updated if we consider training both, model weights (W), as well word vectors (x). We know that a simple linear decision boundary would require a model that takes in at least one d -dimensional input word vector and produces a distribution over C classes. Thus, to update the model weights, we would be updating $C \cdot d$ parameters. If we update the word vectors for every word in the vocabulary V as well, then we would be updating as many as $|V|$ word vectors, each of which is d -dimensional. Thus, the total number of parameters would be as many as $C \cdot d + |V| \cdot d$ for a simple linear classifier:

$$\nabla_{\theta} J(\theta) = \begin{bmatrix} \nabla_{W_1} \\ \vdots \\ \nabla_{W_d} \\ \nabla_{x_{aardvark}} \\ \vdots \\ \nabla_{x_{zebra}} \end{bmatrix}$$

This is an extremely large number of parameters considering how simple the model's decision boundary is - such a large number of parameters is highly prone to overfitting.

To reduce overfitting risk, we introduce a regularization term which poses the Bayesian belief that the parameters (θ) should be small in magnitude (i.e. close to zero):

$$-\sum_{i=1}^N \log \left(\frac{\exp(W_{k(i) \cdot} x^{(i)})}{\sum_{c=1}^C \exp(W_{c \cdot} x^{(i)})} \right) + \lambda \sum_{k=1}^{C \cdot d + |V| \cdot d} \theta_k^2$$

Minimizing the above cost function reduces the likelihood of the parameters taking on extremely large values just to fit the training set well and may improve generalization if the relative objective weight λ is tuned well. The idea of regularization becomes even more of a requirement once we explore more complex models (such as Neural Networks) which have far more parameters.

3.4 Window Classification

So far we have primarily explored the idea of predicting in extrinsic tasks using a single word vector x . In reality, this is hardly done because of the nature of natural languages. Natural languages tend to use the same word for very different meanings and we typically need to know the context of the word usage to discriminate between meanings. For instance, if you were asked to explain to someone what "to sanction" meant, you would immediately realize that depending on the context "to sanction" could mean "to permit" or "to punish". In most situations, we tend to use a sequence of words as input to the model. A sequence is a central word vector preceded and succeeded by context word vectors. The number of words in the context is also known as the context window size and varies depending on the problem being solved. Generally, narrower window sizes lead to better performance in syntactic tests while wider windows lead to better performance in semantic tests.

In order to modify the previously discussed Softmax model to use windows of words for classification, we would simply substitute $x^{(i)}$ with $x_{window}^{(i)}$ in the following manner:

$$x_{window}^{(i)} = \begin{bmatrix} x^{(i-2)} \\ x^{(i-1)} \\ x^{(i)} \\ x^{(i+1)} \\ x^{(i+2)} \end{bmatrix}$$

As a result, when we evaluate the gradient of the loss with respect to the words, we will receive gradients for the word vectors:

$$\delta_{window} = \begin{bmatrix} \nabla_{x^{(i-2)}} \\ \nabla_{x^{(i-1)}} \\ \nabla_{x^{(i)}} \\ \nabla_{x^{(i+1)}} \\ \nabla_{x^{(i+2)}} \end{bmatrix}$$

The gradient will of course need to be distributed to update the corresponding word vectors in implementation.

3.5 Non-linear Classifiers

We now introduce the need for non-linear classification models such as neural networks. We see in Figure 9 that a linear classifier misclassifies many datapoints. Using a non-linear decision boundary as shown in Figure 10, we manage to classify all training points accurately. Although oversimplified, this is a classic case demonstrating the need for non-linear decision boundaries. In the next set of notes,

... museums in Paris are amazing ...

Figure 8: Here, we see a central word with a symmetric window of length 2. Such context may help disambiguate between the place Paris and the name Paris.

Generally, narrower window sizes lead to better performance in syntactic tests while wider windows lead to better performance in semantic tests.

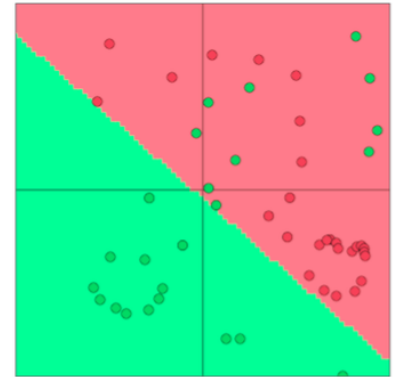


Figure 9: Here, we see that many examples are wrongly classified even though the best linear decision boundary is chosen. This is due linear decision boundaries have limited model capacity for this dataset.

we study neural networks as a class of non-linear models that have performed particularly well in deep learning applications.

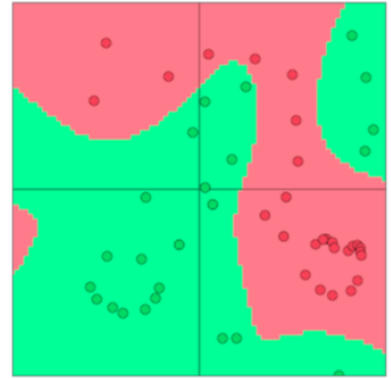


Figure 10: Here, we see that the non-linear decision boundary allows for much better classification of datapoints.