  
INSTRUCTIVO  
CREACIÓN  
USUARIO  
QUICKSIGHT



aws

The AWS logo, featuring the word 'aws' in white lowercase letters and the orange Amazon smile arrow below it. The background of the entire slide is a dark, stylized image of server racks in a data center, with a large orange arc connecting the text on the left to the AWS logo on the right.



## Sign in

QuickSight account name



NEXT

Are you an IAM or root user? [Sign in here](#)

Does your organization use an Identity Provider service for authentication? [Learn more](#)

Don't have a QuickSight account? [Create account](#)

# aws



1. Recibirá un correo con una invitación a unirse a la nueva herramienta Quick Sight

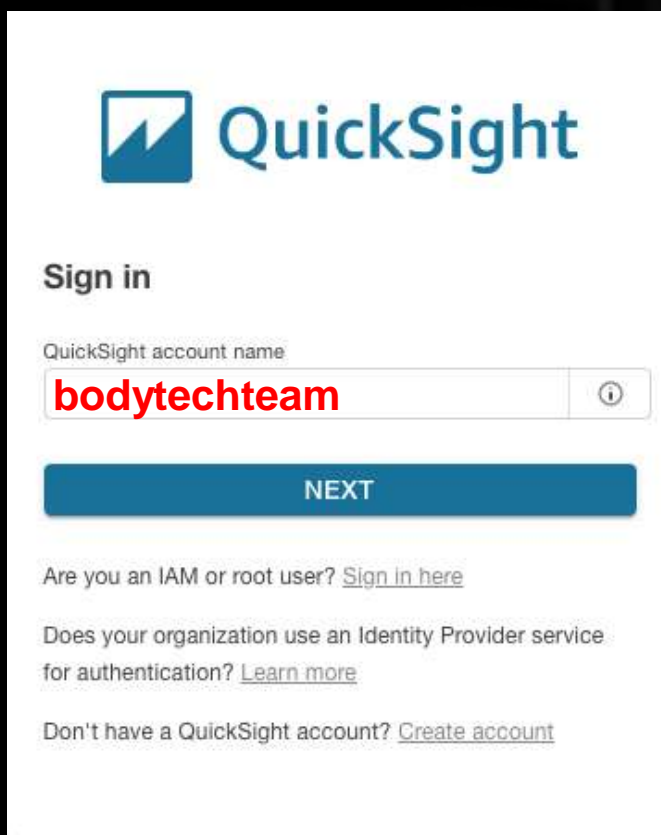



2. Aceptar y crear usuario y contraseña



3. Ingresar a la URL [QuickSight Sign-In](#)

En este primer campo debemos colocar la palabra **bodytechteam** y damos NEXT



 QuickSight

Sign in

QuickSight account name

**bodytechteam**

NEXT

Are you an IAM or root user? [Sign in here](#)

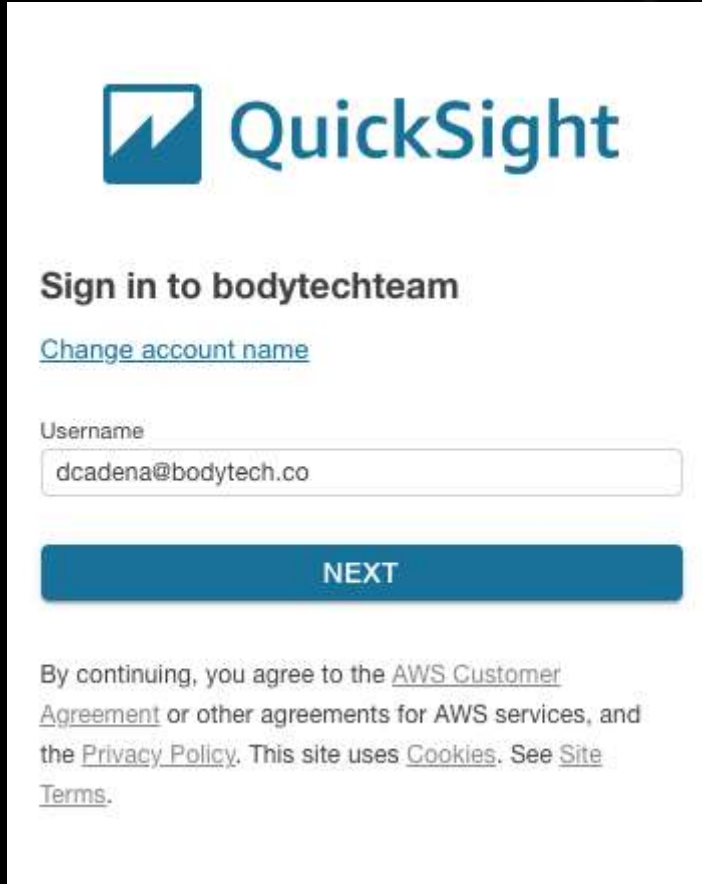
Does your organization use an Identity Provider service for authentication? [Learn more](#)

Don't have a QuickSight account? [Create account](#)




aws

Ingresamos el usuario de correo con el que nos registramos en la invitación y damos click en NEXT



The screenshot shows the QuickSight login interface. At the top is the QuickSight logo. Below it, the text 'Sign in to bodytechteam' is displayed, followed by a link to 'Change account name'. A 'Username' label is above a text input field containing 'dcadena@bodytech.co'. A blue 'NEXT' button is positioned below the input field. At the bottom, a paragraph of legal text states: 'By continuing, you agree to the [AWS Customer Agreement](#) or other agreements for AWS services, and the [Privacy Policy](#). This site uses [Cookies](#). See [Site Terms](#).'

 **QuickSight**

**Sign in to bodytechteam**

[Change account name](#)

Username

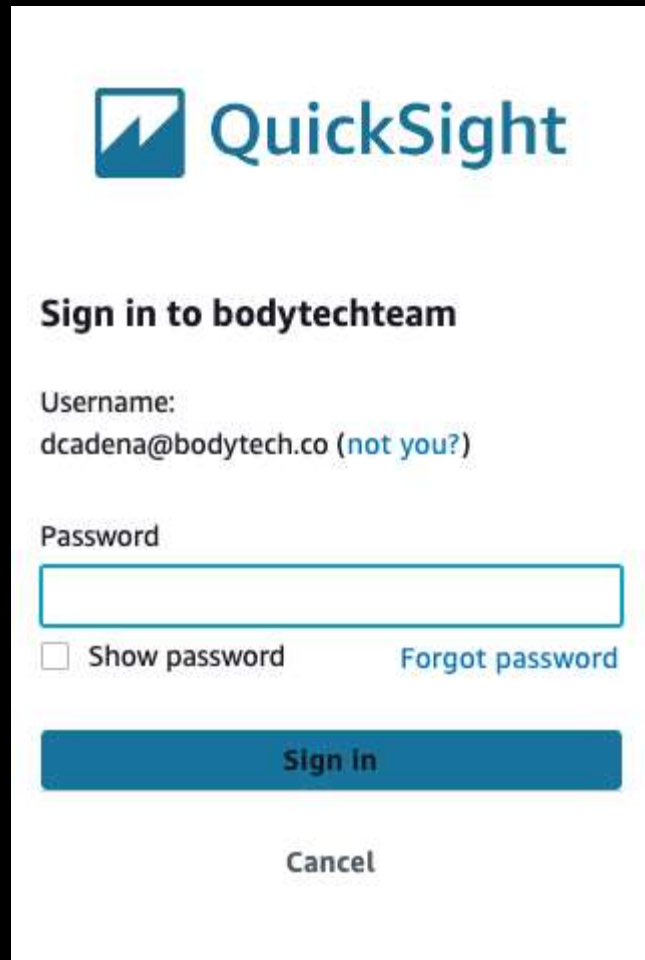
**NEXT**

By continuing, you agree to the [AWS Customer Agreement](#) or other agreements for AWS services, and the [Privacy Policy](#). This site uses [Cookies](#). See [Site Terms](#).



aws

Escribimos la contraseña, damos click en Sign in



The image shows a QuickSight login dialog box. At the top is the QuickSight logo. Below it is the text "Sign in to bodytechteam". The "Username:" field is pre-filled with "dcadena@bodytech.co" and has a link "(not you?)". The "Password:" field is empty. Below the password field are two links: "Show password" (with an unchecked checkbox) and "Forgot password". At the bottom are two buttons: "Sign in" and "Cancel".

**QuickSight**

**Sign in to bodytechteam**

Username:  
dcadena@bodytech.co ([not you?](#))

Password

☐ Show password [Forgot password](#)

**Sign in**

Cancel



The image shows the AWS logo, which consists of the word "aws" in a white, lowercase, sans-serif font, with the orange Amazon smile arrow underneath it. The background is a dark, stylized image of a server rack aisle.

aws



Encontramos el screen principal de los Dashboards compartidos al usuario

