



Data Analytics

cheapestelectriccars-ev...

Search

Tables

- Acceleration
- address
- aux addres
- BaseModel
- BodyStyle
- BootSpace
- Brand
- Capacity
- Car
- car_brands_India
- Drive
- Efficiency
- FastChargeSpeed
- Model
- Name
- PlugType
- power
- PowerTrain
- PriceinGermany
- PriceinUK
- Range
- RapidCharge
- region

Pages

Columns

Rows

Filters

BodyStyle

Marks

Circle

Color

Size

Label

Detail

Tooltip

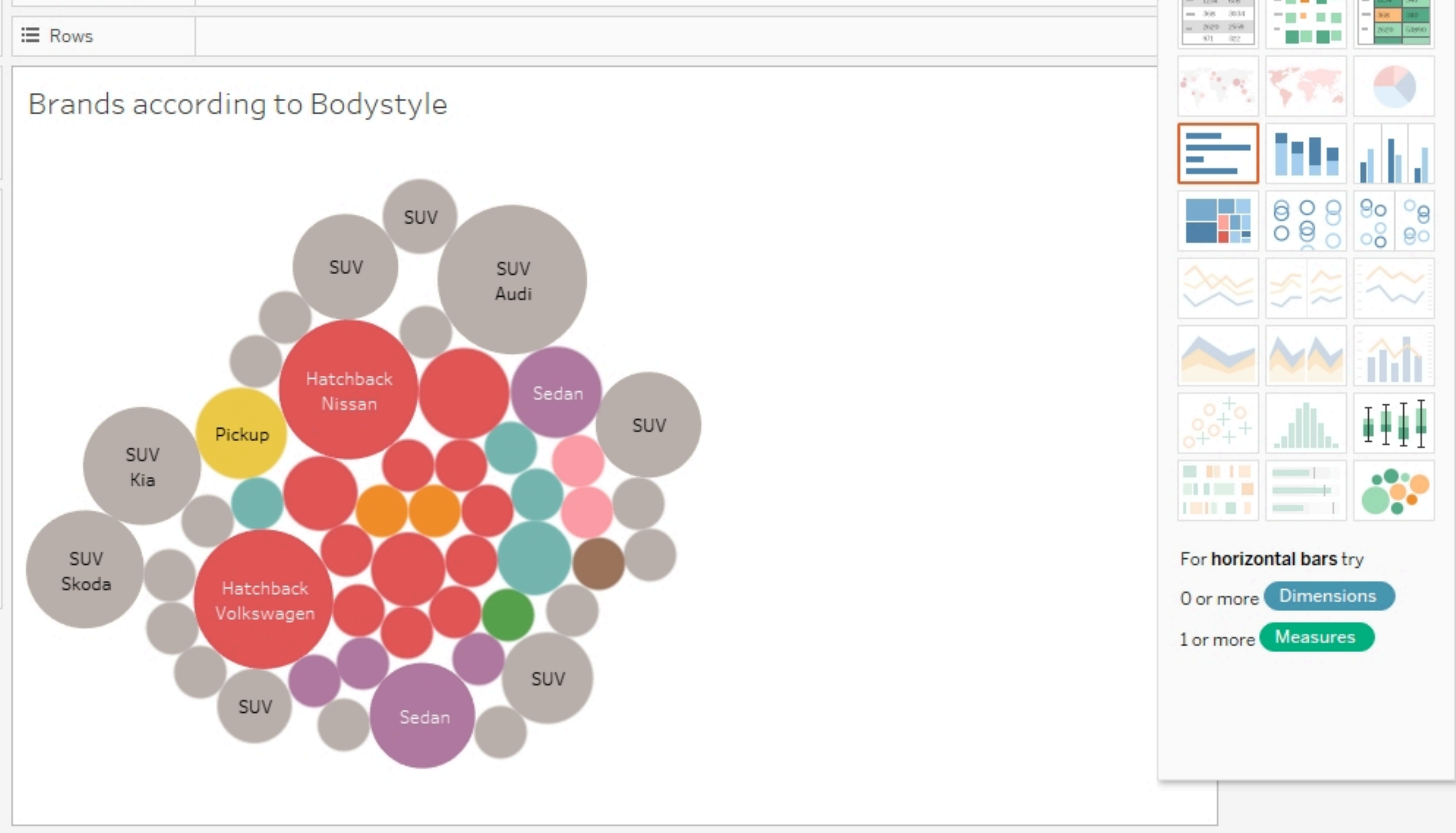
AGG(Bodystyl..

BodyStyle

Brand

BodyStyle

Brands according to Bodystyle



For **horizontal bars** try

0 or more **Dimensions**

1 or more **Measures**

Data Source Brands according to Bodystyle Brand filter by Power train type No of models by each brand Different brands of electric cars ... Different Electric Car brands in I... Dashboard 2 Story 1

49 marks 1 row by 1 column SUM of AGG(Bodystyle_count): 98



Data Analytics

cheapestelectriccars-ev...

Search

Tables

- Acceleration
- address
- aux addres
- BaseModel
- BodyStyle
- BootSpace
- Brand
- Capacity
- Car
- car_brands_India
- Drive
- Efficiency
- FastChargeSpeed
- Model
- Name
- PlugType
- power
- PowerTrain
- PriceinGermany
- PriceinUK
- Range
- RapidCharge
- region

Pages

Columns

Rows

Filters

Marks

Automatic

Color

Size

Label

Detail

Tooltip

CNT(Car)

CNT(Car)

car_brands_In..

Brand filter by Power train type



For horizontal bars try

0 or more Dimensions

1 or more Measures

Data Source Brands according to Bodystyle Brand filter by Power train type No of models by each brand Different brands of electric cars ... Different Electric Car brands in l... Dashboard 2 Story 1

10 marks 1 row by 1 column SUM of CNT(Car): 12

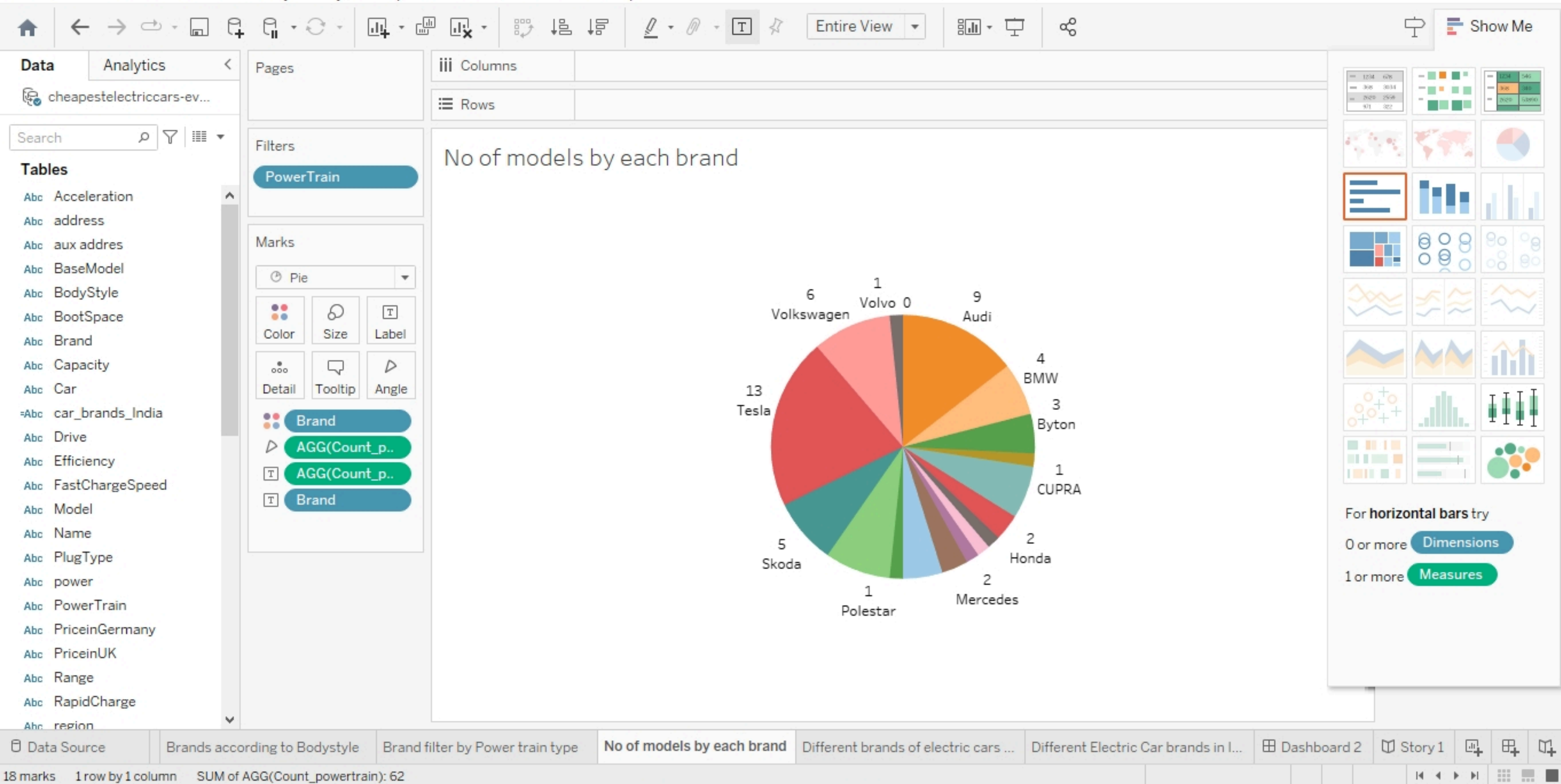


Tableau interface showing a worksheet titled "Different brands of electric cars globally". The worksheet displays a single value, 32, representing the sum of CNTD(Brand).

The interface includes the following components:

- Left Panel:** Contains the "Data" pane with a search bar and a list of fields. The "Tables" pane lists fields such as Acceleration, address, aux addres, BaseModel, BodyStyle, BootSpace, Brand, Capacity, Car, car_brands_India, Drive, Efficiency, FastChargeSpeed, Model, Name, PlugType, power, PowerTrain, PriceinGermany, PriceinUK, Range, RapidCharge, and region.
- Columns Shelf:** Labeled "Columns".
- Rows Shelf:** Labeled "Rows".
- Marks Card:** Set to "Automatic". The mark type is "CNTD(Brand)".
- Right Panel:** Contains a "Show Me" button and a grid of visualization suggestions. A tooltip for horizontal bars suggests using "Dimensions" (0 or more) and "Measures" (1 or more).

The status bar at the bottom indicates: 1 mark, 1 row by 1 column, SUM of CNTD(Brand): 32.

Home Navigation Actions Standard Share

Data Analytics Pages Columns Rows

Search cheapestelectriccars-ev...

Tables

- Acceleration
- address
- aux addres
- BaseModel
- BodyStyle
- BootSpace
- Brand
- Capacity
- Car
- car_brands_India
- Drive
- Efficiency
- FastChargeSpeed
- Model
- Name
- PlugType
- power
- PowerTrain
- PriceinGermany
- PriceinUK
- Range
- RapidCharge
- region

Filters

Marks

Automatic

Color Size Text

Detail Tooltip


CNTD(car_bra..)

Different Electric Car brands in India

9

1 mark 1 row by 1 column SUM of CNTD(car_brands_India): 9

Dashboard 2 Story 1



For **horizontal bars** try

0 or more **Dimensions**

1 or more **Measures**