

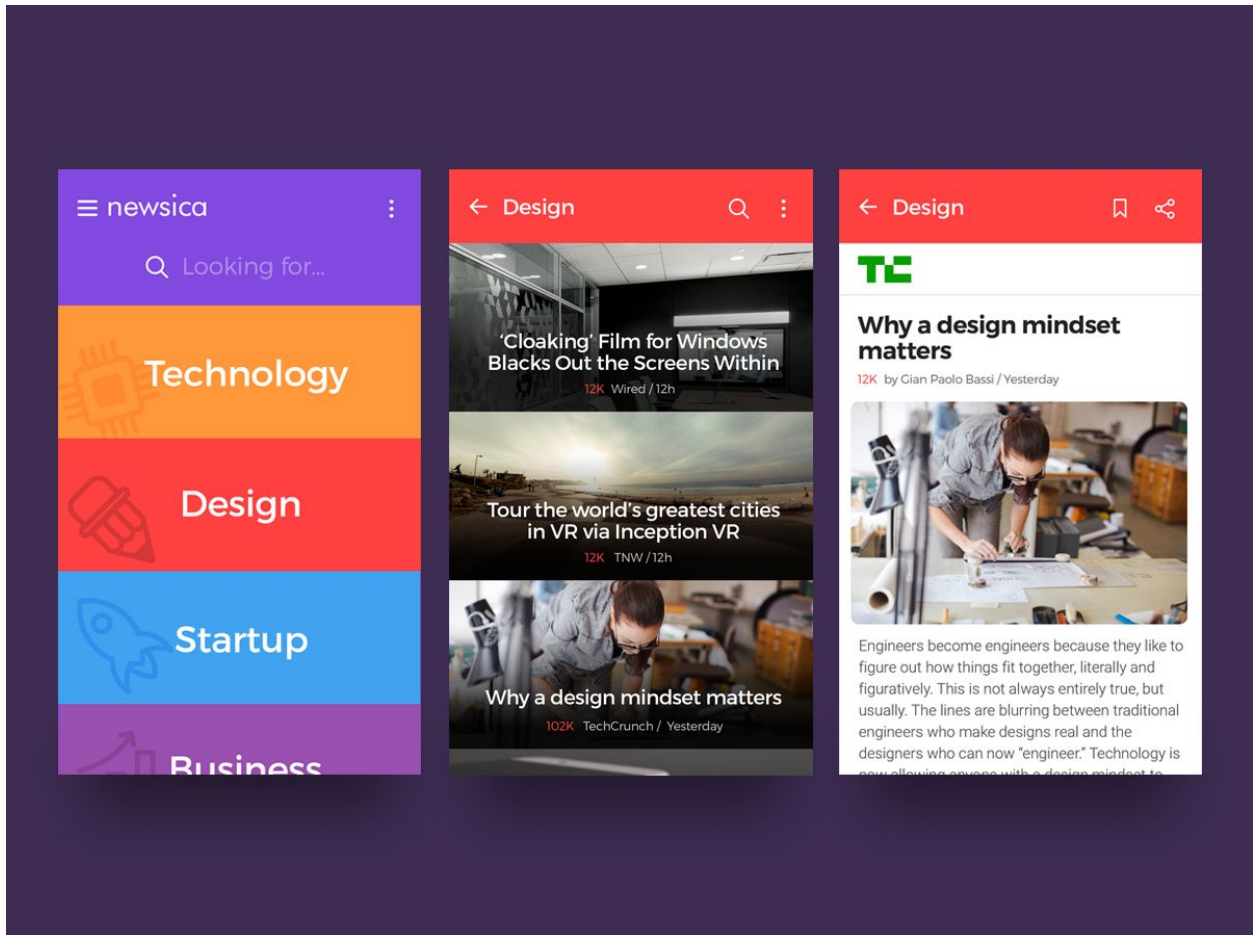


4LOOP

NEWSICA

NEWSFEED APP Concept for Mobile App Development Training

FEATURES



THEMING

positive : #42A5EF
balanced: #32db64
calm: #9a50af
energized: #ff973b
royal: #844AE7
assertive: #FF4141
light: #f4f4f4
dark: #222

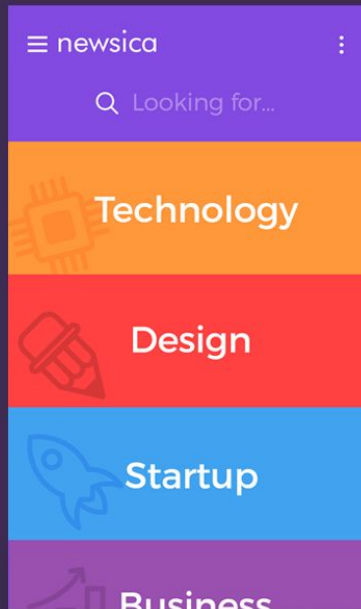
Note:

IONIC 2: use SASS to apply this. To change the theme, just tweak the `$colors` map in your `src/theme/variables.scss` file:



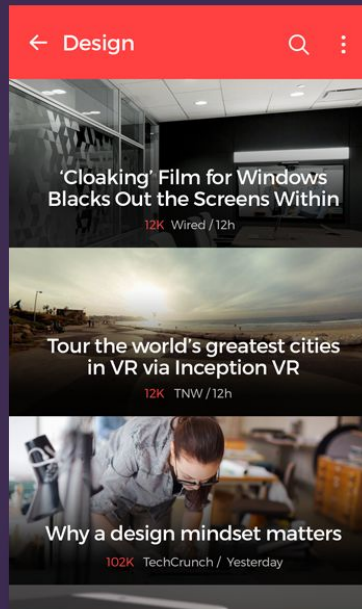
MAIN PAGE

Can be a list of News Source or if you choose one news source then this must be a list news category

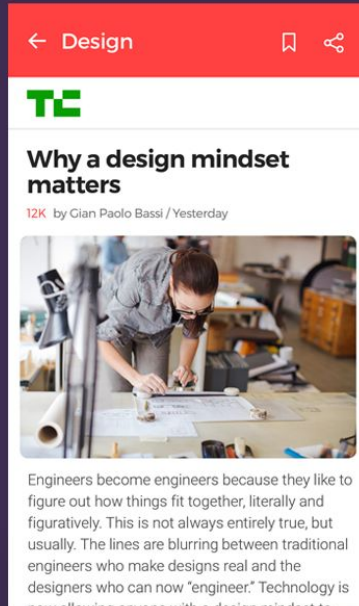


NEWS LIST

List of News base on category or source



NEWS DETAILS



To view the full article of the app, add InApp Browser Cordova plugin to open webpage or website inside the app

IONIC 2:

Use Ionic-Native

<http://ionicframework.com/docs/v2/native/>

InApp Browser

<http://ionicframework.com/docs/v2/native/inappbrowser/>

IONIC 1:

Use **ngCordova** Library and follow the docs that is equivalent library on the above libraries



UX / UI FLOW

To view how the app will behave when run, serve or emulated check this link

<https://assets.materialup.com/uploads/f18cfbb8-9ec2-4668-9b19-f4c5ee75d757/preview.gif>

API / DATA SOURCE

<https://newsapi.org/>

Sign up to acquire the API Key and use the key for API request

use SOURCES for MAIN PAGE data

use ARTICLES for NEWS LIST

TIMEFRAME

The estimated timeframe to finish this app will be 1 week

RESOURCES

GUIDES IONIC 2

- [Typescript](#)
- [Developer Tips](#)
- [Third Party Libs](#)
- [Understanding Ionic 2: Imports](#)

VIDEOS IONIC 2

- [Ionic 2 Crash Course](#)
- [Ionic & Async](#)
- [Building a TODO app in Ionic 2](#)

GUIDES IONIC 1

<https://ionicframework.com/docs/v1/>

