

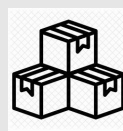


\$34.0M

This month 2.53M
MOM % -10.8%



2M



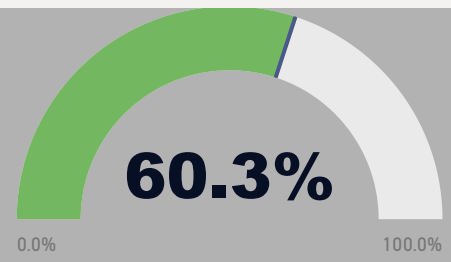
6K



\$13.5M



\$20.5M



Bars

Bites

Other

Australia

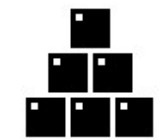
Canada

India

New Zealand

UK

USA



Sales

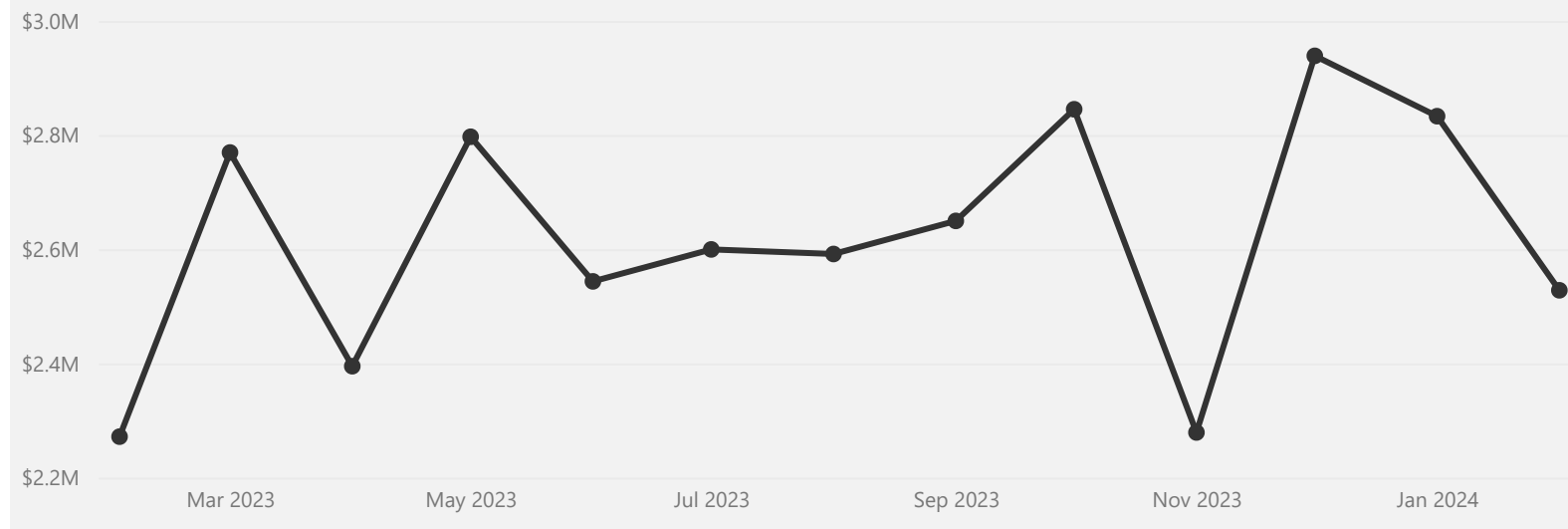
Boxes

Shipments

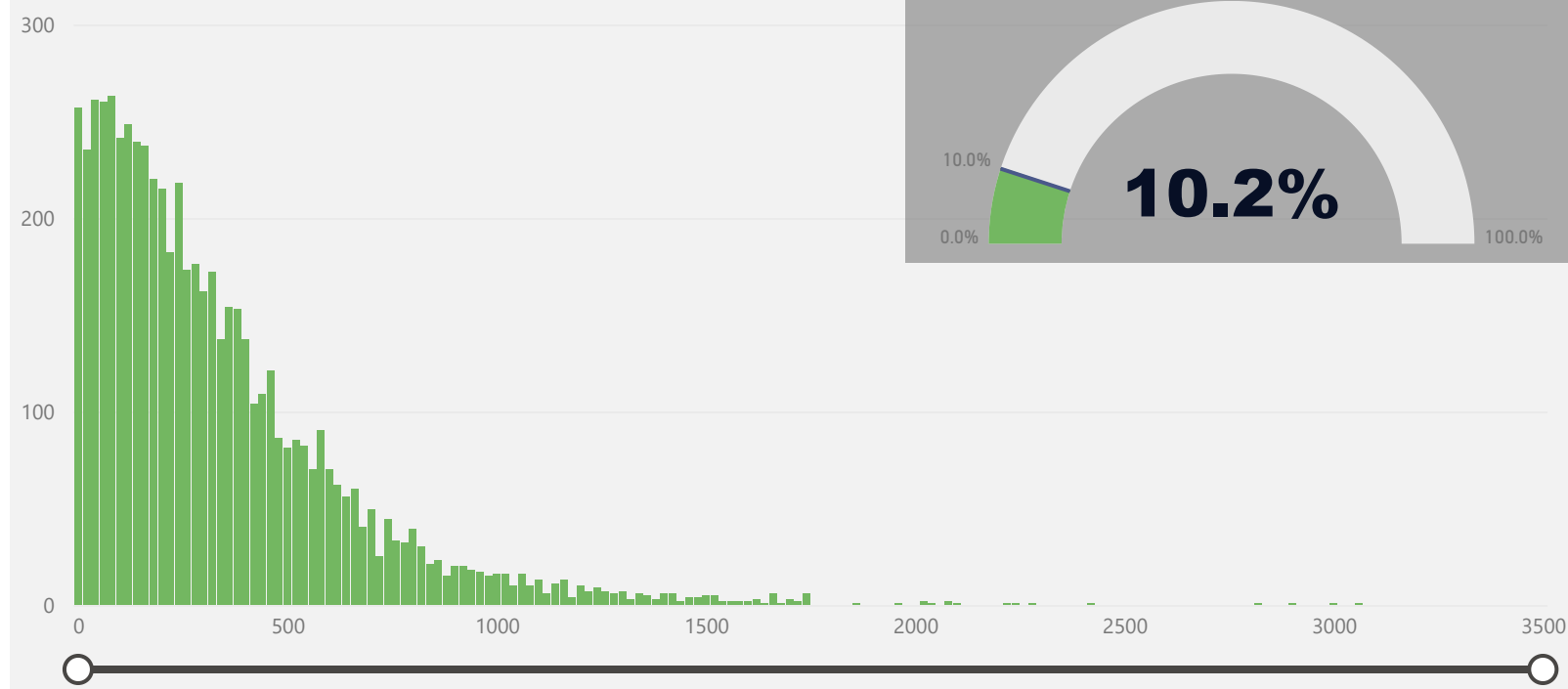
costs

Profit

Sales by Start of Month




























Shipments Analysis

**LBS %**

10.2%

Sales Person	Sales	Profit	LBS %	profit %	Target
--------------	-------	--------	-------	----------	--------

	Dennison Crosswaite	\$1,337.2K	\$782.5K	10.4%	<div><div></div></div>	58.5%	
	Oby Sorrel	\$1,399.7K	\$803.3K	9.2%	<div><div></div></div>	57.4%	
	Brien Boise	\$1,307.1K	\$815.0K	9.6%	<div><div></div></div>	62.4%	
	Mallorie Waber	\$1,265.6K	\$738.9K	12.9%	<div><div></div></div>	58.4%	
	Wilone O'Kielt	\$1,341.2K	\$800.3K	13.6%	<div><div></div></div>	59.7%	
	Curtice Advani	\$1,386.7K	\$835.6K	9.0%	<div><div></div></div>	60.3%	
	Barr Faughny	\$1,334.3K	\$792.2K	10.0%	<div><div></div></div>	59.4%	
	Van Tuxwell	\$1,376.5K	\$889.9K	8.9%	<div><div></div></div>	64.7%	
	Roddy Speechley	\$1,329.9K	\$806.9K	8.6%	<div><div></div></div>	60.7%	
	Beverie Moffet	\$1,345.7K	\$722.6K	10.1%	<div><div></div></div>	53.7%	
	Ches Bonnell	\$1,219.3K	\$654.1K	6.6%	<div><div></div></div>	53.6%	
	Gunar Cockshoot	\$1,382.4K	\$860.3K	10.7%	<div><div></div></div>	62.2%	
	Kaine Padly	\$1,380.4K	\$845.0K	10.9%	<div><div></div></div>	61.2%	
	Husein Augar	\$1,473.1K	\$926.9K	13.3%	<div><div></div></div>	62.9%	
	Jehu Rudeforth	\$1,388.2K	\$853.2K	7.3%	<div><div></div></div>	61.5%	

Auto recovery contains some re...

View recovered files

