




STATEMENT OF VOTE

PRESIDENTIAL GENERAL ELECTION


NOVEMBER 5, 2024

KIMBERLY L. GRADY
REGISTRAR OF VOTERS



VOTER'S CHOICE
AMADOR COUNTY

You choose when, where, and how to vote




**CERTIFICATION OF
COUNTY CLERK/REGISTRAR OF VOTERS
OF THE RESULTS OF THE CANVASS
OF THE NOVEMBER 5, 2024,
PRESIDENTIAL GENERAL ELECTION**

STATE OF CALIFORNIA }
COUNTY OF AMADOR } ss.

I, Kimberly L. Grady, County Clerk/Registrar of Voters of Amador County, do hereby certify that, in pursuance to the provisions of Elections Code Section 15300, et seq., I did canvass the results of the votes cast in the Presidential General Election held in said County on November 5, 2024, for measures and contests that were submitted to the vote of the voters, and that the Statement of Votes Cast, to which this certificate is attached, is full, true and correct.

I hereby set my hand and official seal this 3rd day of December, 2024 at the County of Amador.



Registrar of Voters
County of Amador
State of California



HELP AMERICA VOTE ACT OF 2002 CERTIFICATION OF ELECTIONS OFFICIAL

STATE OF CALIFORNIA }
COUNTY OF AMADOR } ss.

Pursuant to the statewide voter registration list requirements set forth in the Help America Vote Act of 2002 (HAVA) 52 U.S.C § 21083),

I, Kimberly L. Grady, County Clerk/Registrar of Voters for the County of Amador, State of California, hereby certify that I complied with all provisions of Chapter 2 of Division 7 of Title 2 of the California Code of Regulations for the Federal election held on the 5th day of November 2024, in the County of Amador, State of California, and all elections consolidated therewith.

I hereby set my hand and official seal this 3rd day of December, 2024 at the County of Amador.

Kimberly L Grady
Registrar of Voters
County of Amador
State of California



TABLE OF CONTENTS

Office Type	Contests	Page #
Statistics	Registration and Turnout Information	1 – 2
Voter-Nominated	President of the United States	2 – 4
	United States Senator – Full Term and Unexpired Term	5 – 6
	United States Representative District #5 and Member of State Assembly District #1	7 – 8
	Member of State Assembly District #9	9
School Offices	Amador County Unified School District, Trustee Area 4	10
	Amador County Unified School District, Trustee Area 5	11
County Offices	County of Supervisor District #2	12
City Offices	Councilmember, City of Ione	13
	City Clerk, City of Ione	14
	City Treasurer, City of Ione	15
	Councilmember, City of Plymouth, Full Term	16
	Councilmember, City of Plymouth, Short Term	17
	City Clerk, City of Plymouth	18
	City Treasurer, City of Plymouth	19
	Councilmember, City of Sutter Creek	20
State Propositions	Proposition #2 and Proposition #3	21 – 22
	Proposition #4 and Proposition #5	23 – 24
	Proposition #6 and Proposition #32	25 – 26
	Proposition #33 and Proposition #34	27 – 28
	Proposition #35 and Proposition #36	29 – 30
Local Measures	Measure Q – Unincorporated Area and Measure L – City of Ione	31 – 32
	Measure M and Measure O – City of Plymouth	33
	Measure P – City of Sutter Creek	34

Attachments will follow page 34 of the Statement of Vote:

- 1% Manual Tally Report
- List of Voting Centers and Drop Boxes
- Regular Precinct to Voting Precinct Cross Reference
- Write In Report

	STATISTICS			
	Registered Voters - Total	Ballots Cast - Total	Ballots Cast - Blank	Voter Turnout - Total
CP01	1,310	1,145	0	87.4%
CP02	1,041	883	0	84.82%
CP03	763	628	0	82.31%
CP04	904	783	0	86.62%
CP05	529	459	1	86.77%
CP06	2,338	2,004	1	85.71%
CP07	1,440	1,195	0	82.99%
CP08	612	533	0	87.09%
CP09	132	115	0	87.12%
CP10	300	236	0	78.67%
CP11	143	138	0	96.5%
CP12	1,137	1,004	0	88.3%
CP13	686	595	1	86.73%
CP14	981	842	2	85.83%
CP15	1,350	1,134	0	84%
CP16	825	677	0	82.06%
CP17	834	711	0	85.25%
CP18	1,032	920	1	89.15%
CP19	502	448	0	89.24%
CP20	790	679	0	85.95%
CP21	666	574	0	86.19%
CP22	765	671	0	87.71%
CP23	805	717	0	89.07%
CP24	855	751	0	87.84%
CP25	86	73	0	84.88%
CP26	42	36	0	85.71%
CP27	218	174	0	79.82%
CP28	685	622	1	90.8%
CP29	872	765	0	87.73%
CP30	774	616	0	79.59%
CP31	949	777	0	81.88%
CP32	32	31	0	96.88%

	STATISTICS			
	Registered Voters - Total	Ballots Cast - Total	Ballots Cast - Blank	Voter Turnout - Total
CP33	12	11	0	91.67%
CP34	147	131	0	89.12%
CP35	108	88	0	81.48%
CP36	144	118	0	81.94%
CP37	27	24	0	88.89%
CP38	99	85	0	85.86%
CP39	102	87	0	85.29%
CP40	61	51	0	83.61%
CP41	631	544	0	86.21%
CP42	121	96	0	79.34%
CP43	65	55	0	84.62%
CP44	105	94	0	89.52%
CP45	45	41	0	91.11%
CP46	381	336	0	88.19%
CP47	75	65	0	86.67%
Totals	26,521	22,762	7	

President and Vice President														
VOTE FOR 1														
47 of 47 Precincts Reporting														
	DONALD J. TRUMP	CLAUDIA DE LA CRUZ	KAMALA D. HARRIS	ROBERT F. KENNEDY JR.	CHASE OLIVER	JILL STEIN	Write-in Totals	Write-in: Peter Sonski/Lauren Onak	Write-in: Not Valid	Write-in: Not Assigned	Total Votes Cast	Overvotes	Undervotes	Contest Total
CP01	630	4	463	17	8	2	5	0	5	0	1,129	1	15	1,145
CP02	516	1	335	13	5	1	5	0	5	0	876	0	7	883
CP03	310	1	275	16	4	3	6	1	5	0	615	3	10	628
CP04	529	2	221	7	4	3	9	0	9	0	775	0	8	783
CP05	285	2	148	5	3	5	2	0	2	0	450	0	9	459
CP06	1,329	2	595	35	4	2	13	0	13	0	1,980	2	22	2,004
CP07	844	3	303	18	4	3	9	0	9	0	1,184	0	11	1,195
CP08	388	2	123	10	2	0	2	0	2	0	527	0	6	533
CP09	87	0	25	0	1	0	1	0	1	0	114	0	1	115

	President and Vice President													
	VOTE FOR 1													
	47 of 47 Precincts Reporting													
	DONALD J. TRUMP	CLAUDIA DE LA CRUZ	KAMALA D. HARRIS	ROBERT F. KENNEDY JR.	CHASE OLIVER	JILL STEIN	Write-in Totals	Write-in: Peter Sonski/Lauren Onak	Write-in: Not Valid	Write-in: Not Assigned	Total Votes Cast	Overvotes	Undervotes	Contest Total
CP10	163	0	65	4	1	0	1	0	1	0	234	0	2	236
CP11	45	1	89	1	2	0	0	0	0	0	138	0	0	138
CP12	606	5	350	20	7	2	2	0	2	0	992	1	11	1,004
CP13	367	0	205	10	4	0	1	0	1	0	587	0	8	595
CP14	518	2	290	8	3	4	5	0	5	0	830	2	10	842
CP15	673	5	417	14	7	4	7	0	7	0	1,127	0	7	1,134
CP16	409	1	240	10	7	1	2	0	2	0	670	1	6	677
CP17	393	1	286	14	2	2	1	0	1	0	699	1	11	711
CP18	450	3	421	11	10	3	8	0	8	0	906	0	14	920
CP19	267	1	162	10	0	1	1	0	1	0	442	0	6	448
CP20	438	1	221	3	5	4	1	0	1	0	673	0	6	679
CP21	371	0	186	1	2	4	4	0	4	0	568	0	6	574
CP22	408	7	229	11	2	3	2	0	2	0	662	0	9	671
CP23	416	4	274	8	5	3	3	0	3	0	713	0	4	717
CP24	428	2	292	10	7	2	6	0	6	0	747	0	4	751
CP25	43	1	27	2	0	0	0	0	0	0	73	0	0	73
CP26	24	1	8	2	0	0	1	0	1	0	36	0	0	36
CP27	85	0	82	1	0	4	1	0	1	0	173	0	1	174
CP28	390	5	206	7	3	2	3	0	3	0	616	0	6	622
CP29	470	5	264	11	5	3	4	0	4	0	762	1	2	765
CP30	411	2	173	12	3	3	6	0	6	0	610	1	5	616
CP31	607	1	141	13	5	1	7	0	7	0	775	0	2	777
CP32	15	0	14	2	0	0	0	0	0	0	31	0	0	31
CP33	10	0	1	0	0	0	0	0	0	0	11	0	0	11
CP34	85	0	38	6	0	1	0	0	0	0	130	0	1	131
CP35	74	0	10	0	2	0	1	0	1	0	87	0	1	88
CP36	89	0	26	1	0	1	0	0	0	0	117	0	1	118
CP37	12	0	12	0	0	0	0	0	0	0	24	0	0	24
CP38	42	0	41	0	1	0	1	0	1	0	85	0	0	85
CP39	44	0	41	0	0	1	0	0	0	0	86	1	0	87

	President and Vice President													
	VOTE FOR 1													
	47 of 47 Precincts Reporting													
	DONALD J. TRUMP	CLAUDIA DE LA CRUZ	KAMALA D. HARRIS	ROBERT F. KENNEDY JR.	CHASE OLIVER	JILL STEIN	Write-in Totals	Write-in: Peter Sonski/Lauren Onak	Write-in: Not Valid	Write-in: Not Assigned	Total Votes Cast	Overvotes	Undervotes	Contest Total
CP40	30	0	20	0	0	0	0	0	0	50	0	1	51	
CP41	338	2	184	8	6	2	1	0	1	541	0	3	544	
CP42	64	0	26	2	0	1	0	0	0	93	0	3	96	
CP43	26	0	27	1	0	0	1	0	1	55	0	0	55	
CP44	54	0	40	0	0	0	0	0	0	94	0	0	94	
CP45	25	0	12	1	1	2	0	0	0	41	0	0	41	
CP46	196	1	129	3	3	1	1	0	1	334	0	2	336	
CP47	14	0	46	1	2	0	2	0	2	65	0	0	65	
Totals	14,018	68	7,783	329	130	74	125	1	124	0	22,527	14	221	22,762

	United States Senator - Full Term						United States Senator - Partial/Unexpired Term					
	VOTE FOR 1						VOTE FOR 1					
	47 of 47 Precincts Reporting						47 of 47 Precincts Reporting					
	STEVE GARVEY	ADAM B. SCHIFF	Total Votes Cast	Overvotes	Undervotes	Contest Total	STEVE GARVEY	ADAM B. SCHIFF	Total Votes Cast	Overvotes	Undervotes	Contest Total
CP01	671	440	1,111	0	34	1,145	644	432	1,076	0	69	1,145
CP02	546	310	856	0	27	883	527	311	838	0	45	883
CP03	327	273	600	0	28	628	299	275	574	0	54	628
CP04	550	225	775	1	7	783	529	219	748	0	35	783
CP05	303	139	442	0	17	459	295	133	428	0	31	459
CP06	1,393	532	1,925	0	79	2,004	1,348	515	1,863	0	141	2,004
CP07	852	293	1,145	0	50	1,195	829	288	1,117	0	78	1,195
CP08	399	123	522	0	11	533	390	117	507	0	26	533
CP09	89	19	108	0	7	115	86	17	103	0	12	115
CP10	157	63	220	0	16	236	153	61	214	0	22	236
CP11	50	86	136	0	2	138	50	83	133	0	5	138
CP12	649	336	985	0	19	1,004	627	334	961	0	43	1,004
CP13	376	195	571	1	23	595	363	191	554	0	41	595
CP14	539	273	812	0	30	842	519	273	792	0	50	842
CP15	691	406	1,097	0	37	1,134	677	401	1,078	0	56	1,134
CP16	420	236	656	0	21	677	395	231	626	0	51	677
CP17	399	287	686	1	24	711	386	281	667	0	44	711
CP18	490	393	883	0	37	920	472	396	868	0	52	920
CP19	288	144	432	0	16	448	273	144	417	0	31	448
CP20	446	206	652	0	27	679	435	201	636	0	43	679
CP21	377	179	556	0	18	574	360	182	542	0	32	574
CP22	425	218	643	1	27	671	408	215	623	1	47	671
CP23	436	264	700	0	17	717	421	261	682	0	35	717
CP24	447	283	730	0	21	751	439	277	716	0	35	751
CP25	43	28	71	0	2	73	40	28	68	0	5	73
CP26	29	7	36	0	0	36	28	7	35	0	1	36
CP27	82	79	161	0	13	174	76	80	156	0	18	174
CP28	404	205	609	1	12	622	390	195	585	0	37	622
CP29	475	262	737	1	27	765	463	257	720	0	45	765
CP30	419	174	593	0	23	616	410	168	578	0	38	616

	United States Senator - Full Term						United States Senator - Partial/Unexpired Term					
	VOTE FOR 1						VOTE FOR 1					
	47 of 47 Precincts Reporting						47 of 47 Precincts Reporting					
	STEVE GARVEY	ADAM B. SCHIFF	Total Votes Cast	Overvotes	Undervotes	Contest Total	STEVE GARVEY	ADAM B. SCHIFF	Total Votes Cast	Overvotes	Undervotes	Contest Total
CP31	605	146	751	1	25	777	599	137	736	1	40	777
CP32	17	12	29	0	2	31	18	10	28	0	3	31
CP33	9	1	10	0	1	11	9	1	10	0	1	11
CP34	90	36	126	0	5	131	89	35	124	0	7	131
CP35	77	11	88	0	0	88	74	10	84	0	4	88
CP36	89	26	115	0	3	118	87	25	112	0	6	118
CP37	12	11	23	0	1	24	12	11	23	0	1	24
CP38	43	39	82	0	3	85	43	37	80	0	5	85
CP39	46	40	86	0	1	87	44	40	84	0	3	87
CP40	30	18	48	0	3	51	30	18	48	0	3	51
CP41	351	171	522	0	22	544	335	177	512	0	32	544
CP42	71	23	94	0	2	96	66	26	92	0	4	96
CP43	28	26	54	0	1	55	27	26	53	0	2	55
CP44	53	33	86	0	8	94	48	33	81	0	13	94
CP45	28	11	39	0	2	41	27	12	39	0	2	41
CP46	196	125	321	0	15	336	194	125	319	0	17	336
CP47	17	47	64	0	1	65	17	46	63	0	2	65
Totals	14,534	7,454	21,988	7	767	22,762	14,051	7,342	21,393	2	1,367	22,762

	United States Representative District 5						Member of the State Assembly District 1					
	VOTE FOR 1						VOTE FOR 1					
	47 of 47 Precincts Reporting						39 of 39 Precincts Reporting					
	TOM MCCLINTOCK	MICHAEL J. "MIKE" BARKLEY	Total Votes Cast	Overvotes	Undervotes	Contest Total	HEATHER HADWICK	TENESSA AUDETTE	Total Votes Cast	Overvotes	Undervotes	Contest Total
CP01	672	434	1,106	0	39	1,145	600	237	837	0	308	1,145
CP02	548	313	861	0	22	883	477	187	664	0	219	883
CP03	335	261	596	0	32	628	317	126	443	0	185	628
CP04	551	217	768	0	15	783	441	163	604	1	178	783
CP05	301	137	438	0	21	459	243	98	341	0	118	459
CP06	1,388	534	1,922	0	82	2,004						
CP07	845	296	1,141	0	54	1,195						
CP08	408	116	524	0	9	533						
CP09	86	20	106	0	9	115						
CP10	165	61	226	0	10	236						
CP11	46	88	134	0	4	138	62	21	83	0	55	138
CP12	654	321	975	0	29	1,004	552	214	766	1	237	1,004
CP13	383	191	574	0	21	595	346	133	479	0	116	595
CP14	532	279	811	0	31	842	477	172	649	1	192	842
CP15	708	387	1,095	0	39	1,134	604	261	865	1	268	1,134
CP16	423	226	649	0	28	677	385	128	513	0	164	677
CP17	402	278	680	0	31	711	376	142	518	0	193	711
CP18	496	382	878	0	42	920	404	200	604	0	316	920
CP19	281	152	433	0	15	448	235	110	345	0	103	448
CP20	449	201	650	0	29	679	372	161	533	1	145	679
CP21	380	173	553	0	21	574	323	134	457	0	117	574
CP22	424	218	642	0	29	671	367	160	527	0	144	671
CP23	436	265	701	0	16	717	389	152	541	1	175	717
CP24	455	277	732	0	19	751	433	130	563	0	188	751
CP25	43	27	70	0	3	73	37	15	52	0	21	73
CP26	27	8	35	0	1	36	20	10	30	0	6	36
CP27	77	78	155	0	19	174	85	27	112	0	62	174
CP28	411	194	605	0	17	622	366	141	507	0	115	622
CP29	487	251	738	0	27	765	437	164	601	0	164	765
CP30	427	174	601	0	15	616						

	United States Representative District 5						Member of the State Assembly District 1					
	VOTE FOR 1						VOTE FOR 1					
	47 of 47 Precincts Reporting						39 of 39 Precincts Reporting					
	TOM MCCLINTOCK	MICHAEL J. "MIKE" BARKLEY	Total Votes Cast	Overvotes	Undervotes	Contest Total	HEATHER HADWICK	TENESSA AUDETTE	Total Votes Cast	Overvotes	Undervotes	Contest Total
CP31	610	143	753	1	23	777						
CP32	14	10	24	0	7	31						
CP33	9	1	10	0	1	11	7	2	9	0	2	11
CP34	91	36	127	0	4	131	76	35	111	0	20	131
CP35	75	13	88	0	0	88	58	18	76	0	12	88
CP36	90	26	116	0	2	118	63	32	95	0	23	118
CP37	13	11	24	0	0	24	16	5	21	0	3	24
CP38	43	37	80	0	5	85	43	20	63	0	22	85
CP39	46	39	85	0	2	87	45	24	69	0	18	87
CP40	29	19	48	0	3	51	24	13	37	0	14	51
CP41	353	176	529	1	14	544	315	117	432	0	112	544
CP42	69	27	96	0	0	96	54	26	80	0	16	96
CP43	29	25	54	0	1	55	21	13	34	0	21	55
CP44	53	32	85	0	9	94	42	13	55	0	39	94
CP45	28	10	38	0	3	41	21	8	29	0	12	41
CP46	198	125	323	0	13	336	177	66	243	0	93	336
CP47	17	47	64	0	1	65	24	12	36	0	29	65
Totals	14,607	7,336	21,943	2	817	22,762	9,334	3,690	13,024	6	4,225	17,255

	Member of the State Assembly District 9					
	VOTE FOR 1					
	8 of 8 Precincts Reporting					
	HEATH FLORA	TAMI NOBRIGA	Total Votes Cast	Overvotes	Undervotes	Contest Total
CP06	1,348	440	1,788	0	216	2,004
CP07	853	224	1,077	0	118	1,195
CP08	395	97	492	0	41	533
CP09	82	18	100	0	15	115
CP10	156	47	203	0	33	236
CP30	415	144	559	0	57	616
CP31	602	119	721	1	55	777
CP32	19	6	25	0	6	31
Totals	3,870	1,095	4,965	1	541	5,507

Amador County Unified School District, Trustee Area 4									
VOTE FOR 1									
10 of 10 Precincts Reporting									
	JEREMY EDWARDS	PETER GALE	Write-in Totals	Write-in: Not Valid	Write-in: Not Assigned	Total Votes Cast	Overvotes	Undervotes	Contest Total
CP11	45	67	0	0	0	112	0	26	138
CP13	218	286	2	2	0	506	0	89	595
CP17	296	308	3	3	0	607	0	104	711
CP18	503	296	2	2	0	801	1	118	920
CP19	199	176	0	0	0	375	0	73	448
CP20	221	354	4	4	0	579	1	99	679
CP21	223	267	1	1	0	491	0	83	574
CP39	45	33	0	0	0	78	0	9	87
CP41	170	284	3	3	0	457	0	87	544
CP45	14	19	0	0	0	33	0	8	41
Totals	1,934	2,090	15	15	0	4,039	2	696	4,737

Amador County Unified School District, Trustee Area 5									
VOTE FOR 1									
12 of 12 Precincts Reporting									
	KEN FARRAR	DIANNE S. BENNETT	Write-in Totals	Write-in: Not Valid	Write-in: Not Assigned	Total Votes Cast	Overvotes	Undervotes	Contest Total
CP08	278	187	1	1	0	466	0	67	533
CP09	60	35	0	0	0	95	0	20	115
CP22	283	291	0	0	0	574	0	97	671
CP23	331	269	3	3	0	603	0	114	717
CP24	373	270	3	3	0	646	3	102	751
CP25	30	41	0	0	0	71	0	2	73
CP27	63	78	0	0	0	141	0	33	174
CP28	314	240	4	4	0	558	0	64	622
CP29	353	303	1	1	0	657	0	108	765
CP35	45	30	1	1	0	76	0	12	88
CP38	33	42	0	0	0	75	0	10	85
CP40	18	22	0	0	0	40	0	11	51
Totals	2,181	1,808	13	13	0	4,002	3	640	4,645

County Supervisor, District 2						
VOTE FOR 1						
7 of 7 Precincts Reporting						
	DAN EPPERSON	JACK MITCHELL	Total Votes Cast	Overvotes	Undervotes	Contest Total
CP06	901	945	1,846	0	158	2,004
CP07	609	506	1,115	0	80	1,195
CP26	18	17	35	0	1	36
CP30	268	313	581	0	35	616
CP31	364	347	711	1	65	777
CP32	17	14	31	0	0	31
CP34	56	67	123	0	8	131
Totals	2,233	2,209	4,442	1	347	4,790

City of Ione Councilmember										
VOTE FOR 2										
2 of 2 Precincts Reporting										
	JOSEPH "JODY" MAITA	GREG MORRIS	STACY RHOADES	Write-in Totals	Write-in: Not Valid	Write-in: Not Assigned	Total Votes Cast	Overvotes	Undervotes	Contest Total
CP06	958	480	1,010	33	33	0	2,481	2	1,525	4,008
CP07	590	247	588	17	17	0	1,442	0	948	2,390
Totals	1,548	727	1,598	50	50	0	3,923	2	2,473	6,398

City of Ione City Clerk								
VOTE FOR 1								
2 of 2 Precincts Reporting								
	JANICE TRAVERSO	Write-in Totals	Write-in: Not Valid	Write-in: Not Assigned	Total Votes Cast	Overvotes	Undervotes	Contest Total
CP06	1,550	23	23	0	1,573	3	428	2,004
CP07	945	15	15	0	960	0	235	1,195
Totals	2,495	38	38	0	2,533	3	663	3,199

City of Ione City Treasurer								
VOTE FOR 1								
2 of 2 Precincts Reporting								
	LISA VICARI	Write-in Totals	Write-in: Not Valid	Write-in: Not Assigned	Total Votes Cast	Overvotes	Undervotes	Contest Total
CP06	1,507	30	30	0	1,537	0	467	2,004
CP07	927	17	17	0	944	0	251	1,195
Totals	2,434	47	47	0	2,481	0	718	3,199

City of Plymouth Councilmember - Full Term											
VOTE FOR 3											
1 of 1 Precincts Reporting											
	HOLGER HORNISCH	PETER AMORUSO	MARIANNE J. AKERLAND	WENDY CRANFORD	Write-in Totals	Write-in: Not Valid	Write-in: Not Assigned	Total Votes Cast	Overvotes	Undervotes	Contest Total
CP22	329	328	320	352	18	18	0	1,347	0	666	2,013
Totals	329	328	320	352	18	18	0	1,347	0	666	2,013

City of Plymouth Councilmember - Short Term									
VOTE FOR 1									
1 of 1 Precincts Reporting									
	DON NUNN	DOUGLAS SIM	Write-in Totals	Write-in: Not Valid	Write-in: Not Assigned	Total Votes Cast	Overvotes	Undervotes	Contest Total
CP22	421	192	0	0	0	613	1	57	671
Totals	421	192	0	0	0	613	1	57	671

City of Plymouth City Clerk								
VOTE FOR 1								
1 of 1 Precincts Reporting								
	VICTORIA MCHENRY	Write-in Totals	Write-in: Not Valid	Write-in: Not Assigned	Total Votes Cast	Overvotes	Undervotes	Contest Total
CP22	509	5	5	0	514	0	157	671
Totals	509	5	5	0	514	0	157	671

City of Plymouth City Treasurer							
VOTE FOR 1							
1 of 1 Precincts Reporting							
	Write-in Totals	Write-in: Not Valid	Write-in: Not Assigned	Total Votes Cast	Overvotes	Undervotes	Contest Total
CP22	65	65	0	65	0	606	671
Totals	65	65	0	65	0	606	671

City of Sutter Creek Councilmember											
VOTE FOR 3											
2 of 2 Precincts Reporting											
	CLAIRE D. GUNSELMAN	DAN RIORDAN	WAYNE WOODARD	JULIA SIERK	Write-in Totals	Write-in: Not Valid	Write-in: Not Assigned	Total Votes Cast	Overvotes	Undervotes	Contest Total
CP17	324	284	371	263	16	16	0	1,258	3	872	2,133
CP18	493	505	315	457	19	19	0	1,789	0	971	2,760
Totals	817	789	686	720	35	35	0	3,047	3	1,843	4,893

	Proposition 2 - Majority Vote Required						Proposition 3 - Majority Vote Required					
	VOTE FOR 1						VOTE FOR 1					
	47 of 47 Precincts Reporting						47 of 47 Precincts Reporting					
	Yes	No	Total Votes Cast	Overvotes	Undervotes	Contest Total	Yes	No	Total Votes Cast	Overvotes	Undervotes	Contest Total
CP01	569	516	1,085	1	59	1,145	535	542	1,077	0	68	1,145
CP02	412	418	830	0	53	883	442	389	831	0	52	883
CP03	329	241	570	0	58	628	316	264	580	0	48	628
CP04	301	449	750	0	33	783	303	445	748	0	35	783
CP05	195	235	430	0	29	459	205	223	428	1	30	459
CP06	823	1,051	1,874	0	130	2,004	772	1,085	1,857	0	147	2,004
CP07	501	617	1,118	0	77	1,195	430	686	1,116	0	79	1,195
CP08	197	310	507	0	26	533	173	330	503	0	30	533
CP09	31	74	105	0	10	115	26	75	101	0	14	115
CP10	102	121	223	0	13	236	94	128	222	0	14	236
CP11	84	45	129	0	9	138	101	31	132	0	6	138
CP12	426	539	965	0	39	1,004	418	532	950	1	53	1,004
CP13	240	317	557	0	38	595	248	314	562	0	33	595
CP14	381	418	799	0	43	842	361	433	794	0	48	842
CP15	509	569	1,078	0	56	1,134	507	564	1,071	0	63	1,134
CP16	280	371	651	0	26	677	300	339	639	1	37	677
CP17	338	320	658	0	53	711	320	343	663	0	48	711
CP18	453	405	858	0	62	920	487	373	860	0	60	920
CP19	188	246	434	0	14	448	188	235	423	0	25	448
CP20	280	355	635	0	44	679	265	377	642	1	36	679
CP21	247	303	550	0	24	574	250	297	547	1	26	574
CP22	275	342	617	0	54	671	295	325	620	0	51	671
CP23	304	382	686	0	31	717	331	353	684	0	33	717
CP24	301	414	715	0	36	751	340	378	718	0	33	751
CP25	29	43	72	0	1	73	35	36	71	0	2	73
CP26	9	27	36	0	0	36	11	25	36	0	0	36
CP27	85	69	154	0	20	174	78	75	153	0	21	174
CP28	240	361	601	0	21	622	251	343	594	0	28	622
CP29	318	417	735	0	30	765	331	402	733	0	32	765
CP30	244	342	586	0	30	616	241	341	582	0	34	616

	Proposition 2 - Majority Vote Required						Proposition 3 - Majority Vote Required					
	VOTE FOR 1						VOTE FOR 1					
	47 of 47 Precincts Reporting						47 of 47 Precincts Reporting					
	Yes	No	Total Votes Cast	Overvotes	Undervotes	Contest Total	Yes	No	Total Votes Cast	Overvotes	Undervotes	Contest Total
CP31	279	457	736	1	40	777	237	481	718	0	59	777
CP32	13	16	29	0	2	31	21	8	29	0	2	31
CP33	4	6	10	0	1	11	5	5	10	0	1	11
CP34	46	81	127	0	4	131	50	76	126	0	5	131
CP35	27	56	83	0	5	88	26	59	85	0	3	88
CP36	40	73	113	0	5	118	43	69	112	0	6	118
CP37	7	17	24	0	0	24	14	10	24	0	0	24
CP38	32	50	82	0	3	85	39	40	79	0	6	85
CP39	33	53	86	0	1	87	49	36	85	0	2	87
CP40	18	31	49	0	2	51	22	27	49	0	2	51
CP41	257	253	510	0	34	544	242	267	509	0	35	544
CP42	39	54	93	0	3	96	41	52	93	0	3	96
CP43	30	22	52	0	3	55	29	22	51	0	4	55
CP44	36	43	79	0	15	94	47	37	84	0	10	94
CP45	16	24	40	0	1	41	16	21	37	0	4	41
CP46	129	188	317	0	19	336	143	180	323	0	13	336
CP47	39	25	64	0	1	65	50	14	64	0	1	65
Totals	9,736	11,766	21,502	2	1,258	22,762	9,728	11,687	21,415	5	1,342	22,762

	Proposition 4 - Majority Vote Required						Proposition 5 - Majority Vote Required					
	VOTE FOR 1						VOTE FOR 1					
	47 of 47 Precincts Reporting						47 of 47 Precincts Reporting					
	Yes	No	Total Votes Cast	Overvotes	Undervotes	Contest Total	Yes	No	Total Votes Cast	Overvotes	Undervotes	Contest Total
CP01	486	596	1,082	0	63	1,145	335	734	1,069	0	76	1,145
CP02	384	446	830	0	53	883	267	559	826	0	57	883
CP03	302	280	582	0	46	628	226	352	578	0	50	628
CP04	261	492	753	1	29	783	149	601	750	0	33	783
CP05	169	263	432	0	27	459	117	312	429	0	30	459
CP06	673	1,189	1,862	1	141	2,004	414	1,446	1,860	0	144	2,004
CP07	418	698	1,116	0	79	1,195	279	837	1,116	0	79	1,195
CP08	128	378	506	0	27	533	91	411	502	0	31	533
CP09	31	75	106	0	9	115	17	87	104	0	11	115
CP10	89	137	226	0	10	236	57	162	219	0	17	236
CP11	88	46	134	0	4	138	55	74	129	1	8	138
CP12	420	539	959	0	45	1,004	269	681	950	0	54	1,004
CP13	233	330	563	0	32	595	136	424	560	0	35	595
CP14	351	447	798	1	43	842	217	573	790	0	52	842
CP15	466	618	1,084	0	50	1,134	284	789	1,073	0	61	1,134
CP16	302	353	655	0	22	677	176	466	642	0	35	677
CP17	323	341	664	0	47	711	235	424	659	0	52	711
CP18	428	435	863	0	57	920	279	576	855	0	65	920
CP19	156	274	430	0	18	448	110	324	434	1	13	448
CP20	253	389	642	0	37	679	160	479	639	0	40	679
CP21	196	358	554	0	20	574	126	424	550	0	24	574
CP22	241	381	622	1	48	671	166	453	619	0	52	671
CP23	310	374	684	1	32	717	180	499	679	0	38	717
CP24	319	398	717	0	34	751	194	512	706	0	45	751
CP25	24	47	71	0	2	73	17	53	70	0	3	73
CP26	6	30	36	0	0	36	1	34	35	0	1	36
CP27	85	70	155	0	19	174	59	95	154	0	20	174
CP28	211	390	601	0	21	622	125	471	596	0	26	622
CP29	303	439	742	0	23	765	196	538	734	0	31	765
CP30	218	365	583	0	33	616	158	427	585	1	30	616

	Proposition 4 - Majority Vote Required						Proposition 5 - Majority Vote Required					
	VOTE FOR 1						VOTE FOR 1					
	47 of 47 Precincts Reporting						47 of 47 Precincts Reporting					
	Yes	No	Total Votes Cast	Overvotes	Undervotes	Contest Total	Yes	No	Total Votes Cast	Overvotes	Undervotes	Contest Total
CP31	243	494	737	0	40	777	116	618	734	0	43	777
CP32	19	10	29	0	2	31	10	19	29	0	2	31
CP33	1	9	10	0	1	11	3	7	10	0	1	11
CP34	37	90	127	0	4	131	20	108	128	0	3	131
CP35	20	64	84	0	4	88	10	73	83	0	5	88
CP36	31	80	111	0	7	118	22	89	111	0	7	118
CP37	11	12	23	0	1	24	5	18	23	0	1	24
CP38	40	41	81	0	4	85	26	53	79	0	6	85
CP39	37	46	83	0	4	87	26	59	85	0	2	87
CP40	18	32	50	0	1	51	7	43	50	0	1	51
CP41	243	264	507	0	37	544	140	366	506	0	38	544
CP42	41	54	95	0	1	96	24	69	93	0	3	96
CP43	26	27	53	0	2	55	21	31	52	0	3	55
CP44	41	39	80	0	14	94	24	54	78	0	16	94
CP45	13	28	41	0	0	41	5	33	38	0	3	41
CP46	133	186	319	0	17	336	79	240	319	0	17	336
CP47	42	23	65	0	0	65	30	35	65	0	0	65
Totals	8,870	12,677	21,547	5	1,210	22,762	5,663	15,732	21,395	3	1,364	22,762

	Proposition 6 - Majority Vote Required						Proposition 32 - Majority Vote Required					
	VOTE FOR 1						VOTE FOR 1					
	47 of 47 Precincts Reporting						47 of 47 Precincts Reporting					
	Yes	No	Total Votes Cast	Overvotes	Undervotes	Contest Total	Yes	No	Total Votes Cast	Overvotes	Undervotes	Contest Total
CP01	316	735	1,051	0	94	1,145	352	737	1,089	0	56	1,145
CP02	267	551	818	1	64	883	261	574	835	0	48	883
CP03	224	338	562	0	66	628	200	375	575	0	53	628
CP04	163	576	739	0	44	783	172	579	751	0	32	783
CP05	110	309	419	0	40	459	103	323	426	0	33	459
CP06	398	1,457	1,855	0	149	2,004	443	1,436	1,879	2	123	2,004
CP07	264	846	1,110	0	85	1,195	243	881	1,124	0	71	1,195
CP08	83	418	501	0	32	533	78	433	511	0	22	533
CP09	20	81	101	0	14	115	17	86	103	0	12	115
CP10	70	149	219	0	17	236	66	160	226	0	10	236
CP11	56	74	130	0	8	138	58	73	131	0	7	138
CP12	256	690	946	1	57	1,004	298	653	951	0	53	1,004
CP13	141	414	555	1	39	595	162	401	563	1	31	595
CP14	233	553	786	0	56	842	275	531	806	1	35	842
CP15	328	738	1,066	1	67	1,134	313	767	1,080	0	54	1,134
CP16	208	431	639	2	36	677	211	436	647	0	30	677
CP17	224	428	652	0	59	711	225	443	668	0	43	711
CP18	261	584	845	0	75	920	304	560	864	0	56	920
CP19	120	301	421	0	27	448	105	330	435	0	13	448
CP20	165	473	638	0	41	679	175	468	643	1	35	679
CP21	141	409	550	1	23	574	132	426	558	0	16	574
CP22	180	433	613	2	56	671	167	461	628	1	42	671
CP23	217	467	684	0	33	717	210	475	685	0	32	717
CP24	203	499	702	0	49	751	202	508	710	0	41	751
CP25	25	43	68	0	5	73	14	57	71	0	2	73
CP26	2	33	35	0	1	36	5	30	35	0	1	36
CP27	63	86	149	0	25	174	74	81	155	0	19	174
CP28	160	434	594	0	28	622	148	455	603	0	19	622
CP29	202	530	732	0	33	765	231	504	735	0	30	765
CP30	150	434	584	0	32	616	160	429	589	0	27	616

	Proposition 6 - Majority Vote Required						Proposition 32 - Majority Vote Required					
	VOTE FOR 1						VOTE FOR 1					
	47 of 47 Precincts Reporting						47 of 47 Precincts Reporting					
	Yes	No	Total Votes Cast	Overvotes	Undervotes	Contest Total	Yes	No	Total Votes Cast	Overvotes	Undervotes	Contest Total
CP31	130	588	718	1	58	777	132	605	737	0	40	777
CP32	10	19	29	0	2	31	9	20	29	0	2	31
CP33	1	9	10	0	1	11	2	8	10	0	1	11
CP34	28	96	124	0	7	131	24	103	127	0	4	131
CP35	8	74	82	1	5	88	13	71	84	0	4	88
CP36	21	90	111	0	7	118	20	93	113	0	5	118
CP37	9	15	24	0	0	24	7	17	24	0	0	24
CP38	34	47	81	0	4	85	24	56	80	0	5	85
CP39	22	58	80	0	7	87	25	60	85	0	2	87
CP40	9	39	48	0	3	51	11	39	50	0	1	51
CP41	166	335	501	0	43	544	144	372	516	0	28	544
CP42	20	71	91	1	4	96	25	69	94	0	2	96
CP43	16	30	46	0	9	55	15	36	51	0	4	55
CP44	29	49	78	0	16	94	23	58	81	0	13	94
CP45	4	31	35	0	6	41	10	27	37	1	3	41
CP46	80	236	316	0	20	336	93	229	322	0	14	336
CP47	35	27	62	1	2	65	32	32	64	1	0	65
Totals	5,872	15,328	21,200	13	1,549	22,762	6,013	15,567	21,580	8	1,174	22,762

	Proposition 33 - Majority Vote Required						Proposition 34 - Majority Vote Required					
	VOTE FOR 1						VOTE FOR 1					
	47 of 47 Precincts Reporting						47 of 47 Precincts Reporting					
	Yes	No	Total Votes Cast	Overvotes	Undervotes	Contest Total	Yes	No	Total Votes Cast	Overvotes	Undervotes	Contest Total
CP01	302	755	1,057	1	87	1,145	555	479	1,034	1	110	1,145
CP02	222	599	821	0	62	883	399	404	803	0	80	883
CP03	198	377	575	1	52	628	318	248	566	0	62	628
CP04	140	601	741	0	42	783	381	354	735	0	48	783
CP05	94	317	411	1	47	459	222	181	403	0	56	459
CP06	419	1,423	1,842	2	160	2,004	950	869	1,819	0	185	2,004
CP07	264	852	1,116	1	78	1,195	576	528	1,104	1	90	1,195
CP08	79	425	504	0	29	533	279	216	495	1	37	533
CP09	11	89	100	0	15	115	48	52	100	0	15	115
CP10	46	168	214	0	22	236	128	90	218	0	18	236
CP11	44	80	124	0	14	138	54	72	126	1	11	138
CP12	261	685	946	0	58	1,004	456	470	926	1	77	1,004
CP13	121	432	553	1	41	595	254	296	550	1	44	595
CP14	219	572	791	0	51	842	418	354	772	0	70	842
CP15	273	801	1,074	0	60	1,134	503	555	1,058	0	76	1,134
CP16	170	472	642	2	33	677	311	331	642	0	35	677
CP17	207	443	650	0	61	711	339	306	645	0	66	711
CP18	222	618	840	0	80	920	386	426	812	2	106	920
CP19	82	345	427	0	21	448	202	219	421	0	27	448
CP20	141	482	623	0	56	679	303	324	627	0	52	679
CP21	111	440	551	0	23	574	281	258	539	0	35	574
CP22	146	469	615	1	55	671	314	295	609	1	61	671
CP23	165	504	669	1	47	717	326	334	660	0	57	717
CP24	159	542	701	0	50	751	331	355	686	1	64	751
CP25	19	49	68	0	5	73	35	29	64	1	8	73
CP26	1	33	34	0	2	36	11	24	35	0	1	36
CP27	63	91	154	0	20	174	70	76	146	0	28	174
CP28	120	470	590	1	31	622	282	304	586	1	35	622
CP29	189	536	725	0	40	765	340	369	709	2	54	765
CP30	148	430	578	1	37	616	304	276	580	0	36	616

	Proposition 33 - Majority Vote Required						Proposition 34 - Majority Vote Required					
	VOTE FOR 1						VOTE FOR 1					
	47 of 47 Precincts Reporting						47 of 47 Precincts Reporting					
	Yes	No	Total Votes Cast	Overvotes	Undervotes	Contest Total	Yes	No	Total Votes Cast	Overvotes	Undervotes	Contest Total
CP31	128	596	724	3	50	777	341	378	719	2	56	777
CP32	11	17	28	0	3	31	11	17	28	0	3	31
CP33	1	9	10	0	1	11	6	4	10	0	1	11
CP34	23	105	128	0	3	131	67	59	126	0	5	131
CP35	9	76	85	0	3	88	43	39	82	0	6	88
CP36	16	96	112	0	6	118	49	61	110	0	8	118
CP37	9	15	24	0	0	24	8	15	23	0	1	24
CP38	22	56	78	0	7	85	35	41	76	0	9	85
CP39	21	63	84	0	3	87	35	45	80	0	7	87
CP40	6	40	46	0	5	51	26	21	47	1	3	51
CP41	139	366	505	0	39	544	273	214	487	0	57	544
CP42	21	71	92	0	4	96	42	47	89	0	7	96
CP43	17	33	50	0	5	55	26	24	50	0	5	55
CP44	21	56	77	0	17	94	33	43	76	0	18	94
CP45	9	27	36	0	5	41	17	18	35	0	6	41
CP46	81	236	317	0	19	336	149	158	307	1	28	336
CP47	15	49	64	0	1	65	24	38	62	0	3	65
Totals	5,185	16,011	21,196	16	1,550	22,762	10,561	10,316	20,877	18	1,867	22,762

	Proposition 35 - Majority Vote Required						Proposition 36 - Majority Vote Required					
	VOTE FOR 1						VOTE FOR 1					
	47 of 47 Precincts Reporting						47 of 47 Precincts Reporting					
	Yes	No	Total Votes Cast	Overvotes	Undervotes	Contest Total	Yes	No	Total Votes Cast	Overvotes	Undervotes	Contest Total
CP01	733	337	1,070	2	73	1,145	856	229	1,085	1	59	1,145
CP02	530	291	821	0	62	883	637	202	839	0	44	883
CP03	426	158	584	0	44	628	438	144	582	0	46	628
CP04	418	322	740	2	41	783	619	130	749	1	33	783
CP05	263	162	425	0	34	459	337	87	424	1	34	459
CP06	1,087	762	1,849	0	155	2,004	1,536	343	1,879	0	125	2,004
CP07	687	443	1,130	0	65	1,195	923	202	1,125	1	69	1,195
CP08	272	228	500	1	32	533	428	83	511	0	22	533
CP09	47	59	106	0	9	115	93	10	103	0	12	115
CP10	138	82	220	0	16	236	168	55	223	0	13	236
CP11	91	39	130	1	7	138	78	53	131	0	7	138
CP12	598	358	956	0	48	1,004	731	224	955	3	46	1,004
CP13	321	235	556	1	38	595	450	116	566	1	28	595
CP14	527	271	798	0	44	842	595	193	788	0	54	842
CP15	672	406	1,078	2	54	1,134	860	221	1,081	0	53	1,134
CP16	403	249	652	0	25	677	487	162	649	0	28	677
CP17	436	227	663	2	46	711	491	170	661	0	50	711
CP18	558	285	843	2	75	920	628	233	861	0	59	920
CP19	234	195	429	0	19	448	312	114	426	0	22	448
CP20	373	267	640	0	39	679	493	148	641	0	38	679
CP21	343	210	553	1	20	574	448	102	550	1	23	574
CP22	377	247	624	0	47	671	514	107	621	0	50	671
CP23	399	281	680	0	37	717	502	172	674	0	43	717
CP24	435	273	708	1	42	751	539	178	717	0	34	751
CP25	43	26	69	0	4	73	51	20	71	0	2	73
CP26	16	19	35	0	1	36	32	4	36	0	0	36
CP27	111	49	160	0	14	174	101	52	153	0	21	174
CP28	320	274	594	0	28	622	477	122	599	0	23	622
CP29	449	274	723	0	42	765	553	180	733	2	30	765
CP30	340	245	585	2	29	616	471	123	594	0	22	616

	Proposition 35 - Majority Vote Required						Proposition 36 - Majority Vote Required					
	VOTE FOR 1						VOTE FOR 1					
	47 of 47 Precincts Reporting						47 of 47 Precincts Reporting					
	Yes	No	Total Votes Cast	Overvotes	Undervotes	Contest Total	Yes	No	Total Votes Cast	Overvotes	Undervotes	Contest Total
CP31	376	359	735	2	40	777	607	132	739	0	38	777
CP32	20	9	29	0	2	31	19	9	28	0	3	31
CP33	4	6	10	0	1	11	9	1	10	0	1	11
CP34	63	65	128	0	3	131	103	24	127	0	4	131
CP35	47	36	83	0	5	88	67	16	83	0	5	88
CP36	53	60	113	0	5	118	93	20	113	0	5	118
CP37	9	15	24	0	0	24	16	8	24	0	0	24
CP38	47	33	80	0	5	85	65	13	78	1	6	85
CP39	55	31	86	0	1	87	69	15	84	0	3	87
CP40	24	23	47	0	4	51	44	5	49	0	2	51
CP41	380	131	511	0	33	544	404	110	514	1	29	544
CP42	55	36	91	0	5	96	76	17	93	0	3	96
CP43	32	19	51	0	4	55	38	12	50	0	5	55
CP44	48	34	82	0	12	94	60	21	81	0	13	94
CP45	22	15	37	0	4	41	30	8	38	0	3	41
CP46	210	110	320	1	15	336	250	70	320	0	16	336
CP47	42	23	65	0	0	65	38	26	64	0	1	65
Totals	13,134	8,279	21,413	20	1,329	22,762	16,836	4,686	21,522	13	1,227	22,762

	Measure Q - Unincorporated Area - 2/3 Vote Required						Measure L - City of Ione - Majority Vote Required					
	VOTE FOR 1						VOTE FOR 1					
	38 of 38 Precincts Reporting						2 of 2 Precincts Reporting					
	Yes	No	Total Votes Cast	Overvotes	Undervotes	Contest Total	Yes	No	Total Votes Cast	Overvotes	Undervotes	Contest Total
CP04	308	441	749	1	33	783						
CP05	183	240	423	0	36	459						
CP06							714	1,008	1,722	0	282	2,004
CP07							435	594	1,029	0	166	1,195
CP08	197	306	503	0	30	533						
CP09	39	64	103	0	12	115						
CP10	94	119	213	0	23	236						
CP12	387	566	953	1	50	1,004						
CP13	224	340	564	1	30	595						
CP14	329	460	789	0	53	842						
CP15	473	606	1,079	0	55	1,134						
CP16	250	395	645	3	29	677						
CP19	193	233	426	1	21	448						
CP20	250	388	638	0	41	679						
CP21	225	321	546	0	28	574						
CP23	379	308	687	0	30	717						
CP24	384	332	716	0	35	751						
CP25	38	32	70	0	3	73						
CP26	19	17	36	0	0	36						
CP27	84	65	149	1	24	174						
CP28	257	342	599	0	23	622						
CP29	319	410	729	0	36	765						
CP30	198	391	589	0	27	616						
CP31	242	487	729	0	48	777						
CP32	12	16	28	0	3	31						
CP33	2	7	9	0	2	11						
CP34	48	76	124	0	7	131						
CP35	21	61	82	0	6	88						
CP36	28	83	111	0	7	118						
CP37	9	15	24	0	0	24						

	Measure Q - Unincorporated Area - 2/3 Vote Required						Measure L - City of Ione - Majority Vote Required					
	VOTE FOR 1						VOTE FOR 1					
	38 of 38 Precincts Reporting						2 of 2 Precincts Reporting					
	Yes	No	Total Votes Cast	Overvotes	Undervotes	Contest Total	Yes	No	Total Votes Cast	Overvotes	Undervotes	Contest Total
CP38	41	38	79	1	5	85						
CP39	43	40	83	0	4	87						
CP40	20	28	48	0	3	51						
CP41	238	278	516	0	28	544						
CP42	33	58	91	0	5	96						
CP43	31	21	52	0	3	55						
CP44	38	44	82	0	12	94						
CP45	13	23	36	0	5	41						
CP46	166	153	319	0	17	336						
CP47	37	27	64	0	1	65						
Totals	5,852	7,831	13,683	9	775	14,467	1,149	1,602	2,751	0	448	3,199

	Measure M - City of Plymouth - Majority Vote Required						Measure O - City of Plymouth - Majority Vote Required					
	VOTE FOR 1						VOTE FOR 1					
	1 of 1 Precincts Reporting						1 of 1 Precincts Reporting					
	Yes	No	Total Votes Cast	Overvotes	Undervotes	Contest Total	Yes	No	Total Votes Cast	Overvotes	Undervotes	Contest Total
CP22	387	213	600	0	71	671	387	213	600	0	71	671
Totals	387	213	600	0	71	671	387	213	600	0	71	671

Measure P - City of Sutter Creek - Majority Vote						
VOTE FOR 1						
2 of 2 Precincts Reporting						
	Yes	No	Total Votes Cast	Overvotes	Undervotes	Contest Total
CP17	432	240	672	0	39	711
CP18	609	266	875	1	44	920
Totals	1,041	506	1,547	1	83	1,631

1% Manual Tally Report – November 5, 2024 – Presidential General Election

Pursuant to Elections Code 15360, Amador County Elections Department conducted a 1% manual tally of precinct results for the **November 5, 2024 Presidential General Election**. Notice of the drawing of batches was given by press release and posted in the office and on our website one week prior to the date of the random selection.

The random selection of batches was conducted in our office on **Thursday, November 7, 2024 at 8:30 am**. Slips of paper containing batch numbers were drawn from a container to select the batches to be fully tallied (2). One containing Vote by Mail ballots and one containing in person voting ballots.

Tabulation Batch	Outcome for fully tallied
A0037 VBM Ballots	Did not balance on first tally, unclear mark, Proposition 2 only.
EV County Admin Center	Balanced on first tally.

VOTE CENTERS

29 days before the Election EC §4005(a)(4)(A)	10 days before the Election EC §4005(a)(4)(A)	3 days before the Election EC §4005(a)(3)(A)
Starting October 7, 2024: Regular Hours: 8:30 am to 4:30 pm Monday – Friday Amador County Elections Office 810 Court Street Jackson, CA 95642	Starting October 26, 2024: 10:00 am to 6:00 pm - Everyday 7:00 am to 8:00 pm on Election Day County Administration Center 810 Court Street Jackson, CA 95642 City of Lone Fire Station No.2 600 Preston Avenue Lone, CA 95640	Starting November 2, 2024: 10:00 am to 6:00 pm - Everyday 7:00 am to 8:00 pm on Election Day Pioneer Community Veterans Hall 25100 Buckhorn Ridge Road Pioneer, CA 95666

24 HOUR OFFICIAL BALLOT DROP BOX

28 days before the Election EC §4005(a)(1)(B)
Starting October 8, 2024: Accessible 24 hours Daily Closes at 8:00 pm on Election Day Amador County Administrative Center 810 Court Street Jackson, CA 95642 Outside in rear parking lot



OFFICIAL BALLOT DROP BOXES

28 days before the Election EC §4005(a)(10)(I)(vi)(IV) EC §4005(a)(10)(I)(vi)(VII)	
Starting October 8, 2024	
Lone Plaza Market (Inside store) 313 Preston Ave. Lone, CA 95640 7:00 am to 8:00 pm Daily Closes at 8:00 pm on Election Day	Pine Grove Market (Inside store) 19394 State Hwy 88 Pine Grove, CA 95665 24 hours Daily Closes at 8:00 pm on Election Day
Pokerville Market (Inside store) 18170 State Hwy 49 Plymouth, CA 95669 8:00 am to 8:00 pm Monday – Saturday 9:00 am to 7:00 pm Sunday Closes at 7:00 pm on Election Day	Young's Payless Market IGA (Inside store) 26560 State Hwy 88 Pioneer, CA 95666 7:00 am to 9:00 pm Daily Closes at 7:00 pm on Election Day

Reminder to track your ballot at wheresmyballot.sos.ca.gov



Regular/Vote-by-Mail/Voting Pct Xref (Summary - Regular Pct Order)
General Election - 11/05/2024

Regular Precinct	VBM Pct	Voting Precinct	MB?	Bal Type	Regular Precinct	VBM Pct	Voting Precinct	MB?	Bal Type
1011 Pct 1011	CP05A	CP05 - CP05	Yes	1	2205 Pct 2205	CP06A	CP06 - CP06	Yes	5
1012 Pct 1012	CP04A	CP04 - CP04	Yes	1	2206 Pct 2206	CP06A	CP06 - CP06	Yes	5
1013 Pct 1013	CP04A	CP04 - CP04	Yes	1	2207 Pct 2207	CP06A	CP06 - CP06	Yes	5
1014 Pct 1014	CP05A	CP05 - CP05	Yes	1	2208 Pct 2208	CP06A	CP06 - CP06	Yes	5
1015 Pct 1015	CP05A	CP05 - CP05	Yes	1	3001 Pct 3001	CP42A	CP42 - CP42	Yes	1
1016 Pct 1016	CP10A	CP10 - CP10	Yes	2	3002 Pct 3002	CP12A	CP12 - CP12	Yes	1
1017 Pct 1017	CP36A	CP36 - CP36	Yes	1	3003 Pct 3003	CP12A	CP12 - CP12	Yes	1
1018 Pct 1018	CP37A	CP37 - CP37	Yes	1	3004 Pct 3004	CP16A	CP16 - CP16	Yes	1
1019 Pct 1019	CP33A	CP33 - CP33	Yes	1	3005 Pct 3005	CP15A	CP15 - CP15	Yes	1
1301 Pct 1301	CP03A	CP03 - CP03	Yes	1	3006 Pct 3006	CP15A	CP15 - CP15	Yes	1
1302 Pct 1302	CP01A	CP01 - CP01	Yes	1	3007 Pct 3007	CP14A	CP14 - CP14	Yes	1
1303 Pct 1303	CP02A	CP02 - CP02	Yes	1	3008 Pct 3008	CP43A	CP43 - CP43	Yes	1
1304 Pct 1304	CP01A	CP01 - CP01	Yes	1	3009 Pct 3009	CP16A	CP16 - CP16	Yes	1
1305 Pct 1305	CP01A	CP01 - CP01	Yes	1	3010 Pct 3010	CP44A	CP44 - CP44	Yes	1
1306 Pct 1306	CP02A	CP02 - CP02	Yes	1	3011 Pct 3011	CP16A	CP16 - CP16	Yes	1
1307 Pct 1307	CP02A	CP02 - CP02	Yes	1	3012 Pct 3012	CP47A	CP47 - CP47	Yes	1
1308 Pct 1308	CP01A	CP01 - CP01	Yes	1	3013 Pct 3013	CP12A	CP12 - CP12	Yes	1
1309 Pct 1309	CP01A	CP01 - CP01	Yes	1	3014 Pct 3014	CP12A	CP12 - CP12	Yes	1
1310 Pct 1310	CP03A	CP03 - CP03	Yes	1	3020 Pct 3020	CP16A	CP16 - CP16	Yes	1
1311 Pct 1311	CP03A	CP03 - CP03	Yes	1	3021 Pct 3021	CP46A	CP46 - CP46	Yes	1
1312 Pct 1312	CP02A	CP02 - CP02	Yes	1	4011 Pct 4011	CP19A	CP19 - CP19	Yes	6
1313 Pct 1313	CP02A	CP02 - CP02	Yes	1	4012 Pct 4012	CP45A	CP45 - CP45	Yes	6
1314 Pct 1314	CP02A	CP02 - CP02	Yes	1	4013 Pct 4013	CP19A	CP19 - CP19	Yes	6
1315 Pct 1315	CP02A	CP02 - CP02	Yes	1	4014 Pct 4014	CP20A	CP20 - CP20	Yes	6
2011 Pct 2011	CP31A	CP31 - CP31	Yes	3	4015 Pct 4015	CP13A	CP13 - CP13	Yes	6
2012 Pct 2012	CP32A	CP32 - CP32	Yes	3	4016 Pct 4016	CP41A	CP41 - CP41	Yes	6
2013 Pct 2013	CP26A	CP26 - CP26	Yes	4	4017 Pct 4017	CP13A	CP13 - CP13	Yes	6
2014 Pct 2014	CP34A	CP34 - CP34	Yes	4	4018 Pct 4018	CP13A	CP13 - CP13	Yes	6
2015 Pct 2015	CP26A	CP26 - CP26	Yes	4	4019 Pct 4019	CP21A	CP21 - CP21	Yes	6
2017 Pct 2017	CP26A	CP26 - CP26	Yes	4	4020 Pct 4020	CP19A	CP19 - CP19	Yes	6
2018 Pct 2018	CP30A	CP30 - CP30	Yes	3	4021 Pct 4021	CP19A	CP19 - CP19	Yes	6
2019 Pct 2019	CP26A	CP26 - CP26	Yes	4	4022 Pct 4022	CP19A	CP19 - CP19	Yes	6
2021 Pct 2021	CP26A	CP26 - CP26	Yes	4	4023 Pct 4023	CP19A	CP19 - CP19	Yes	6
2022 Pct 2022	CP30A	CP30 - CP30	Yes	3	4024 Pct 4024	CP19A	CP19 - CP19	Yes	6
2023 Pct 2023	CP32A	CP32 - CP32	Yes	3	4025 Pct 4025	CP19A	CP19 - CP19	Yes	6
2024 Pct 2024	CP31A	CP31 - CP31	Yes	3	4026 Pct 4026	CP19A	CP19 - CP19	Yes	6
2201 Pct 2201	CP06A	CP06 - CP06	Yes	5	4027 Pct 4027	CP19A	CP19 - CP19	Yes	6
2202 Pct 2202	CP07A	CP07 - CP07	Yes	5	4028 Pct 4028	CP19A	CP19 - CP19	Yes	6
2203 Pct 2203	CP06A	CP06 - CP06	Yes	5	4029 Pct 4029	CP39A	CP39 - CP39	Yes	6
2204 Pct 2204	CP07A	CP07 - CP07	Yes	5	4129 Pct 4129	CP11A	CP11 - CP11	Yes	6

Regular Precinct	VBM Pct	Voting Precinct	MB?	Bal Type	Regular Precinct	VBM Pct	Voting Precinct	MB?	Bal Type
4501 Pct 4501	CP18A	CP18 - CP18	Yes	7					
4502 Pct 4502	CP18A	CP18 - CP18	Yes	7					
4503 Pct 4503	CP17A	CP17 - CP17	Yes	7					
4504 Pct 4504	CP18A	CP18 - CP18	Yes	7					
4505 Pct 4505	CP17A	CP17 - CP17	Yes	7					
4506 Pct 4506	CP18A	CP18 - CP18	Yes	7					
4507 Pct 4507	CP18A	CP18 - CP18	Yes	7					
4508 Pct 4508	CP17A	CP17 - CP17	Yes	7					
4509 Pct 4509	CP17A	CP17 - CP17	Yes	7					
4510 Pct 4510	CP18A	CP18 - CP18	Yes	7					
4511 Pct 4511	CP18A	CP18 - CP18	Yes	7					
5010 Pct 5010	CP08A	CP08 - CP08	Yes	8					
5011 Pct 5011	CP25A	CP25 - CP25	Yes	9					
5012 Pct 5012	CP24A	CP24 - CP24	Yes	9					
5013 Pct 5013	CP27A	CP27 - CP27	Yes	9					
5014 Pct 5014	CP28A	CP28 - CP28	Yes	9					
5015 Pct 5015	CP29A	CP29 - CP29	Yes	9					
5016 Pct 5016	CP28A	CP28 - CP28	Yes	9					
5017 Pct 5017	CP38A	CP38 - CP38	Yes	9					
5018 Pct 5018	CP38A	CP38 - CP38	Yes	9					
5019 Pct 5019	CP23A	CP23 - CP23	Yes	9					
5020 Pct 5020	CP23A	CP23 - CP23	Yes	9					
5021 Pct 5021	CP23A	CP23 - CP23	Yes	9					
5023 Pct 5023	CP24A	CP24 - CP24	Yes	9					
5025 Pct 5025	CP24A	CP24 - CP24	Yes	9					
5027 Pct 5027	CP29A	CP29 - CP29	Yes	9					
5028 Pct 5028	CP40A	CP40 - CP40	Yes	9					
5029 Pct 5029	CP29A	CP29 - CP29	Yes	9					
5030 Pct 5030	CP28A	CP28 - CP28	Yes	9					
5031 Pct 5031	CP27A	CP27 - CP27	Yes	9					
5032 Pct 5032	CP38A	CP38 - CP38	Yes	9					
5033 Pct 5033	CP29A	CP29 - CP29	Yes	9					
5034 Pct 5034	CP09A	CP09 - CP09	Yes	8					
5035 Pct 5035	CP35A	CP35 - CP35	Yes	9					
5401 Pct 5401	CP22A	CP22 - CP22	Yes	10					
5402 Pct 5402	CP22A	CP22 - CP22	Yes	10					
5403 Pct 5403	CP22A	CP22 - CP22	Yes	10					
5404 Pct 5404	CP22A	CP22 - CP22	Yes	10					
5405 Pct 5405	CP22A	CP22 - CP22	Yes	10					
5406 Pct 5406	CP22A	CP22 - CP22	Yes	10					

Regular Precinct	VBM Pct	Voting Precinct	MB?	Bal Type	Regular Precinct	VBM Pct	Voting Precinct	MB?	Bal Type
------------------	---------	-----------------	-----	----------	------------------	---------	-----------------	-----	----------

Total Regular Pcts: **120**

Whole: **120**

Portioned: **0**

Voting Pcts: **47**

VBM Pcts: **47**

Ballot Types: **10**

Write-in Names Report
 Presidential General Election
 November 5, 2024

Amador County, California

Heading	Candidate Name	
President and Vice President	Total Write-In Votes :	125
	Not Valid	124
	Peter Sonski/Lauren Onak	1
	Not Assigned	0
Amador County Unified School District, Trustee Area 4	Total Write-In Votes :	15
	Not Valid	15
	Not Assigned	0
Amador County Unified School District, Trustee Area 5	Total Write-In Votes :	13
	Not Valid	13
	Not Assigned	0
City of Ione Councilmember	Total Write-In Votes :	50
	Not Valid	50
	Not Assigned	0
City of Ione City Clerk	Total Write-In Votes :	38
	Not Valid	38
	Not Assigned	0
City of Ione City Treasurer	Total Write-In Votes :	47
	Not Valid	47
	Not Assigned	0
City of Plymouth Councilmember - Full Term	Total Write-In Votes :	18
	Not Valid	18
	Not Assigned	0
City of Plymouth Councilmember - Short Term	Total Write-In Votes :	0
	Not Valid	0
	Not Assigned	0
City of Plymouth City Clerk	Total Write-In Votes :	5
	Not Valid	5
	Not Assigned	0
City of Plymouth City Treasurer	Total Write-In Votes :	65
	Not Valid	65
	Not Assigned	0
City of Sutter Creek Councilmember	Total Write-In Votes :	35
	Not Valid	35
	Not Assigned	0