

Goose Attack Report

Users: 16

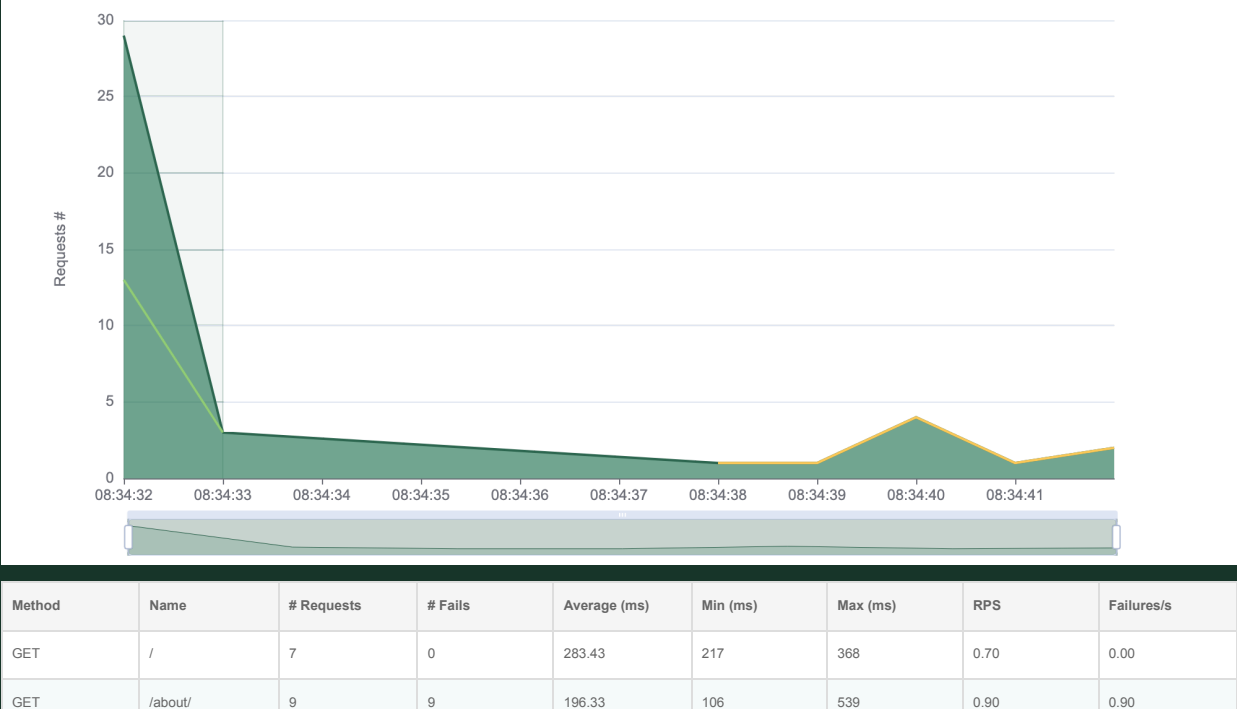
Target Host: http://example.com/

goose v0.18.0

Plan overview

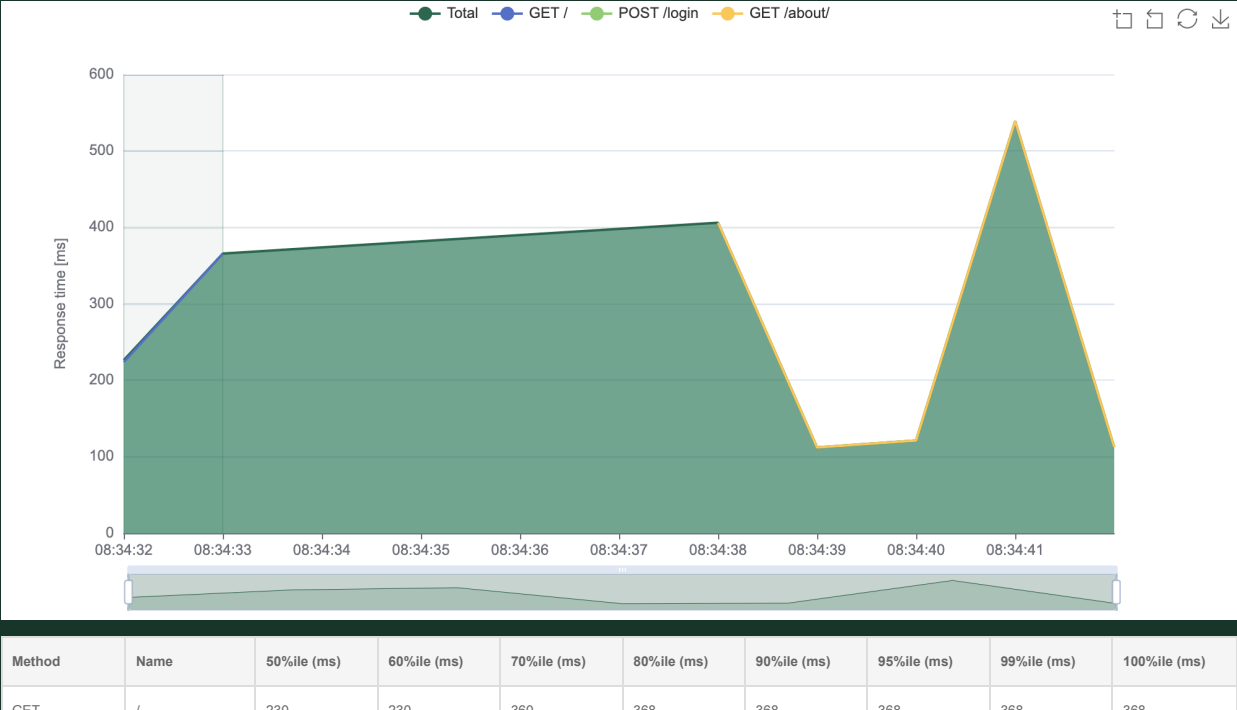
Action	Started	Stopped	Elapsed	Users
Increasing	25-08-07 08:34:32	25-08-07 08:34:33	00:00:01	0 → 16
Maintaining	25-08-07 08:34:33	25-08-07 08:34:43	00:00:10	16
Decreasing	25-08-07 08:34:43	25-08-07 08:34:44	00:00:01	0 ← 16

Request Metrics



Method	Name	# Requests	# Fails	Average (ms)	Min (ms)	Max (ms)	RPS	Failures/s
GET	/	7	0	283.43	217	368	0.70	0.00
GET	/about/	9	9	196.33	106	539	0.90	0.90
POST	/login	3	3	225.67	222	229	0.30	0.30
	Aggregated	19	12	233.05	106	539	1.90	1.20

Response Time Metrics

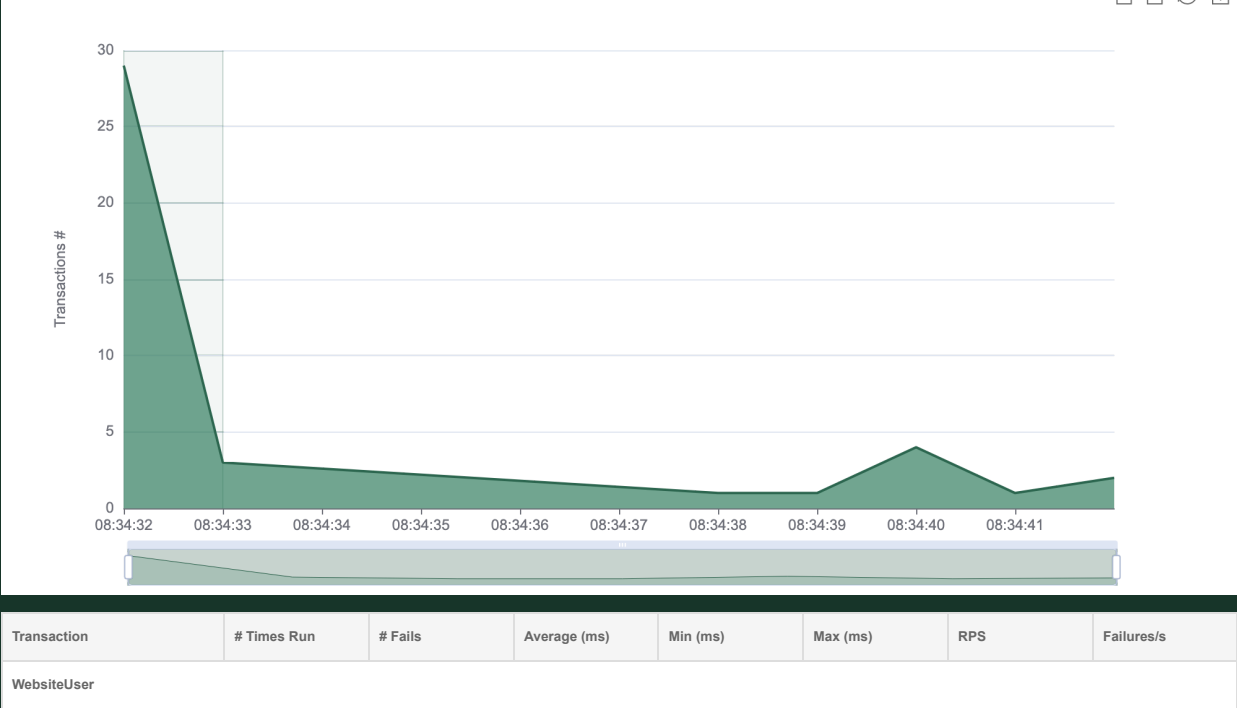


Method	Name	50%ile (ms)	60%ile (ms)	70%ile (ms)	80%ile (ms)	90%ile (ms)	95%ile (ms)	99%ile (ms)	100%ile (ms)
GET	/	230	230	360	368	368	368	368	368
GET	/about/	120	120	120	140	410	500	500	500
POST	/login	229	229	229	229	229	229	229	229
	Aggregated	220	220	230	360	370	410	500	500

Status Code Metrics


Method	Name	Status Codes
GET	/	7 [200]
GET	/about/	9 [404]
POST	/login	3 [403]
	Aggregated	3 [403], 7 [200], 9 [404]

Transaction Metrics



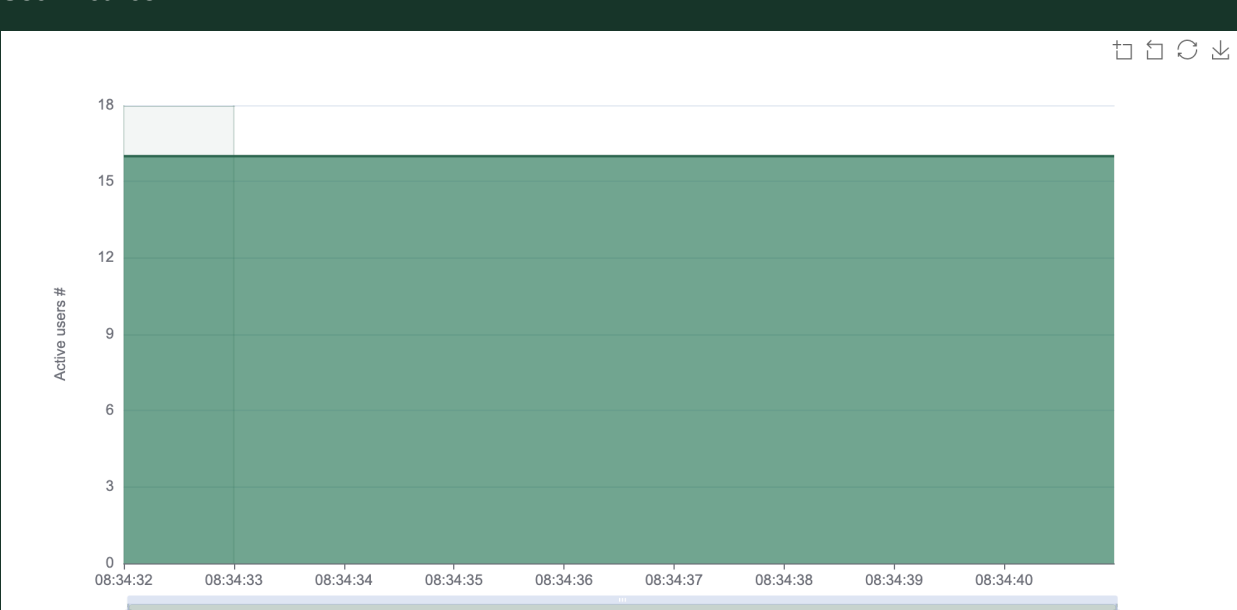
Transaction	# Times Run	# Fails	Average (ms)	Min (ms)	Max (ms)	RPS	Failures/s
WebsiteUser							
0.0	3	0	225.67	222	229	0.30	0.00
0.1	7	0	283.43	217	368	0.70	0.00
0.2	9	0	196.33	106	539	0.90	0.00
Aggregated	19	0	233.05	106	539	1.90	0.00

Scenario Metrics

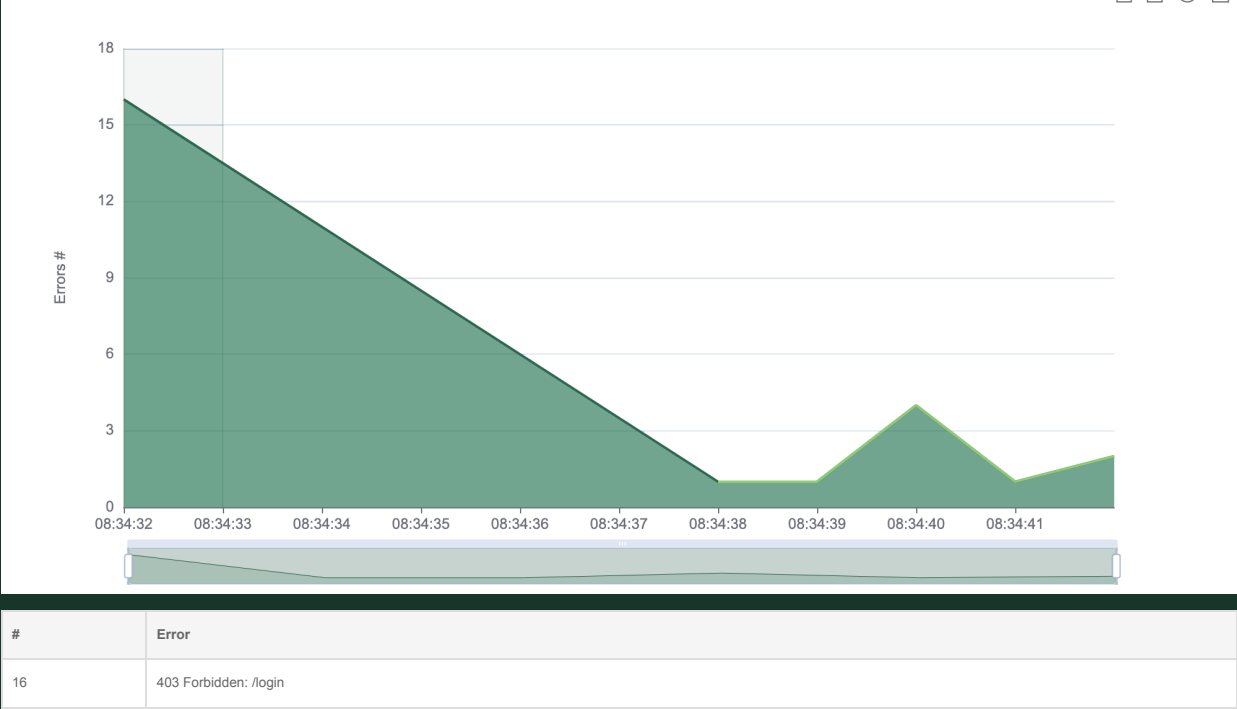


Scenario	# Users	# Times Run	Average (ms)	Min (ms)	Max (ms)	Scenarios/s	Iterations
WebsiteUser	0	0	0.00	0	0	0.00	NaN
Aggregated	0	0	NaN	0	0	0.00	NaN

User Metrics



Errors



#	Error
16	403 Forbidden: /login
9	404 Not Found: /about/