



# **Liberia Ebola Daily Sitrep no. 208 for 9<sup>th</sup> December 2014**

Ministry of Health

# Ebola Case and Death Summary by County

County	DAILY EMAIL REPORT			Laboratory <sup>2</sup> Confirmed Cases (Alive and Dead)
	New <sup>1</sup> suspected and probable cases (Alive and Dead)			
	Total	Suspect	Probable	
Bomi	0	0	0	0
Bong ↑	6	6	0	1
Gbarpolu	0	0	0	0
Grand Bassa	2	2	0	1
Grand Cape Mount	2	2	0	1
Grand Gedeh	0	0	0	0
Grand Kru	0	0	0	0
Lofa	0	0	0	0
Margibi	0	0	0	0
Maryland	2	2	0	0
Montserrado ↑	14	11	3	1
Nimba	1	1	0	0
River Gee	0	0	0	0
River Cess	0	0	0	0
Sinoe ↑	3	0	3	0
NATIONAL	30	24	6	4

VHF DATABASE Cumulative <sup>3</sup> cases 23 May-December 9 <sup>th</sup> 2014				Cumulati ve deaths <sup>2</sup>
Total	Suspect	Probable	Confirmed	
293	82	74	137	158
557	390	32	135	125
39	26	3	10	10
158	45	70	43	70
165	47	50	68	87
10	8	0	2	5
36	14	18	4	27
645	171	148	326	384
1255	409	463	383	557
23	17	2	4	19
4196	1726	794	1676	1747
320	78	128	114	53
19	7	4	8	8
41	9	12	20	26
40	21	3	16	14
7797	3050	1801	2946	3290

<sup>1</sup> From daily email county reports of aggregated data for that day

<sup>2</sup>Laboratory confirmed cases of suspects and probable cases identified during the preceding days

<sup>3</sup>From individual-level data from the Case Investigation form; cases may be reclassified according to surveillance case definitions

↑ Increase in daily reported cases by county

# New Ebola Cases and Deaths Summarised by County

	Alive <sup>1</sup>			Alive <sup>2</sup>	Deaths <sup>1</sup>			Deaths	
County	Suspected & probable			Confirmed	Suspected & probable			Confirmed <sup>2</sup> deaths in community	Deaths in confirmed patients <sup>3</sup>
	Total	Susp.	Prob.		Total	Susp.	Prob.		
Bomi	0	0	0	0	0	0	0	0	0
Bong	6	6	0	1	0	0	0	0	0
Gbarpolu	0	0	0	0	0	0	0	0	0
Grand Bassa	2	2	0	1	0	0	0	0	0
Grand Cape Mount	0	0	0	0	2	2	0	1	1
Grand Gedeh	0	0	0	0	0	0	0	0	0
Grand Kru	0	0	0	0	0	0	0	0	0
Lofa	0	0	0	0	0	0	0	0	0
Margibi	0	0	0	0	0	0	0	0	0
Maryland	0	0	0	0	2	2	0	0	0
Montserrado	8	5	3	0	6	6	0	1	1
Nimba	1	1	0	0	0	0	0	0	0
River Gee	0	0	0	0	0	0	0	0	0
River Cess	0	0	0	0	0	0	0	0	0
Sinoe	3	0	3	0	0	0	0	0	0
NATIONAL	20	14	6	2	10	10	0	2	2

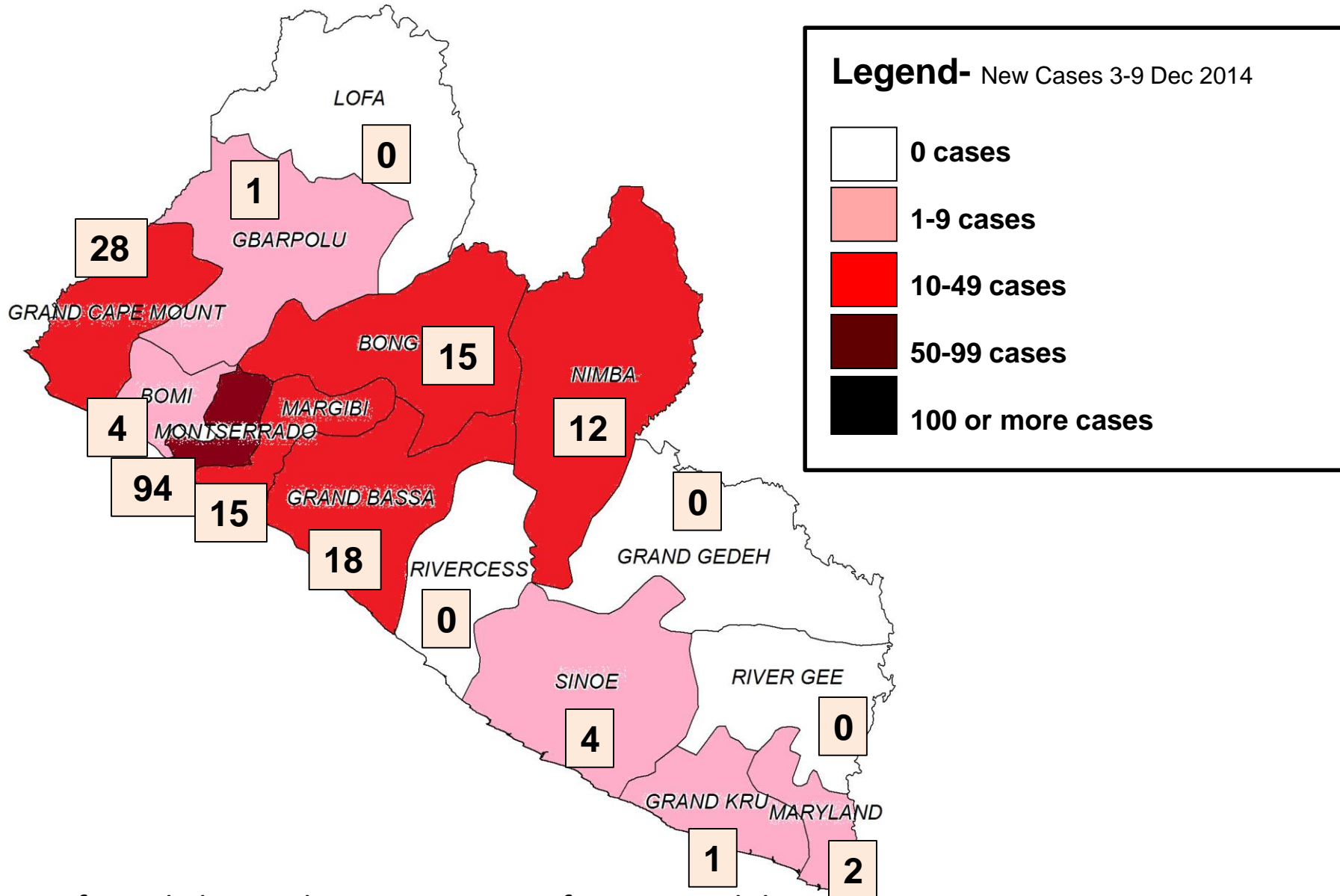
<sup>1</sup> From daily email county reports of aggregated data for that day

<sup>2</sup> Based on laboratory tests of suspects and probable cases identified during the preceding days

<sup>3</sup> Refers to cases confirmed while alive that later died in ETU, or elsewhere

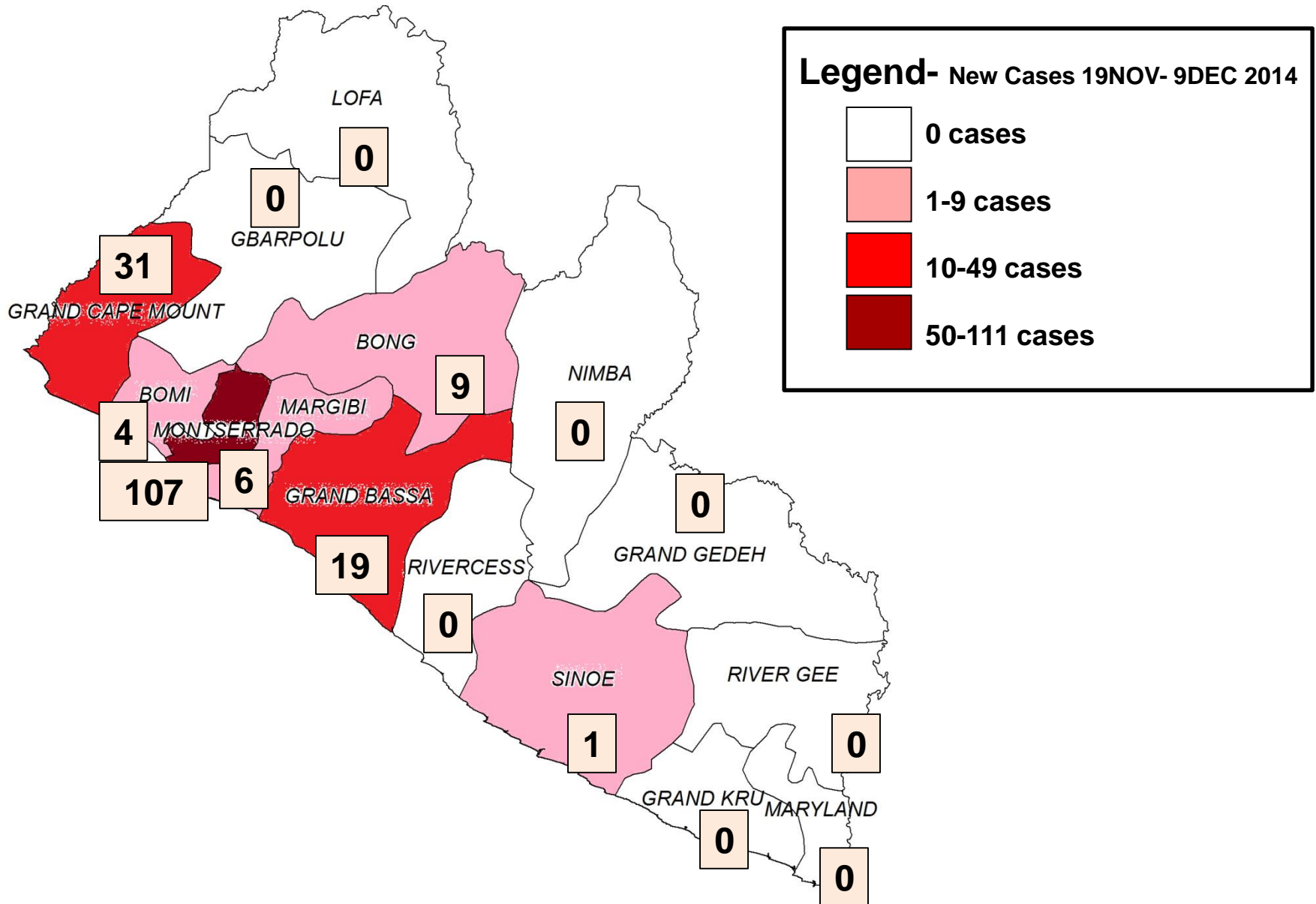
■ County did not report

# New<sup>1</sup> suspected and probable cases by County over the past 7 days



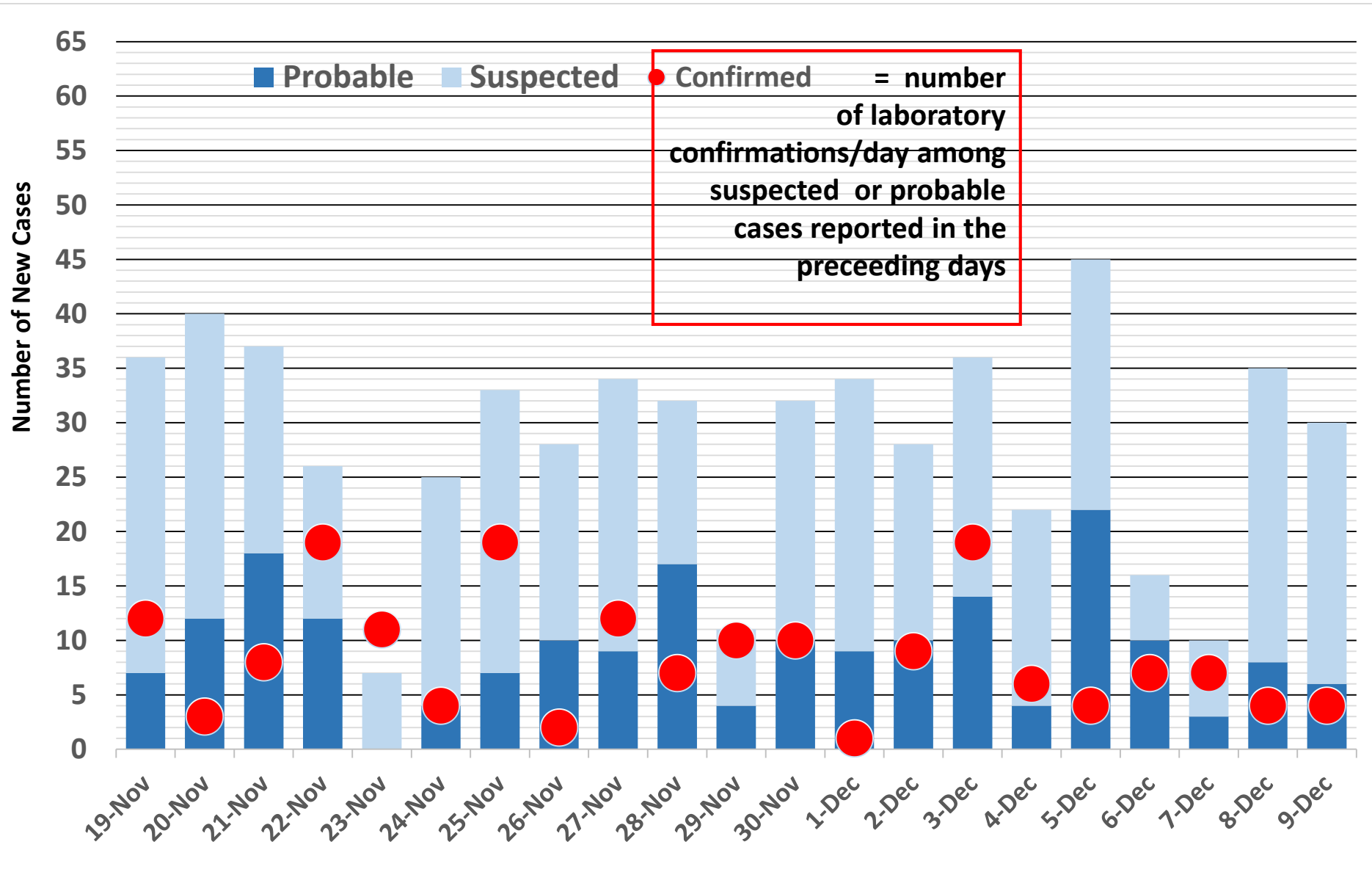
<sup>1</sup> Data from daily email county reports of aggregated data

# <sup>1</sup>Laboratory confirmed cases (Alive and Dead) by County over the past 21 days



<sup>1</sup> Data from daily confirmed cases reports of aggregated data by County

# New<sup>1</sup> Cases Reported by Date, Past 21 Days



<sup>1</sup> Data from daily email county reports of aggregated data

# Healthcare Worker (HCW) Cases and Deaths

County	New <sup>1</sup> suspected and probable cases (Alive and Dead)		
	Total	Susp	Prob
Bomi	0	0	0
Bong	0	0	0
Gbarpolu	0	0	0
Grand Bassa	0	0	0
Grand Cape Mount	0	0	0
Grand Gedeh	0	0	0
Grand Kru	0	0	0
Lofa	0	0	0
Margibi	0	0	0
Maryland	0	0	0
Montserrado	1	0	1
Nimba	0	0	0
River Gee	0	0	0
River Cess	0	0	0
Sinoe	0	0	0
NATIONAL	1	0	1

Laboratory <sup>2</sup> Confirmed cases		
Total	Alive	Dead
0	0	0
0	0	0
0	0	0
0	0	0
0	0	0
0	0	0
0	0	0
0	0	0
0	0	0
0	0	0
0	0	0
0	0	0
0	0	0
0	0	0
0	0	0
0	0	0

Cumulative <sup>3</sup> Confirmed HCW Cases	
Cases	Dead
18	14
41	16
0	0
8	4
10	4
0	0
0	0
22	16
71	38
1	0
179	83
12	2
3	0
0	0
1	0
366	177

<sup>1</sup> Data from daily email county reports

<sup>2</sup> Based on laboratory tests of suspects and probable cases identified during the preceding days

<sup>3</sup> **Aggregated** data of confirmed HCW cases

# Admissions, Currently in Treatment, and Discharges

	CCC/Holding Centers			Ebola Treatment Units		
	New admissions	Currently in treatment	Discharges (not including transferred)	New admissions	Currently in treatment	Discharges
Bomi	0	0	0	0	3	0
Bong	/	/	/	2	8	0
Gbarpolu	0	0	0	/	/	/
Grand Bassa	0	0	0	/	/	/
Grand Cape Mount	/	/	/	/	/	/
Grand Gedeh	0	0	0	/	/	/
Grand Kru	0	0	0	/	/	/
Lofa	/	/	/	0	0	0
Margibi	0	0	0	7	8	0
Maryland	0	0	0	/	/	/
Montserrado	/	/	/	18	77	16
Nimba	/	/	/	0	6	0
River Gee	0	0	0	/	/	/
River Cess	/	/	/	/	/	/
Sinoe	0	0	0	/	/	/
NATIONAL	0	0	0	27	102	16

 County without CCC/HC or ETUs

Data from daily email county reports



# Admissions, Currently in Treatment, and Discharges: Montserrado and Margibi

	Ebola Treatment Units in Montserrado County			
	New admissions	Currently in treatment	Discharges Cured	Discharged Not a Case
ELWA 2	6	16	0	3
ELWA 3	6	20	0	2
Island Clinic	2	14	8	2
MOD1	4	25	0	0
UCC	0	0	0	1
China ETU	0	2	0	0
Total	18	77	8	8

	Ebola Treatment Units in Margibi County			
	New admissions	Currently in treatment	Discharges Cured	Discharged not a case
Kakata	7	7	0	5
MMU	0	1	0	0
Firestone	0	0	0	0
Total	7	8	0	5

 ETU did not report

# Laboratory Samples Evaluated

Laboratory	Total	New Positive	Repeat Positive	Initial Negative	Repeat Test Negative	Indeterminate
National Reference lab at LIBR	8	1	0	7	0	0
Mobile lab in Bong	10	1	0	6	2	1
Mobile lab in Island	6	1	0	4	1	0
Mobile lab in ELWA	20	1	2	17	0	0
Sanniquelleh Lab	1	0	0	1	0	0
Tappita lab	0	0	0	0	0	0
Total	45	4	2	35	3	1

# Contact Investigation Summary

County	Newly reported contacts	Currently under follow-up	Contacts seen on day	Contacts who completed 21 days follow-up	Contacts lost to follow-up
Bomi	0	112	112	0	1
Bong	0	40	40	0	0
Gbarpolu	0	0	0	8	0
Grand Bassa	7	42	30	0	12
Grand Cape Mount	0	339	328	11	0
Grand Gedeh	0	0	0	0	0
Grand Kru*	0	78	78	0	0
Lofa	0	0	0	0	0
Margibi*	0	962	608	0	0
Maryland	5	15	15	0	0
Montserrado	162	3726	3718	133	0
Nimba	0	0	0	0	0
River Gee	0	0	0	33	0
River Cess	0	0	0	0	0
Sinoe*	21	57	46	0	0
<b>NATIONAL</b>	<b>195</b>	<b>5371</b>	<b>4975</b>	<b>185</b>	<b>13</b>

Data from daily email county reports

\*Some contacts were not seen due to hard to reach areas



County did not report

# County Highlights

## **Sinoe**

- Three of the 24 listed contacts from a household in Polay's Town became symptomatic

## **Maryland**

- Two reported suspected deaths (Fish Town and Pleebo City) were buried after samples were collected.