

Optimisation du site La Panthère

Site avant l'optimisation



Performance

Values are estimated and may vary. The [performance score is calculated](#) directly from these metrics. [See calculator.](#)

▲ 0-49 ■ 50-89 ● 90-100



METRICS

[Expand view](#)

● First Contentful Paint

1.6 s

● Speed Index

1.6 s

▲ Largest Contentful Paint

6.0 s

● Time to Interactive

2.3 s

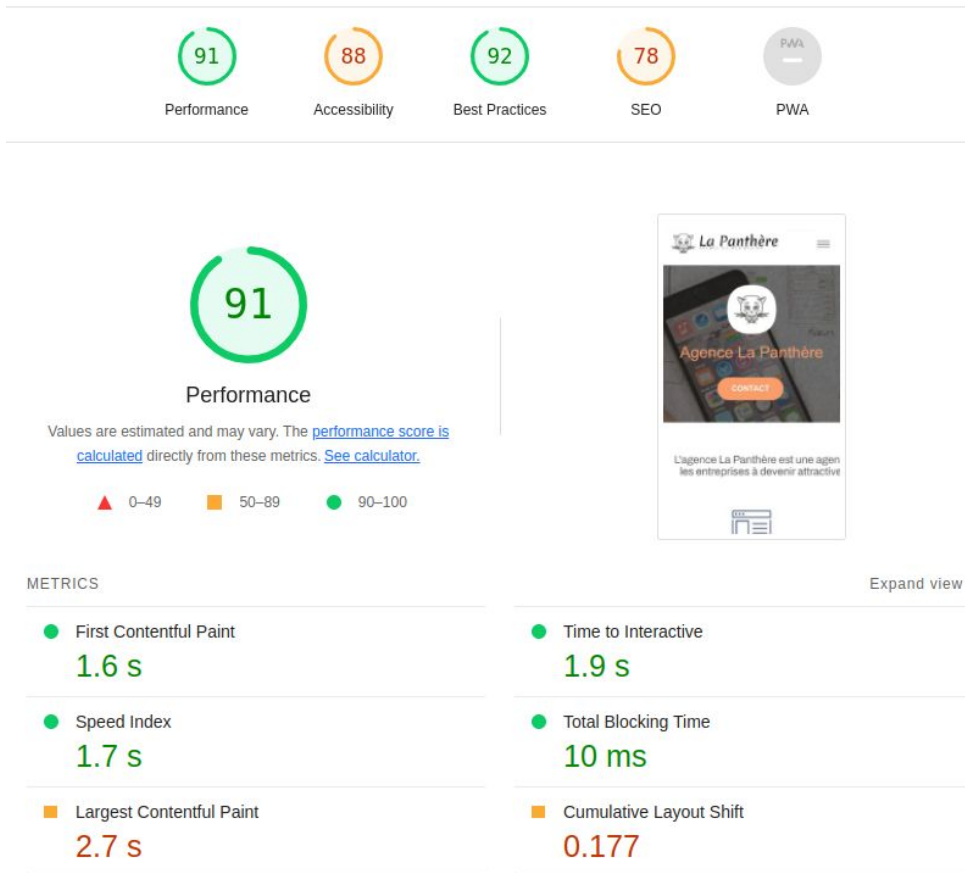
● Total Blocking Time

20 ms

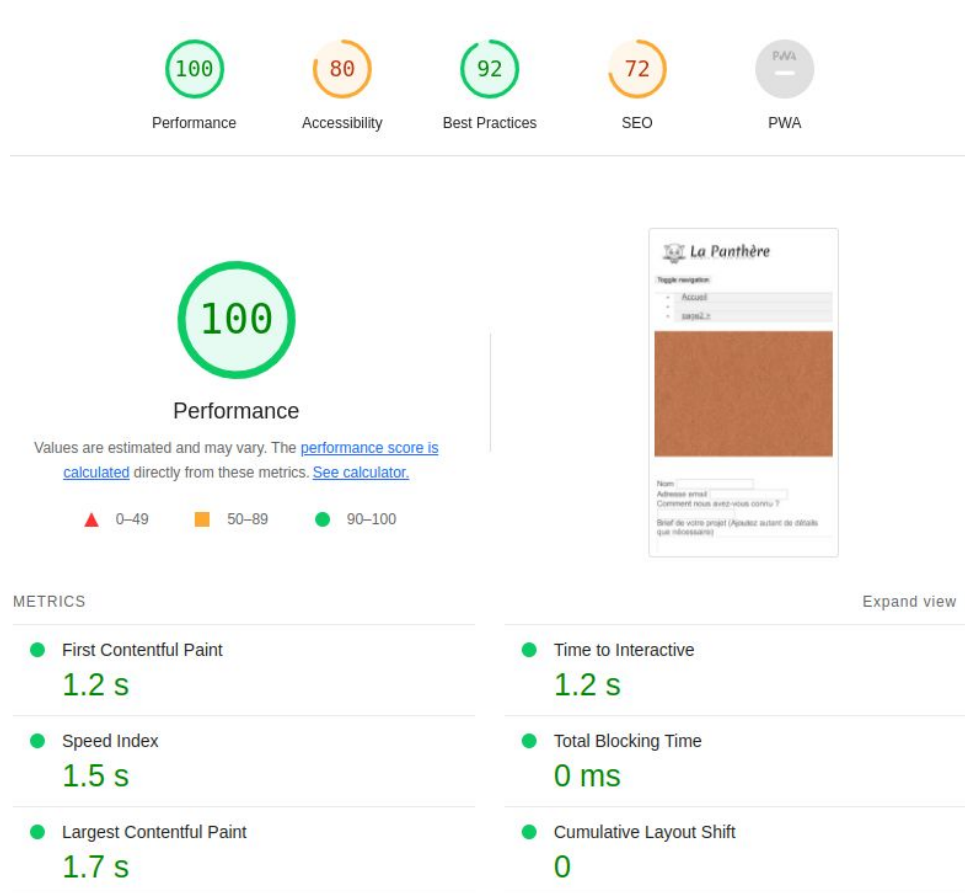
■ Cumulative Layout Shift

0.148

Ajout de la langue française dans le head



Suppression du success-msg



Correction d'erreurs css



Performance

Values are estimated and may vary. The [performance score is calculated](#) directly from these metrics. [See calculator.](#)

▲ 0-49 ■ 50-89 ● 90-100



Performance

Values are estimated and may vary. The [performance score is calculated](#) directly from these metrics. [See calculator.](#)

▲ 0-49 ■ 50-89 ● 90-100



Performance

Values are estimated and may vary. The [performance score is calculated](#) directly from these metrics. [See calculator.](#)

▲ 0-49 ■ 50-89 ● 90-100



METRICS

Expand view

● First Contentful Paint
1.6 s

● Speed Index
1.6 s

■ Largest Contentful Paint
2.7 s

● Time to Interactive
2.0 s

● Total Blocking Time
20 ms

■ Cumulative Layout Shift
0.173

View Treemap

Ajout d'un titre aux pages



Performance



Accessibility



Best Practices



SEO



PWA



Performance

Values are estimated and may vary. The [performance score is calculated](#) directly from these metrics. [See calculator.](#)

▲ 0–49 ■ 50–89 ● 90–100



METRICS

[Expand view](#)

● First Contentful Paint
1.6 s

● Speed Index
1.7 s

■ Largest Contentful Paint
3.0 s

● Time to Interactive
2.2 s

● Total Blocking Time
60 ms

■ Cumulative Layout Shift
0.143

[View Treemap](#)

Modifications des formats d'images



Performance

Values are estimated and may vary. The [performance score is calculated](#) directly from these metrics. [See calculator.](#)

▲ 0–49 ■ 50–89 ● 90–100



METRICS

[Expand view](#)

● First Contentful Paint
1.7 s

● Speed Index
1.7 s

▲ Largest Contentful Paint
6.0 s

● Time to Interactive
1.9 s

● Total Blocking Time
0 ms

■ Cumulative Layout Shift
0.173

[View Treemap](#)

Remplacement des images par des textes



Performance

Values are estimated and may vary. The [performance score is calculated](#) directly from these metrics. [See calculator.](#)

▲ 0-49 ■ 50-89 ● 90-100



METRICS

[Expand view](#)

- First Contentful Paint

1.6 s

- Speed Index

1.6 s

- Largest Contentful Paint

3.0 s

- Time to Interactive

2.2 s

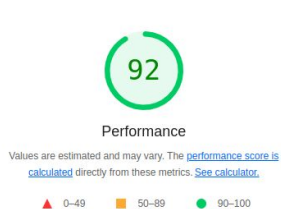
- Total Blocking Time

60 ms

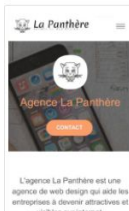
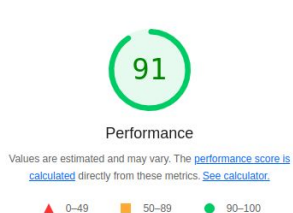
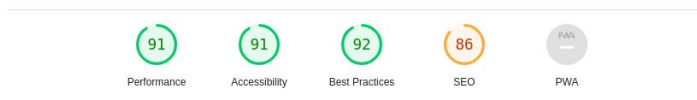
- Cumulative Layout Shift

0.13

Optimisation de la SEO et de l'accessibilité



page2.html renommée Contact.html



Ajout de meta-données



METRICS

[Expand view](#)

● First Contentful Paint
1.7 s

● Speed Index
1.8 s

■ Largest Contentful Paint
2.9 s

● Time to Interactive
1.9 s

● Total Blocking Time
10 ms

■ Cumulative Layout Shift
0.112

Suppression des liens inutiles