

MongoDB Import Files

簡易教學

東海大學資訊工程學系

指導教授：賴俊鳴

學生：郭益華



東海大學
TUNG HAI UNIVERSITY

說明

- 先至MongoDB官方網站

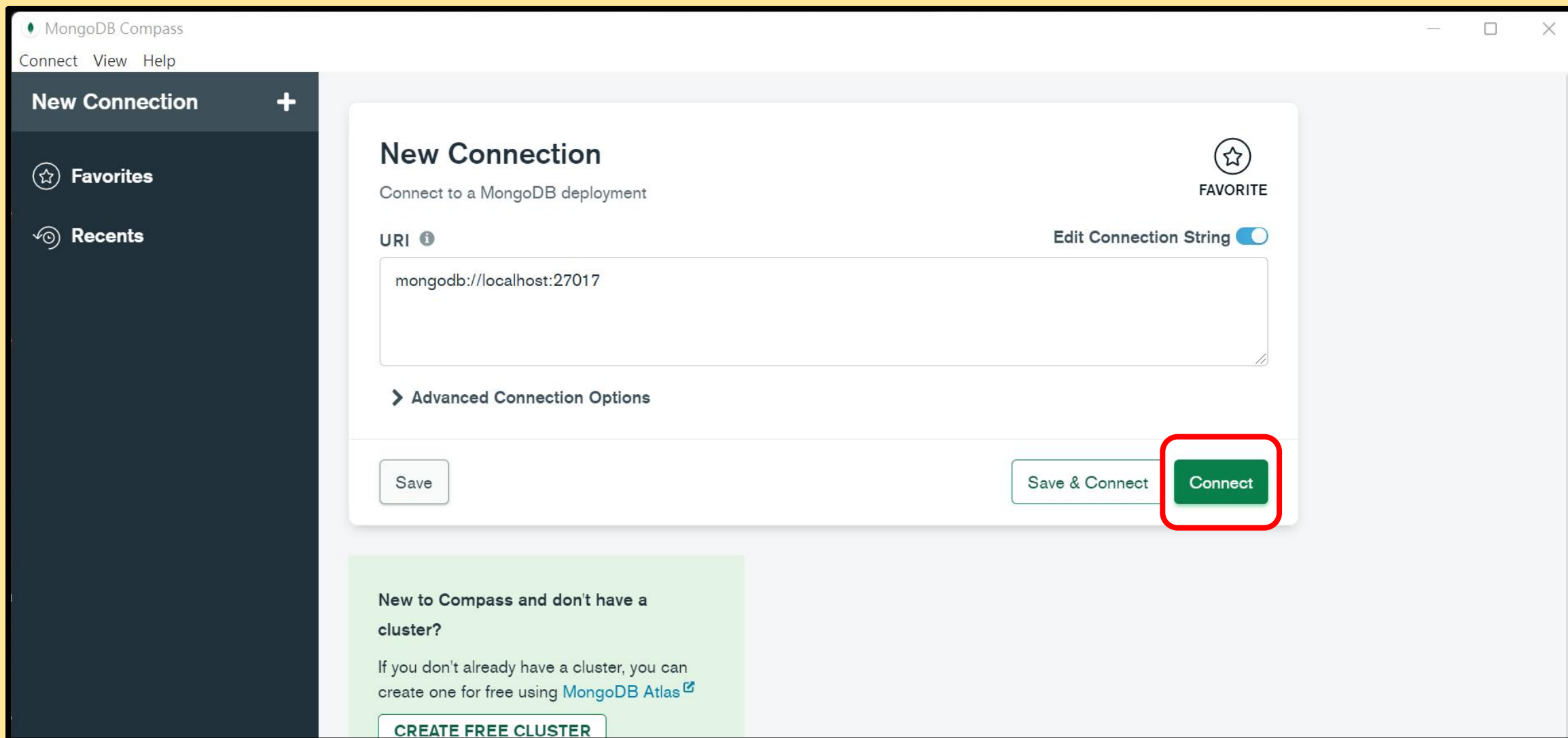
下載:

MongoDB Community

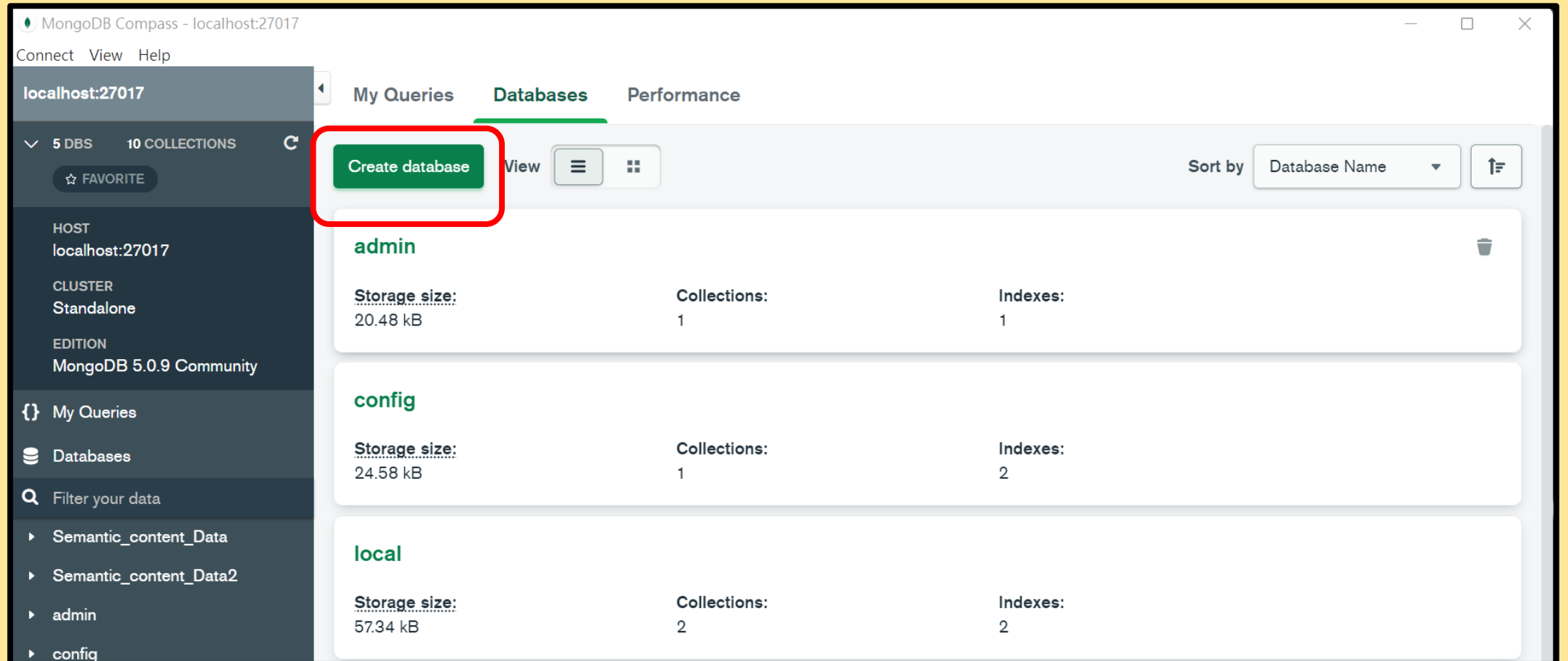
安裝:

- 安裝過程可順便勾選安裝MongoDB compass(MongoDB的GUI介面)

進入Compass介面，直接點選Connect連線



建立新的database



Collection也可一併建立

Create database View [Menu] [Grid] Sort by Database Name

admin Storage 20.48 kB

config Storage 24.58 kB

local Storage 57.34 kB

Semantic Storage 25.60 GB

5 10

Create Database

Database Name

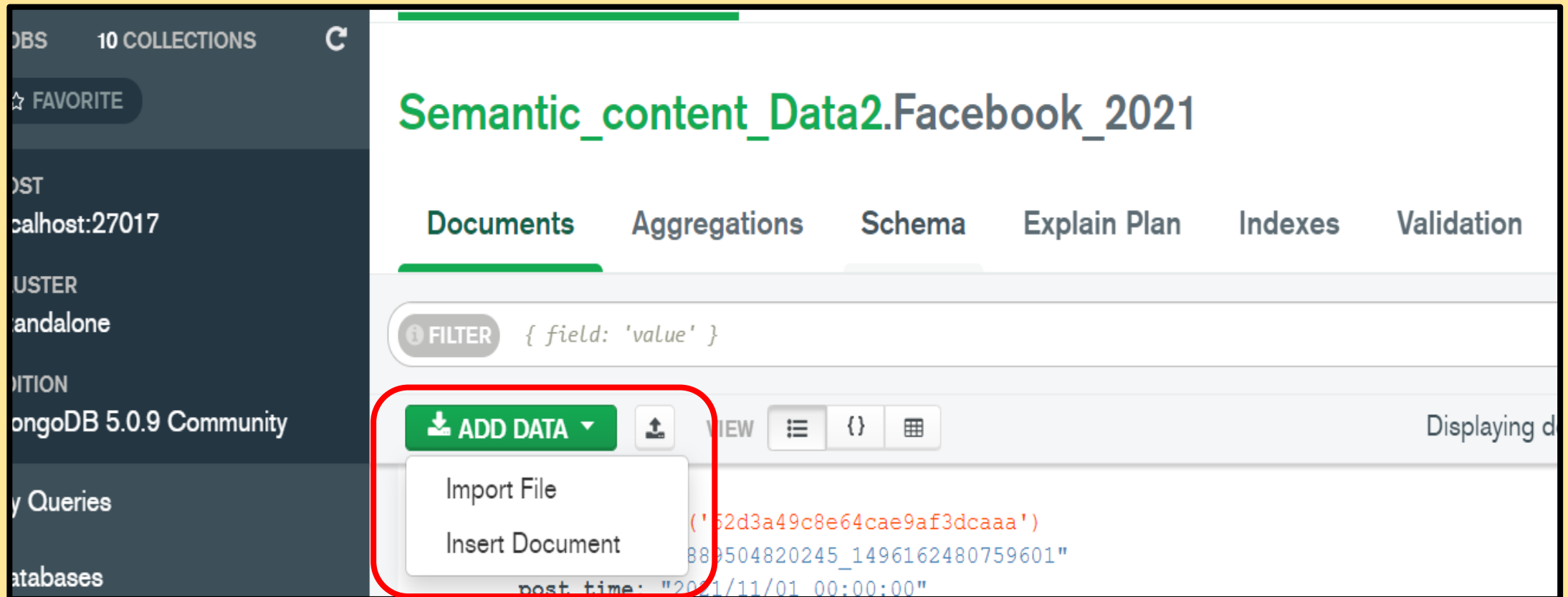
Collection Name

> Advanced Collection Options (e.g. Time-Series, Capped, Clustered collections)

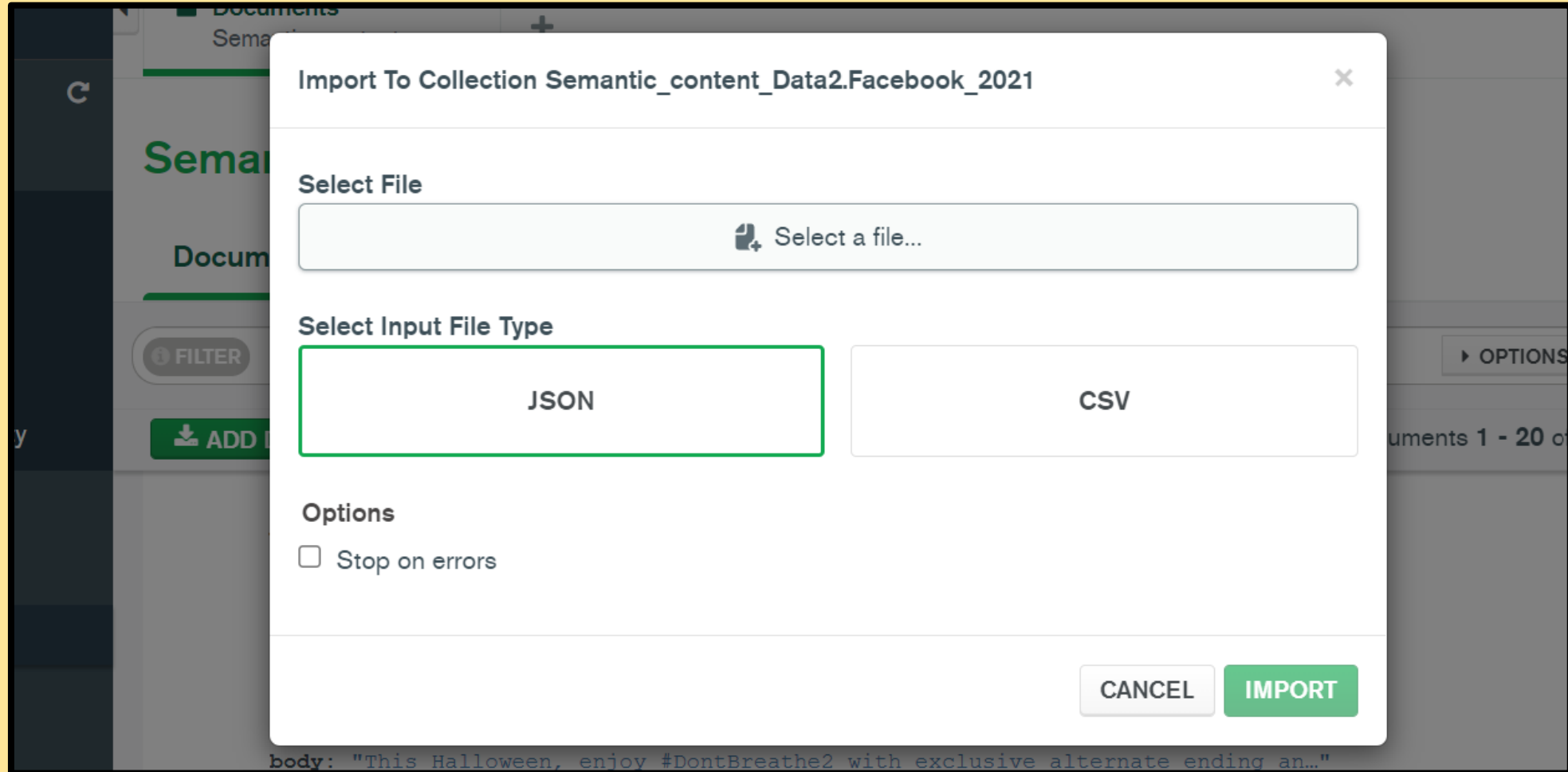
i Before MongoDB can save your new database, a collection name must also be specified at the time of creation. [More Information](#)

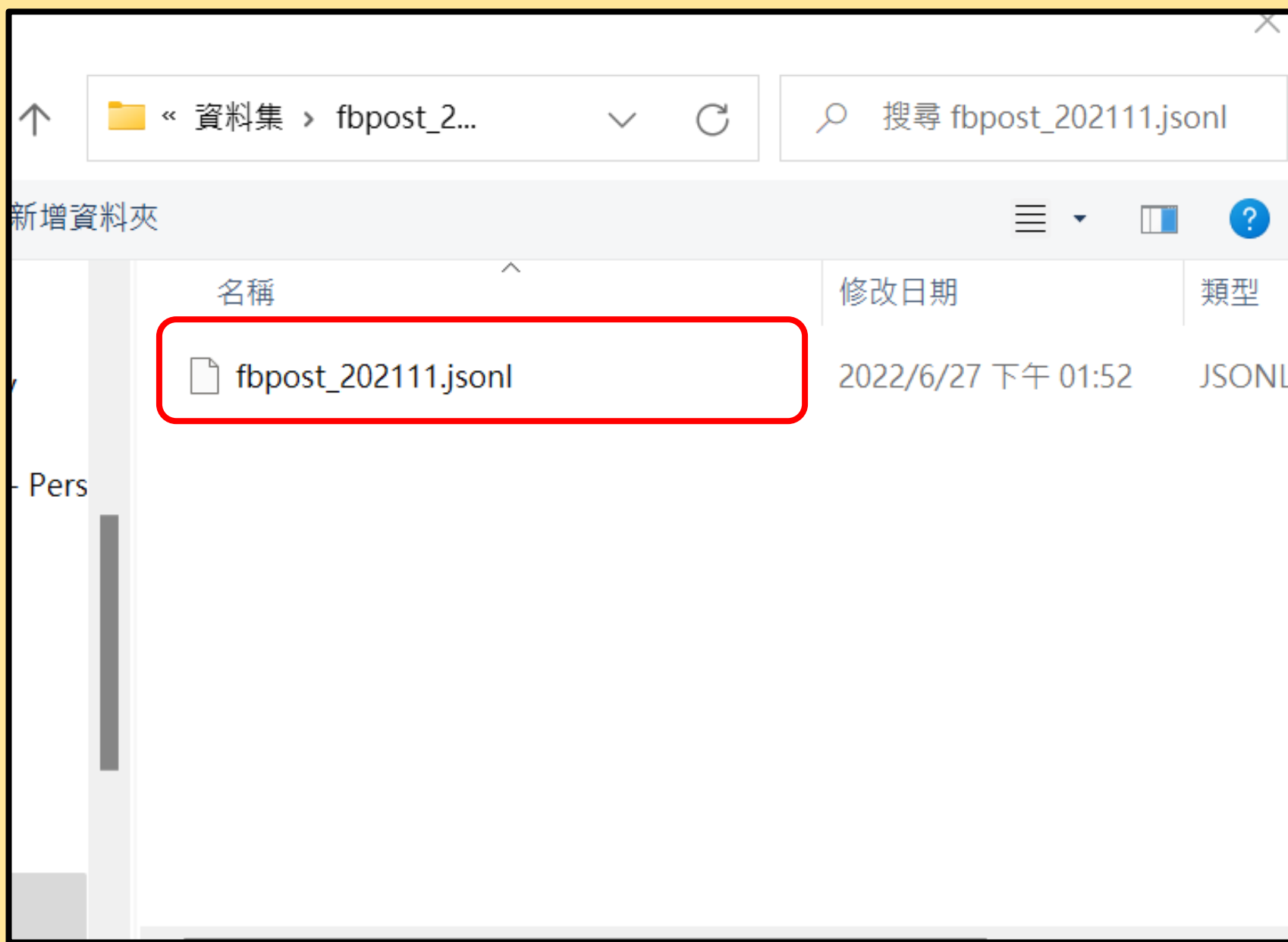
Cancel Create Database

- 1.點選進入自己所建立的DB中的Collection
- 2.點選ADD DATA中的 Import File



1. 依據資料型別選擇JSON or CSV
2. 點選Select a file 選擇欲匯入之檔案





點選IMPORT即可進行資料匯入

Import To Collection Semantic_content_Data2.Facebook_2021

Select File

fbpost_202111.jsonl

Select Input File Type

JSON

CSV

Options

☐ Stop on errors

CANCEL

IMPORT

資料成功匯入

Semantic_content_Data2.Facebook_2021

6.0m8

DOCUMENTSINDEXES

DocumentsAggregationsSchemaExplain PlanIndexesValidation

FILTER

{ field: 'value' }

OPTIONS

FIND

RESET

...

ADD DATA

VIEW

Displaying documents 1 - 20 of 6019332

<

>

REFRESH

```
_id: ObjectId('62d3a49c8e64cae9af3dcaaa')
post_id: "188889504820245_1496162480759601"
post_time: "2021/11/01 00:00:00"
from_id: "188889504820245"
from_name: "Don't Breathe"
post_status: "mobile_status_update"
url: "https://www.facebook.com/188889504820245_1496162480759601"
title: "DON'T BREATHE 2 - Now on 4K Ultra HD, Blu-ray, and Digital"
body: "This Halloween, enjoy #DontBreathe2 with exclusive alternate ending an..."
cC: "4"
cA: "0"
cD: "0"
cH: "0"
cL: "49"
cO: "10"
cT: "0"
cU: "1"
cW: "0"
cS: "12"
cP: "0"
comments: ""
image_links: "https://scontent.ftpe7-4.fna.fbcdn.net/v/t15.5256-10/246925505_4788883..."
```

End



東海大學
TUNGHAI UNIVERSITY